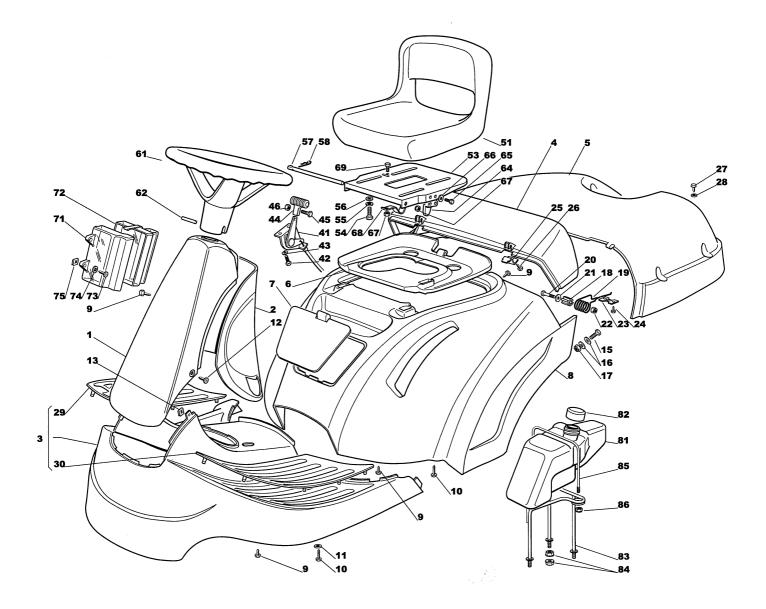
Genuine Spare Parts



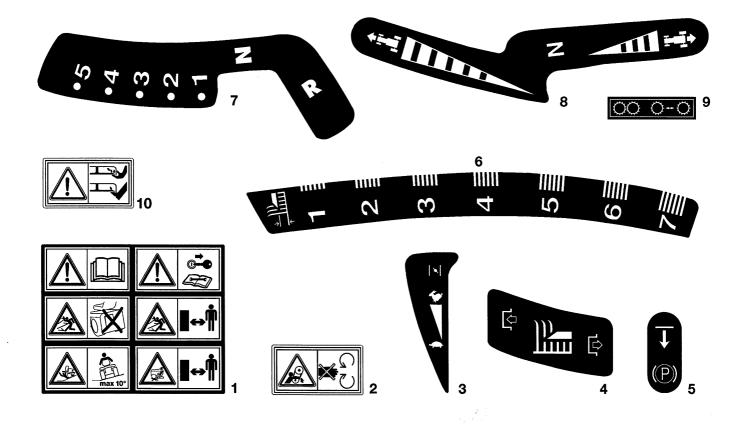








Utgå Issue 2003	Ð	Pi	ldnr cture No 27A	ESTATE MAS KAROSS		ATE MASTER Y WORK		Sida Page 26
Pos. Fig.	An	ntal/Qu	uantity	Art nr Part No	Benämning	Description	Sats Kit	Anmärkning Notes
	2511	2512						
1 2 3 4 5 6 7 8 8 9 10 11 2 13 5 16 7 18 9 20 12 22 3 4 5 20 3 4 2 3 4 5 5 5 5 5 5 5 5 5 5 5 5 5 5 5 5 5 5	2511 1 1 1 1 1 1 1 1 1 1 1 1 1 1 1 1 1 2	2512 1 1 1 1 1 1 1 1 1 1 1 1 1 1 1 2 2 2 2		$\begin{array}{c} 1136-0415-01\\ 1136-0382-01\\ 1136-0382-01\\ 1136-0383-01\\ 1136-0383-01\\ 1136-0381-01\\ 1136-0378-01\\ 1136-0572-01\\ 1136-1069-01\\ 9836-9618-12\\ 9836-9635-12\\ 9699-0060-02\\ 9941-0512-16\\ 1136-0011-01\\ 9997-0616-16\\ 9699-0060-02\\ 9747-0631-02\\ 1136-0375-01\\ 1136-0375-01\\ 1136-0375-01\\ 1136-0375-01\\ 1136-0375-01\\ 1136-0375-01\\ 1136-0393-01\\ 9997-0845-12\\ 1136-0404-01\\ 9836-9618-12\\ 1136-0405-01\\ 9836-9618-12\\ 1136-0405-01\\ 9836-9618-12\\ 1136-0393-01\\ 19836-9618-12\\ 1136-0393-01\\ 19836-9618-12\\ 1136-0305-02\\ 1136-0375-01\\ 1136-0375-01\\ 1136-0375-01\\ 1136-0375-01\\ 1136-0379-01\\ 1136-0380-01\\ 1136-0380-01\\ 1136-0356-01\\ 9997-0412-16\\ 9683-0010-02\\ 1136-0379-01\\ 1136-0320-16\\ 9693-0035-02\\ 1136-0315-01\\ 1136-0252-01\\ 9997-0820-16\\ 9683-0030-02\\ 9699-0056-02\\ 1136-0315-01\\ 1136-0360-01\\ 9595-0272-00\\ 1136-0360-01\\ 9595-0272-00\\ 1136-0820-11\\ 9699-0018-02\\ 9747-0531-02\\ 9847-8038-16\\ 9699-0018-02\\ 9699-0018-02\\ 9699-0018-02\\ 9699-0018-02\\ 9699-0018-02\\ 9699-0018-02\\ 9699-0018-02\\ 9699-0018-02\\ 9699-0018-02\\ 9699-0018-02\\ 9699-0018-02\\ 9699-0018-02\\ 9699-0018-02\\ 9699-0018-02\\ 9699-0018-02\\ 9699-00$	Planbricka • Fotstegsskydd- hö • Fotstegsskydd- vä Gasreglage. Skruv. Bricka Knopp. Skruv. Mutter. Sits. Sitsplatta • Skruv. • Låsbricka Axel. Axel. Axel. • Stift. Kam. Skruv. Bricka Mutter. Stift. Kam. Skruv. Bricka Mutter. Stift. Skruv. Bricka Mutter. Skruv. Mutter. Stift. Skruv. Mutter. Skruv. Mutter. Skruv. Mutter. Stift. Skruv. Mutter. Skruv. Mutter. Stift. Skruv. Mutter. Skruv. Mutter. Skruv. Mutter. Skruv. Skruv. Skruv. Skruv. Skruv. Stift. Skruv. Skruv. Skruv. Skruv. Stift. Skruv. Skruv. Skruv. Skruv. Skruv. Skruv. Stift. Skruv. Skruv. Skruv. Skruv. Skruv. Skruv. Skruv. Skruv. Skruv. Stift. Skruv	Footboard cover- RH Footboard cover- LH Throttle control Screw Washer Handle Screw Nut Seat Seat plate Screw Lock washer Flat washer Pin Steering wheel Pin Cam Screw Washer Nut Spring Screw Guard- upper Guard- lower Flat washer Lock plate Fuel tank Tank cap		Inkl. pos 29, 30
84 85 86 (99	6 1 2 1	6 1 2 1		9739-0831-22 1136-0368-01 9747-0631-02	Mutter Tankbygel Låsmutter Tillbehörspåse	Tank support Nut Tank clamp Lock nut	 	
		•		1100 1200 01		Key outfit	••	Inkl. pos 54 - 56, 62



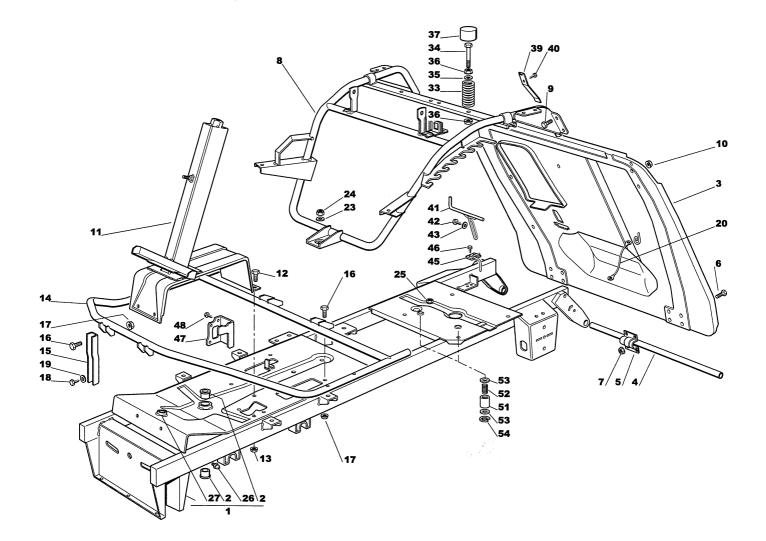


Reservdelskatalog	
Parts Catalogue	





Paris Catalogue		RID	E-ON MOWERS
Utgåva Bildnr Issue Picture No	ESTATE MASTER ESTA DEKALER LAB	ATE MASTER ELS	Sida Page
2003-11 1209A			28
Pos. Antal/Quantity Fig.	Art nr Benämning Part No	Description Sats Kit	Anmärkning Notes
$ \begin{array}{c ccccccccccccccccccccccccccccccccccc$	1136-0035-01 Dekal 1136-0037-01 Dekal 1136-0032-01 Dekal 1136-0038-01 Dekal 1136-0034-01 Dekal 1136-0033-01 Dekal 1136-0030-01 Dekal 1136-0031-01 Dekal 1136-0032-01 Dekal 1136-0030-01 Dekal 1136-0031-01 Dekal 1136-0021-01 Dekal	Label Label Label Label Label Label Label Label	NOIES



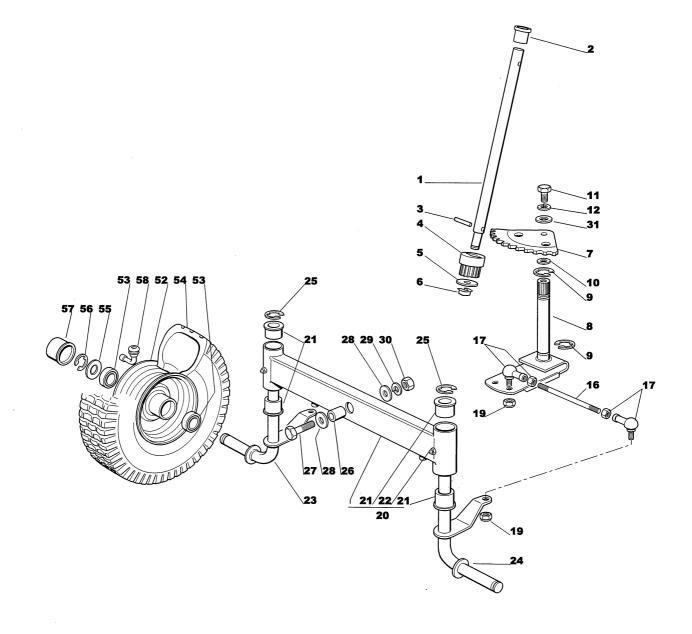


Reservdelskatalog	
Parts Catalogue	





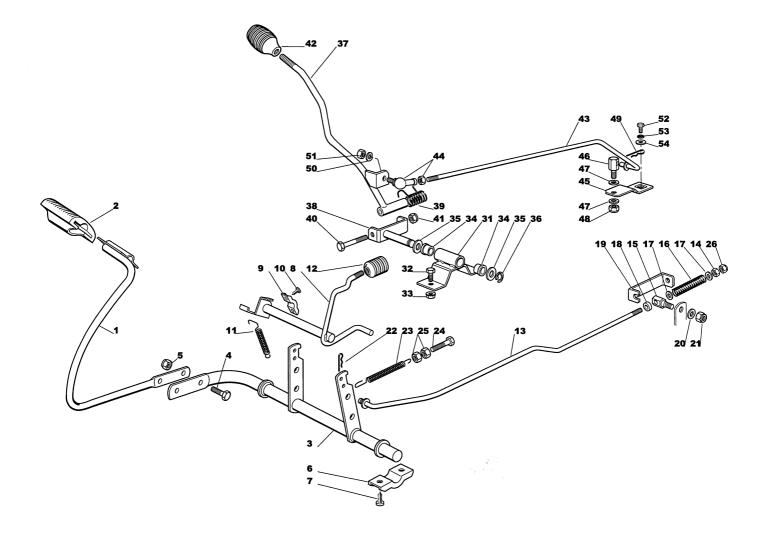
	Utgå Issue 2003	Ð	Pi	ldnr cture N 26B	٩o	ESTATE MAST CHASSI		ATE MASTER SSIS		Sida Page 30
	Pos. Fig.			uantity		Art nr Part No	Benämning	Description	Sats Kit	Anmärkning Notes
x x x x x x x x x				uantity		Part No 1136-1299-01 1136-0121-01 1136-0582-01 1136-0251-01 9997-0616-16 9739-0631-22 1136-1288-01 9997-0816-16 9739-0831-22 1136-0592-01 9997-0816-16 9739-0831-22 1136-0595-01 1136-0423-01 9997-0816-16 9739-0831-22 9847-8216-16 9699-0035-02 1136-0566-01 9699-0035-02 1136-1226-01 1136-1226-01 1136-1226-01 1136-1226-01 1136-0381-01 9501-0500-00 1136-1226-01 1136-0381-01 9648-8013-16 1136-0385-01 9848-8013-16 1136-0385-01 9847-8216-16 9699-0060-02 1136-0385-01 9848-8013-16 1136-0385-01 9847-8216-16 9699-0060-02 1136-0385-01 9848-8013-16 1136-0385-01 9847-8216-16 9699-0060-02 1136-0385-01 9847-8216-16 9699-0060-02 1136-0385-01 1136-0385-01 1136-0385-01 1136-0385-01 1136-0385-01 1136-1254-	Ram Bussning Plåt- bak Pivotstång Bygel Skruv Mutter Ram- övre Skruv Mutter Stöd Skruv Mutter Planbricka	Description Frame • Bushing Plate- rear. Pivot. Clamp. Screw. Nut Frame- top. Screw. Nut Support. Screw. Nut Footboard holder. Support. Screw. Nut Screw. Nut Screw. Nut Screw. Flat washer. Cord Flat washer. Lock nut. Nut. • Grease joint. • Bushing Spring Screw. Flat washer. Nut · Grease joint. • Bushing Spring Screw. Flat washer. Nut Cap	Kit	







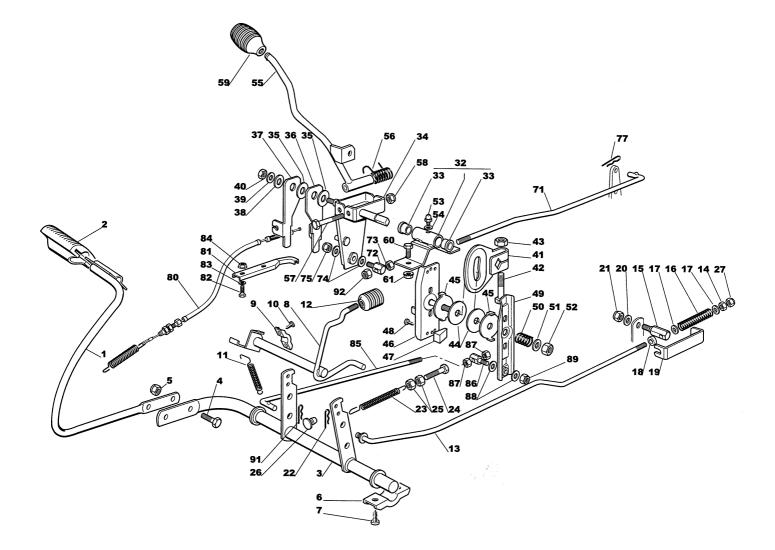
Utgå		Bi	ldnr		ESTATE MAS	TER EST	ATE MASTER		
Issu			cture	No	STYRNING		ERING		Sida Page
2003			228			512			_
2000	5-11		20						32
	Δn		uantit						
Pos.				у Г	Art nr	Benämning	Description	Sats	Anmärkning
Fig.					Part No			Kit	Notes
	2511								
	2512								
1	1				1136-0403-01	Rattstång	Steering column		
23	1				9595-0262-00	Bussning Spännstift	Bushing Locating pin		
4	i				1136-0408-01	Styrdrev	Steering pinion	••••	
5	1				9699-0037-02	Bricka	Washer		
6	1				1136-0008-01	Låsplatta Styrsektor			
8	i				1136-0557-01	Stvraxel	Steering shaft		
9	2				9652-0015-04	Låsring	Retaining ring		
10 11	0-2				9695-0014-00	Bricka	Washer		
12					9683-0030-02	Skruv Låsbricka	Screw Lock washer		
16	2				1136-0424-01	Styrstag	Tie rod		
17	4				1136-0092-01	Kulled	Ball joint		
19 20	4				9/4/-1031-02	Låsmutter Framaxel kpl	Lock nut Front wheel axle assy		Inkl. noo. 01. 00
21	4				1136-0121-01	Bussning	Bushing		Inkl. pos 21, 22
22	2				9501-0500-00	Smörinippel	• Grease joint		
23 24	1				1136-0575-01	Hjulspindel-hö	Stub axle- RH		
24	2				9652-0015-04	Hjulspindel- vä Låsring	Stub axle- LH Retaining ring		
26	1				1136-0165-01	Distans	Spacer		
27 28	1				9997-1260-02	Skruv	Screw		
20	2				9683-0055-02	Bricka Låsbricka	Washer Lock washer		
30	1				9799-1231-02	Mutter	Nut		
31	1				9699-0090-02	Planbricka	Flat washer		
52 53	2 4				1136-0567-01	Fälg	Rim		
54	2				1136-0409-01	Lager Däck (Turf Saver)	Bearing Tire (Turf Saver)		
54	2				1136-0411-01	Däck (Deli)	Tire (Deli)		
55	2				1136-0305-01	Bricka	Washer		
56 57	2 2				9652-0015-04	Låsring Navkapsel	Retaining ring		
58	2				1136-0359-01	Ventil	Hub cap Valve		
						,	2 ¹¹		
							an an a' sa an		
		I							







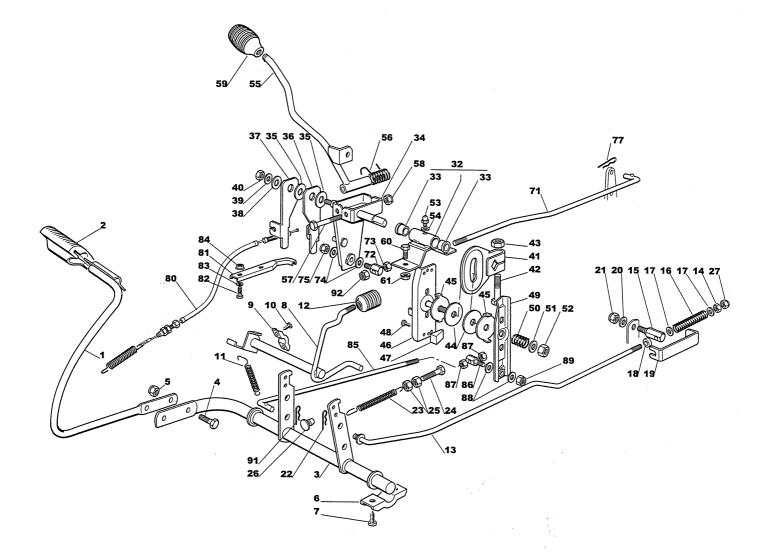
Parts Catalogue							RID	E-ON MOWERS		
Utgå Issue 2003	Ð	Bildnr Picture No 1 1229A			ESTATE MAS BROMSREGL VÄXELREGLA	AGE	BRA	ATE MASTER KE CONTROL R SHIFTER CONTROL		Sida Page 34
Pos. Fig.	Ar 2511	ntal/Q	uantit	y	Art nr Part No	Benämning		Description	Sats Kit	Anmärkning Notes
1 2 3 4 5 6 7 8 9 10 11 22 3 4 5 6 7 8 9 10 11 12 13 14 5 6 17 8 9 10 11 22 23 24 5 6 31 22 33 34 5 36 37 38 9 40 14 24 3 44 5 46 47 48 9 5 5 15 2 5 3 5 4 5 5 5 5 5 5 5 5 5 5 5 5 5 5 5 5	111222412411111112111111211112211111111				1136-0152-01 1136-0562-01 9997-0825-16 9747-0831-02 1136-0406-01 9847-8119-16 1136-0561-01 1136-0256-01 9847-8016-16 1136-0392-01 1136-0392-01 1136-0392-01 1136-0402-01 1136-0502-01 1136-0502-01 9977-0831-02 9977-0831-02 99747-0831-02 1136-0503-01 1136-0309-01 1136-0309-01 1136-0309-01 1136-0309-01 1136-0309-01 1136-0309-01 9747-0831-02 1136-0309-01 1136-0309-01 1136-0309-01 9747-0831-02 1136-0309-01 1136-0309-01 9747-0831-02 1136-0309-01 1136-0309-01 9747-0831-02 1136-0309-01 9747-0831-02 1136-0309-01 9747-0831-02 1136-0309-01 1136-0309-01 9747-0831-02 1136-0309-01 1136-0309-01 9747-0831-02 987-5016-16 9678-0008-02	Bromspedal		Brake pedal Pedal cover Pedal shaft Screw Clamp Screw Parking brake shaft Plate Screw Spring Knob Brake rod Nut Pivot bolt Spring Flat washer Spacer Clamp Flat washer Spacer Clamp Flat washer Spacer Clamp Flat washer Spacer Clamp Spring Screw Nut Bushing Washer Circlip Gearshift lever Clamp Screw Nut Bushing Washer Circlip Gearshift lever Clamp Spring Screw Lock nut Knob Shifter rod Ball joint Gearshift arm Pivot bolt Washer Lock nut Hair pin Lock nut Hair pin Lock washer Washer Lock washer Washer Lock washer Nut Screw Lock washer Washer		





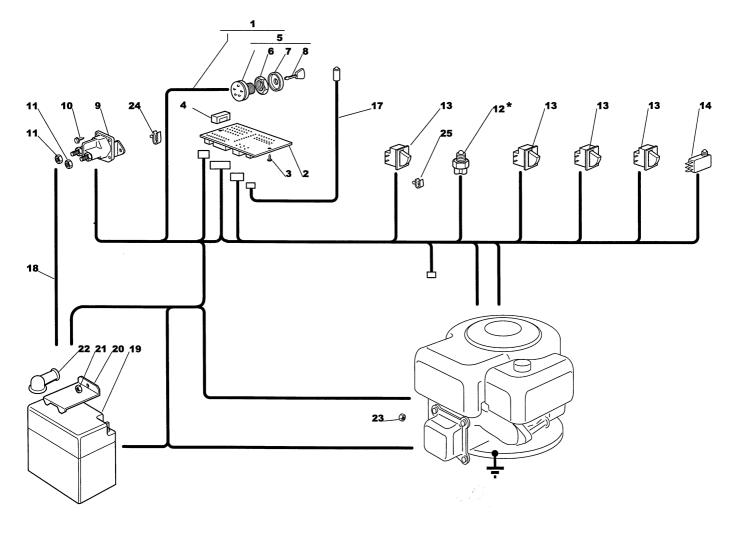


·		ogue							πιυ	E-ON MOWERS
Utg Issu 200		Pi	ldnr cture 145A	No	ESTATE MAS BROMSREGL DRIVREGLAG	AGE	BRA	ATE MASTER HST KE CONTROL /E CONTROL		Sida Page 36
			uantit							
Pos Fig.				y	Art nr Part No	Benämning		Description	Sats Kit	Anmärkning Notes
	2512									
$\begin{array}{c}1\\2\\3\\4\\5\\6\\7\\8\\9\\10\\11\\22\\3\\4\\5\\6\\7\\8\\9\\10\\11\\22\\23\\4\\5\\22\\22\\22\\22\\22\\22\\22\\22\\22\\22\\22\\22\\2$	1 1 1 2 2 2 4 1 2 4 1 1 1 1 1 1 1 1 1 1				1136-0151-01 1136-0562-01 9997-0825-16 9747-0831-02 1136-0406-01 9847-8119-16 1136-0256-01 9847-8016-16 1136-0394-01 1136-0392-01 1136-0392-01 1136-0392-01 1136-0392-01 1136-0392-01 1136-0392-01 1136-0392-01 1136-0392-01 1136-0392-01 1136-0392-01 1136-0392-01 1136-0392-01 1136-0329-01 136-0384-01 9699-0085-02 9747-0631-02 1136-0094-01 9799-0831-02 1136-0094-01 9799-0831-02 1136-0094-01 9747-0831-02 1136-1009-01 1136-0094-01 9747-0831-02 1136-0094-01 9136-0094-01 9136-0094-01 9136-0094-01 1136-0080-01 1136-0080-01 1136-0080-01 1136-0080-01 <td>Bromspedal Pedalskydd Pedalskydd Pedalaxel Skruv Mutter. Bygel Skruv P- bromsaxel Bygel Skruv Fjäder. Knopp Stång Mutter. Ledbult Fjäder. Planbricka Distans Bygel Planbricka Låsmutter Låsnål Fjäder. Skruv Mutter. Gummiplugg Mutter. Fäste m.lager · Bussning. Arm Bricka Bygel B</td> <td></td> <td>Brake pedal Pedal cover Pedal shaft Screw Screw Parking brake shaft Parking brake shaft Parking brake shaft Parking brake shaft Parking brake shaft</td> <td></td> <td>Inkl. pos 33</td>	Bromspedal Pedalskydd Pedalskydd Pedalaxel Skruv Mutter. Bygel Skruv P- bromsaxel Bygel Skruv Fjäder. Knopp Stång Mutter. Ledbult Fjäder. Planbricka Distans Bygel Planbricka Låsmutter Låsnål Fjäder. Skruv Mutter. Gummiplugg Mutter. Fäste m.lager · Bussning. Arm Bricka Bygel B		Brake pedal Pedal cover Pedal shaft Screw Screw Parking brake shaft Parking brake shaft Parking brake shaft Parking brake shaft Parking brake shaft		Inkl. pos 33





Reser Parts	vdels Catale	katalo ogue	g	/TIG	P			RID	ÅKMODELLER E-ON MOWERS
Utgá Issu 2003	е	Bild Pic 144	ture No	ESTATE MAS BROMSREGL DRIVREGLAG	AGE	BRA	ATE MASTER HST KE CONTROL /E CONTROL		Sida Page 38
Pos. Fig.	Ar 2512	ntal/Qu	antity	Art nr Part No	Benämning		Description	Sats Kit	Anmärkning Notes
80 81 82 83 84 85 86 87 88 89 91 92	2512 1 1 2 2 1 1 2 2 1 1 1 1 1 1 1 1 1 1 1 1 1			1136-1002-01 9997-0620-16 9699-0035-02 9739-0631-22 1136-0929-01 1136-0235-01 9799-0831-02 1136-0309-01 9712-0831-02 1136-0095-01	Wire Bygel Skruv Planbricka Mutter Stång Ledbult Mutter Bricka Låsmutter Låsnål Mutter		Pivot bolt Nut Washer		

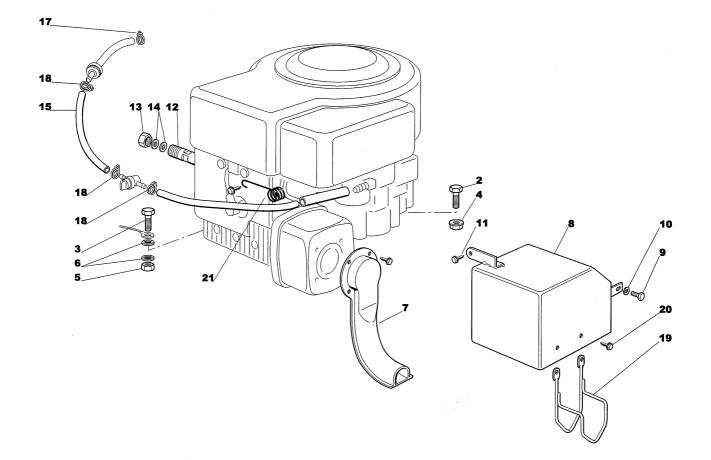






	®

										L-ON MOWERS
	Utgå Issu	е	Pi			ESTATE MAS ELUTRUSTNI		ESTATE MASTER EL. EQUIPMENT		Sida Page
	2003	3-11	12	236A						40
	Pos.	Ant	tal/Q	uantit	y	Art nr	Benämning	Description	Sats	Anmärkning
	Fig.					Part No	Ū		Kit	Notes
		2511 2512								
Х	1 2 3 4 5 6 7 8	1 1 2 1 1 1 1				1136-0314-01 9847-7813-16 1136-0428-01 1136-0056-01 1136-0049-01 1134-4097-01	Kabelhärva Elektronikkort Skruv • Säkring • Tändningslås • Mutter • Täckkåpa • Tändningsnyckel	Electronic card Screw		Inkl. pos 5 6.3 A Inkl. pos 6 - 8
	9 10 11 12 13 14	1 2 1 4 1				1136-0064-01 9848-8013-16 9794-5131-02 786201 1136-0073-01	Startrelä Skruv Mutter Brytare Mikrobrytare	Solenoid Screw Nut Neutral start switch Micro switch	······	Växellåda/gearbox
	17 18 19 20 21 22 23 24	1 1 1 1 1 1 3				1136-0135-01 1136-0376-01 1134-4804-01 1136-0422-01 9747-0831-02 1136-0059-01 9795-3531-02	Mikrobrytare Kabel Kabel Batteri Batterihållare Mutter Polskydd Mutter Kabelhållare	Cable Cable Battery Battery holder Lock nut Protection	······	Full upps./grass bag
x	25 99	1				1136-0426-01	Kabelhållare Tillbehörspåse	Cable holder		Inkl. pos 4, 8
l										





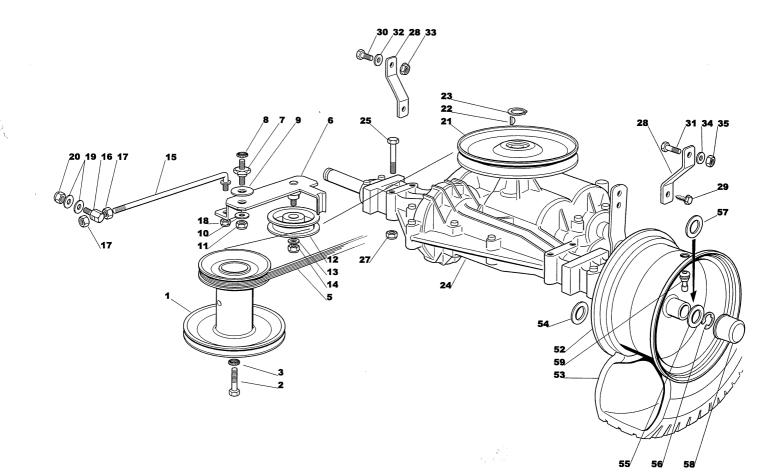
Second Sec







Utgå Issu	е	Bildnr Picture No 1230		No	ESTATE MAS ⁻ MOTOR		ATE MASTER BINE	Sida Page	
2003	5-11	12	30						42
Pos. Fig.	An 2511 2512	ital/Q	uantit	y	Art nr Part No	Benämning	Description	Sats Kit	Anmärkning Notes
2 3 4 5 6 7 8 9 10 11 12 13 14 15 17 18 19 20 21	2512 3 1 3 1 2 1 1 1 1 2 1 1 1 2 1 1 2 1 1 2 1 1 2 1 1 1 2 1 1 1 2 1 1 1 2 1 1 1 2 1 1 1 2 1 1 1 2 1 1 1 2 1 1 1 2 1 1 1 2 1 1 1 1 2 1 1 1 1 2 1 1 1 1 1 2 1 1 1 1 2 1 1 1 1 1 1 1 2 1 1 1 1 2 1 1 1 1 1 1 1 2 1 1 1 1 2 1 1 1 1 2 1 1 1 1 2 1 1 1 1 2 1 1 1 1 2 1 1 1 1 2 1 1 1 1 1 2 1 1 1 2 1 1 1 2 1 1 1 1 2 1 1 1 2 1 1 1 2 1 1 1 2 1 1 1 2 1 1 1 1 1 2 1 1 1 1 1 1 1 1 1 1 1 1 1				9997-0835-12 9739-0831-22 9799-0831-02 9677-0009-02 1136-0586-01 1136-0518-01 9988-3513-16 9677-0009-02 9847-8113-16 1136-0413-01 1136-0046-01 1136-0054-01 1136-0045-01 1136-0045-01 1136-0414-01 9848-8013-16	Skruv Skruv	Nut Lock washer Exhaust tube Muffler protection Screw Lock washer Screw Oil drain pine		



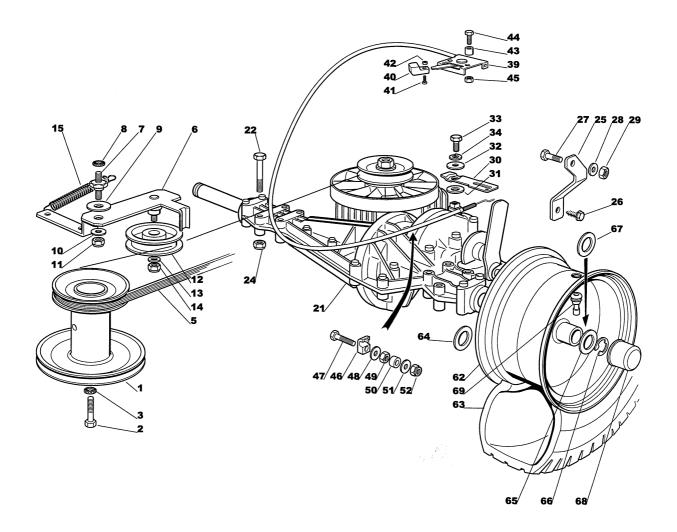








Utgåva Issue 2003- 11	Bildnr Picture No 1231	o ESTATE MAST		ATE MASTER NSMISSION		Sida Page 44
Pos. An Fig. 2511	ital/Quantity	Art nr Part No	Benämning		Sats Kit	Anmärkning Notes
$\begin{array}{cccccccccccccccccccccccccccccccccccc$		9987-5351-12 9683-0045-02 1136-0430-01 1136-0578-01 1136-0088-01 1136-0088-01 1136-0088-01 9712-0831-02 1136-0289-01 9699-0056-02 9747-0831-02 1136-0235-01 9799-0831-02 9747-0831-02 1136-0309-01 9747-0831-02 1136-0520-01 9600-0050-00 9650-0016-04 1136-0051-01 9997-0820-16 9997-0820-16 9997-0825-16 9699-0056-02 9739-0831-22 9739-0831-22 9739-0831-22 9699-0056-02 9739-0831-22 9699-0056-02 9739-0831-22 9699-0056-02 9739-0831-22 9699-0056-02 9739-0831-22 9699-0056-02 9739-0831-22 9699-0090-02 9747-0831-02 1136-0568-01	Motorremskiva Skruv	Lock nut Rim Tire (Turf Saver) Tire (Deli) Washer Washer Retaining ring Washer Hub cap		Peerless MST 205- 541

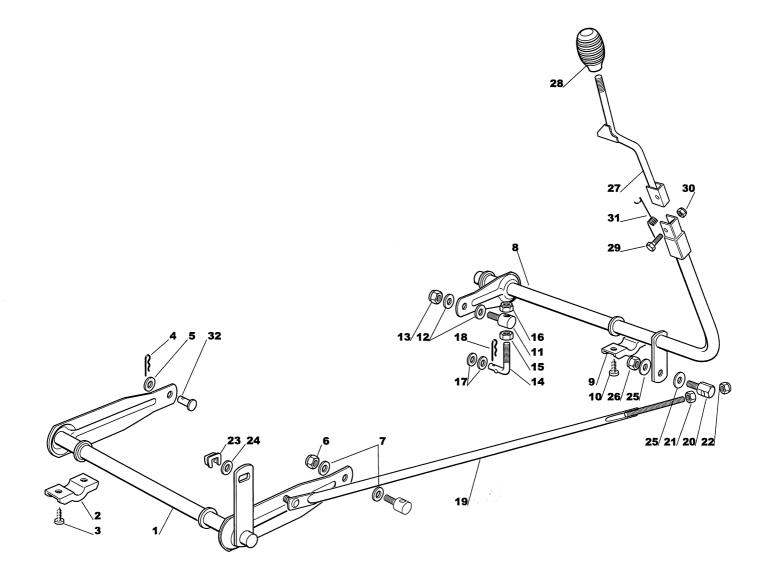








Ugbar Issue Bilder Poture No ESTATE MASTER HST TRANSMISSION ESTATE MASTER HST TRANSMISSION State Page State Page 2003 11 1446A Antal/Countity Art nr Par No Benämning Description State State Annal/Countity 2512 Antal/Countity Art nr Par No Benämning Description State State Annal/Countity 1 1136-0419-01 Mooreamskina Espine bit pulley Notes 2 1 1138-102-01 Drive bit State Annal/Countity 3 1 9683-005-02 Brinka Lock washer State bot State bot 3 1 9712-083-02 Lipsinnull Bannell Lock washer State bot 10 1 1136-029-01 Drive bate Lock nut Lock nut 13 1 972-083-02 Lipsinnull Bannella Lock nut Lock nut 14 136-029-01 Driva Lock nut Lock nut Lock nut 15 1 1136-029-01 Driva	-	Paris Catalogue			RIDE-ON MOWE						
Pros Antal/Quantity Art nr Part No Benämning Description Sats Kit Anmärkning Notes 1 1 1 1136-0413-01 Motoremskiva Engine belt pulley		-		1		No					
Pros. Part No Behaming Description Sats Anmärkning 2512 1 136-0416-01 Motorremskiva Engine beit pulley Notes 1 1 1 997-535-12 Skruv Screw Screw Notes 3 1 9987-535-12 Skruv Screw Stud bot Stud bot Stud bot Screw <		2003	3-11	14	46A						46
1 1 1 138-0418-01 Motorremskiva Engine belt pulleyScrew			Ant	tal/Qu	uantity	/		Benämning			
2 1 9987-5351-12 Struv Screw			2512								
	x x x	$\begin{smallmatrix} 2&3&5&6&7&8&9\\ 1&1&1&1&1&1&1\\ 1&2&2&4&2&2&2&2&2&2&2&3&3&3&3&3&4&4&4&4&4$	$\begin{array}{c}1\\1\\1\\1\\1\\1\\1\\1\\1\\1\\1\\1\\1\\1\\1\\1\\1\\1\\1\\$				9987-5351-12 9683-0045-02 1136-1020-01 1136-1079-01 1136-0400-01 9677-0009-02 1136-0388-01 1136-039-01 9712-0831-02 1136-0289-01 9699-0056-02 9747-0831-02 1136-0860-01 1136-1222-01 9997-0860-16 9739-0831-22 1136-1003-01 1136-0017-01 9997-0825-16 9699-0090-02 9747-0831-02 1136-1260-01 9699-0037-02 9699-0037-02 9699-0037-02 9699-0037-02 9699-0037-02 9699-0037-02 9699-0037-02 9699-0037-02 9699-0037-02 9699-0037-02 9699-0037-02 9699-0037-02 1136-1260-01 9683-0025-02 1136-1294-01 1136-0858-01 9865-0412-16 9747-0631-02 1136-0812-01 9699-0018-02 9747-0531-02 1136-0410-01	Skruv	Screw		Peerless LTH 2000



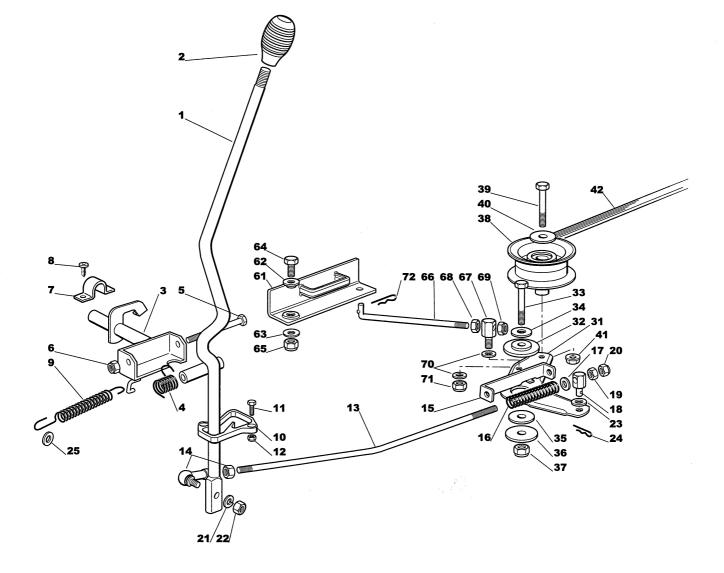


.





										E-ON MOWERS
	Utgå Issue			dnr cture I	No	ESTATE MAST AGGREGATSL		ATE MASTER Ver Deck Lift		Sida Page
	2003	3-11 1232A								48
	Pos. Fig.	Ant	tal/Qu	antity		Art nr Part No	Benämning	Description	Sats Kit	Anmärkning Notes
		2511 2512							T CIT	
x	$\begin{array}{c}1\\2\\3\\4\\5\\6\\7\\8\\9\\10\\11\\12\\13\\14\\15\\16\\17\\8\\9\\20\\21\\22\\3\\24\\25\\26\\27\\28\\9\\30\\31\\32\end{array}$	$\begin{array}{c} 1\\ 1\\ 2\\ 4\\ 1\\ 1\\ 2\\ 4\\ 1\\ 2\\ 1\\ 1\\ 1\\ 1\\ 1\\ 1\\ 1\\ 1\\ 1\\ 1\\ 1\\ 1\\ 1\\$				$\begin{array}{c} 1136-0406-01\\ 9847-8119-16\\ 1136-0308-01\\ 9747-1031-02\\ 1136-0308-01\\ 1136-0559-01\\ 1136-0559-01\\ 1136-0559-01\\ 1136-0226-01\\ 1136-0308-01\\ 9747-1031-02\\ 1136-0308-01\\ 9747-1031-02\\ 1136-0308-01\\ 1136-0308-01\\ 1136-0308-01\\ 1136-0308-01\\ 1136-0309-01\\ 1136-0309-01\\ 1136-0309-01\\ 1136-0309-01\\ 1136-0579-01\\ 1136-0579-01\\ 1136-0579-01\\ 1136-0579-01\\ 1136-0396-01\\ 9747-0631-02\\ 1136-0396-01\\ \end{array}$	Lyftaxel	Lift axle		

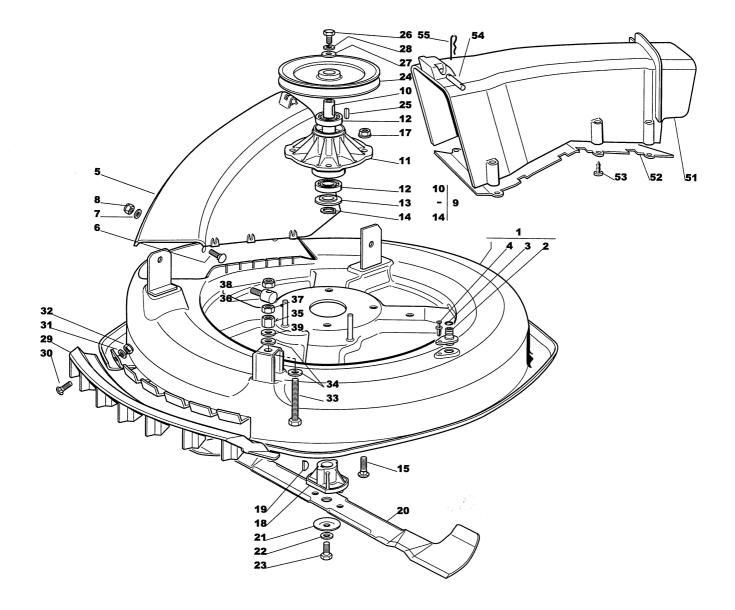




Reservdelskatalog	
Parts Catalogue	



						DE-ON MOWERS		
Utgåv Issue		Bildnr Picture	No	ESTATE MAS AGGREGATSI		ATE MASTER VER DECK ENGAGEMEN	т	Sida Page
2003-	-11 1233B					50		
Pos.	Antal			Art nr	Benämning	Description	Sats	Anmärkning
	2511			Part No			Kit	Notes
	$\begin{array}{c} 2511\\ 2512\\ \hline \\ 1\\ 1\\ 1\\ 1\\ 1\\ 1\\ 2\\ 4\\ 1\\ 1\\ 1\\ 1\\ 1\\ 1\\ 1\\ 1\\ 1\\ 1\\ 1\\ 1\\ 1\\$			1136-0197-01 1136-0560-01 1136-0212-01 9997-0880-16 9747-0831-02 1136-0256-01 9847-8016-16 1136-0964-01 1136-0398-01 9997-0616-16 9747-0631-02 1136-1252-01 1136-1252-01 1136-1252-01 1136-1265-01 9699-0090-02 1136-1267-01 9799-0831-02 9747-0831-02 9683-0030-02 9799-0831-02 1136-0308-01 1136-0308-01 1136-0373-01 9997-0845-12 9699-0056-02 1136-0089-01 1136-1271-01 1136-014-01 9747-0831-02 1136-0431-01 1136-079-01 1136-0235-01 9997-0820-16 9747-0831-02 1136-0235-01 9799-0831-02 1136-0235-01 9799-0831-02 1136-0235-01 9799-0831-02 1136-0235-01 9799-0831-02 1136-0235-01 9799-0831-02 1136-0235-01 9799-0831-02 1136-0309-01 9747-0831-02 1136-0309-01 9747-0831-02 1136-0309-01 9747-0831-02 1136-0309-01 9747-0831-02 1136-0309-01 9747-0831-02 1136-0309-01 9747-0831-02 1136-0309-01 9747-0831-02 1136-0309-01 9747-0831-02 9747-0831-02 1136-0309-01 9747-0831-02 9747	Inkopplingsspak Handtag Axel FjäderSkruv MutterBygel Skruv	PTO lever Knob		

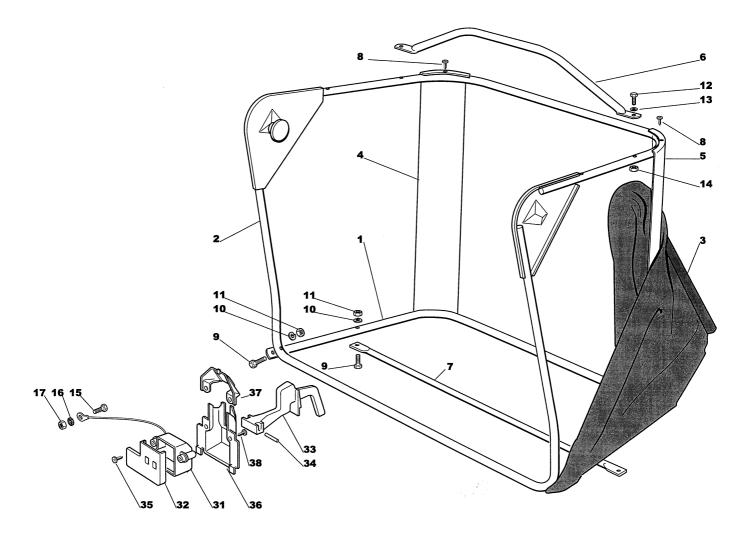








				toon in the last of the last o					L-ON MOWLN3
	Utgå Issu	e Picture No		ESTATE MAS		ATE MASTER WER DECK		Sida Page	
	2003	3-11	1234	1A					52
	Pos.	Ant	al/Qua	ntity	Art nr	Benämning	Description	Sats	Anmärkning
	Fig.				Part No			Kit	Notes
		2511 2512							
x x	$\begin{array}{c}1\\2\\3\\4\\5\\6\\7\\8\\9\\10\\12\\3\\14\\15\\17\\8\\9\\0\\1\\2\\2\\2\\2\\2\\2\\2\\2\\2\\2\\2\\2\\2\\2\\2\\2\\2\\2$	11111166611121144111111111114444121111111812			$\begin{array}{c} 1136-0120-01\\ 1136-0068-01\\ 1136-0072-01\\ 9898-0620-16\\ 9699-0060-02\\ 9747-0631-02\\ 1136-0573-01\\ 1136-0573-01\\ 1136-0364-01\\ 1136-0069-01\\ 1136-0176-01\\ 9650-0020-04\\ 9898-0825-16\\ 9739-0831-22\\ 1136-0221-01\\ 9600-0014-00\\ 1136-1295-01\\ 1136-0221-01\\ 9600-0014-00\\ 1136-1295-01\\ 1136-0015-01\\ 9987-5238-12\\ 1136-0030-01\\ 9997-0820-16\\ 9136-0307-01\\ 9988-0616-16\\ 9699-0028-02\\ 9747-0631-02\\ 9997-1090-12\\ 1136-0015-01\\ 1136-0026-01\\ 9997-1090-12\\ 1136-0026-01\\ 9799-1031-02\\ 9747-1031-02\\ 9683-0040-02\\ 1136-0377-01\\ 1136-0384-01\\ 9836-9618-12\\ 1136-0401-01\\ \end{array}$	Skruv	Conveyor inlet Screw Flat washer Lock nut Bearing box assy Blade shaft Ball bearing Dust cover Circlip Screw Nut Blade hub Key Blade Elastic washer Washer Blade bolt Belt pulley Key Screw Washer Lock washer Lock washer Lock nut Screw Washer Nut Screw Washer Lock nut Screw Flat washer Lock nut Screw Washer Nut Screw Flat washer Lock nut Screw Washer Lock nut Screw Washer Didke colt Screw Washer Lock nut Screw Washer Didke colt Screw Washer Didke colt Screw Washer Didke colt Screw Washer Didke colt Screw Pin		Inkl. pos 2 - 4 Inkl. pos 10 - 14
L		IÌ				L	I		L





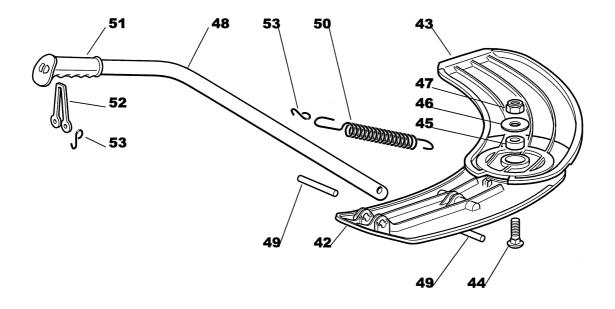






Utgå Issud 2003	e	Pi	Idnr cture 235A	No	ESTATE MAS UPPSAMLAR		ATE MASTER SS CATCHER		Sida Page 54	
Pos. Fig.	Ar 2511 2512	ital/Q	uantit	y	Art nr Part No	Benämning	Description	Sats Kit	Anmärkning Notes	
1 2 3 4 5 6 7 8 9 10 11 2 13 4 5 6 7 8 9 10 11 2 13 4 5 6 7 8 3 3 4 5 6 7 8 3 3 4 5 6 7 8 3 7 8 9 10 11 12 13 14 15 16 17 18 12 3 3 4 5 6 7 8 9 10 11 12 13 14 15 16 17 18 12 3 3 4 5 6 7 8 9 10 11 12 13 14 15 6 7 8 9 10 11 12 13 14 15 6 7 8 9 10 11 12 13 14 15 6 7 8 9 10 11 12 13 14 15 6 7 8 9 10 11 12 13 14 15 6 7 8 9 10 11 12 13 14 15 6 7 8 9 10 11 12 13 14 15 6 7 8 9 10 11 12 13 14 15 6 7 8 9 10 11 12 13 14 15 6 7 8 9 10 11 12 13 14 15 6 7 8 9 10 11 12 13 14 15 6 7 8 9 10 11 12 11 11	1 1 1 1 1 1 4 4 4 4 2 2 2 1 1 1 1 1 1 1				$\begin{array}{c} 1136-0594-01\\ 1136-0569-01\\ 1136-0362-01\\ 1136-0363-01\\ 1136-0264-01\\ 1136-0587-01\\ 9847-8116-16\\ 9997-0630-12\\ 9683-0010-02\\ 9799-0631-02\\ 9997-0635-12\\ 9997-0635-12\\ 9997-0635-02\\ 9747-0631-02\\ 9997-0631-02\\ 9747-0631-02\\ 9739-0631-22\\ 1136-1216-01\\ 1136-0280-01\\ 1136-0280-01\\ 1136-0281-01\\ 1136-0281-01\\ 1136-0282-01\\ 1136-0282-01\\ 1136-0282-01\\ 1136-0283-01\\ \end{array}$	Ram- nedre	Lock nut Screw Lock washer Nut Screw set Micro protection Protection cover Switch lever Pin Screw Micro protection Micro protection		Inkl. pos 8 - 17	

Х

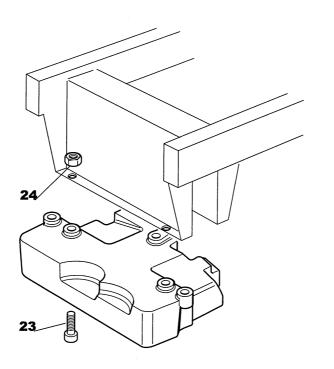


•

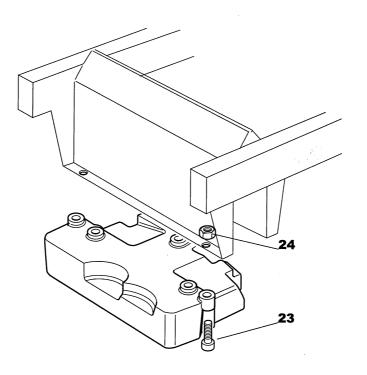


	Utgå Issu 2003	е	Bildnr Picture 1558	e No	MULCHINGS/ ART.NR 13-0		MULCHING KIT ART.NO 13-0934-1	1	Sida Page 152
	Pos. Fig.	Ant	al/Quanti	ty	– Art nr Part No	Benämning	Description	Sats Kit	Anmärkning Notes
X X X X X X	42 43 44 45 46 47 48 49 50 51 52 53	0934 1 1 1 1 1 1 1 2 1 1 1 1 3			1136-1258-01 9898-0825-16 1136-1255-01 1136-0089-01 9747-0831-02 1136-1263-01 1136-1269-01 1136-0214-01 1136-0882-01 1136-0927-01	Deflektor- bakre Deflektor- fram Skruv Bussning Bricka Mutter Handtagsrör Sprint Fjäder Handtag Elastiskt band Krok	Deflector- front Screw Bushing Washer Lock nut Handle tube Pin Spring Handgrip Handgrip		

Estate Master

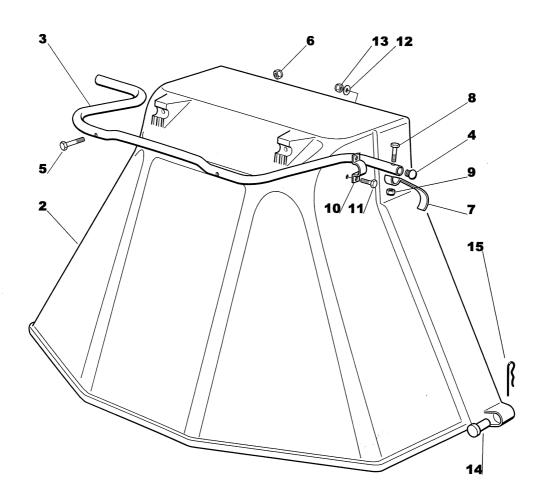


Estate Senator - President - Royal - Pro 20





Utgå Issu 2003	àva e 3-11	Bildnr Picture No 1 1253A		FRONTVIKT ART.NR 13- 0	912-11	FRONT WEIGHT ART.NO 13- 0912- 11		ACCESSORIE Sida Page 142	
Pos. Fig.		tal/Quant	ity	Art nr Part No	Benämning	Description	Sats Kit	Anmärkning Notes	
23 24	0912			9939- 0850- 12 9747- 0831- 02	Skruv Mutter	Screw Lock nut			



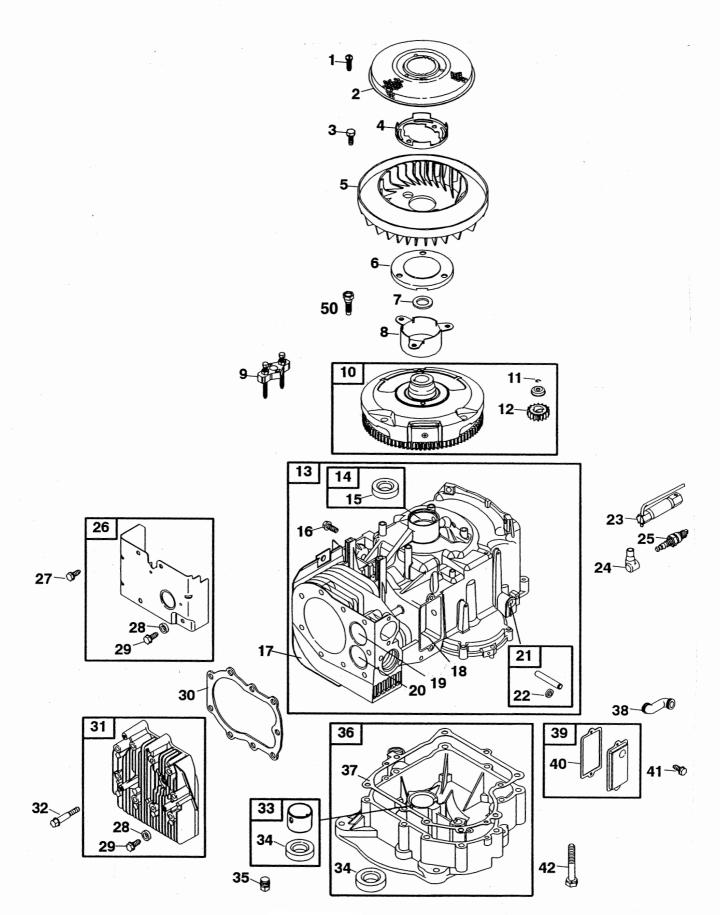


Reservdelskatalog	
Parts Catalogue	



TILLBEHÖR ACCESSORIES

				·			 		ACCESSORIES
Utgå Issu	е	Pi	ldnr cture	No	DEFLEKTOR ART.NR 13-0	916-11	LECTOR NR 13- 0916- 11		Sida Page
2003	3-11	12	248						144
Pos. Fig.	Ar	ntal/Q	uantit	y	Art nr Part No	Benämning	 Description	Sats Kit	Anmärkning Notes
	0916								
Fig. 2 3 4 5 6 7 8 9 10 11 12 13 14 15	0916 1 1 2 2 1 1 2 4 4 4 2 2 1 1 1 2 4 1 1 2 1 1 1 2 1 1 1 2 1 1 1 2 1 1 1 1 2 1 1 1 1 1 1 1 1 1 1 1 1 1				1136- 0584- 01 1136- 0425- 01 1136- 0062- 01 9997- 0635- 12 9747- 0631- 02 1136- 0257- 01 9997- 0625- 16 9747- 0631- 02 1136- 0256- 01 9997- 0516- 16 9699- 0018- 02 9747- 0531- 02 1136- 0229- 01	Utkastskydd Stödrör Plugg Skruv Låsmutter Bygel Skruv Bricka Mutter Sprint Låsnål	Ejection guard Support		Notes

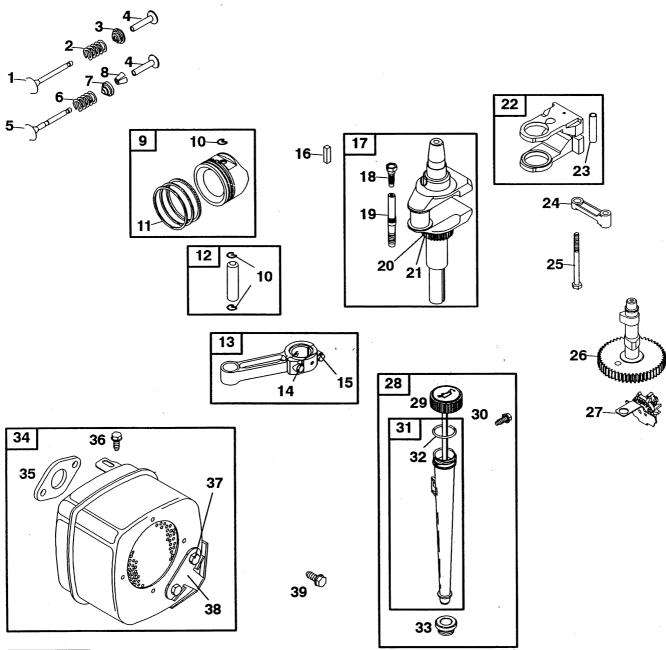






Parts	Catal	ogue								ENGINES
Utg Issu 200		Pi	Idnr cture 82A	No	BRIGGS & ST 286707, 28M CYLINDER (A VEVHUS (A)	707	2867 CYL	GGS & STRATTON 707, 28M707 INDER (A) NKCASE (A)		Sida Page 206
Pos Fig.	Ar 286 707- 1185	ntal/Q 28M 707- 1194	uantity	/	Art nr Part No	Benämning		Description	Sats Kit	Anmärkning Notes
A01 A02 A03 A04 A05 A05 A06 A07 A08 A09 A10 A11 A12 A13 A14 A15 A16 A17 A18 A18 A19 A20 A21 A22 A23 A24 A25 A26 A27 A27 A28 A29 A30 A31 A32 A33 A34 A35 A36 A37 A37 A37 A37 A37 A37 A37 A37 A37 A37	3 1211 111111111111111 1112 10 11112 10	31 2 1111111111111111112 11118111111 11211			691655 690492 691748 691058 690452 691905 695056 691323 690582 691173 19203 693556 691265 693713 496413 399265 391086 691003 690459 231218 261961 691802 691802 691844 491986 692407 89838 66538 9400- 0225- 00 491490 690960 692198 690510 691681 271866 494240 690904 490666 291675 690946 494238 692405 692405 692405 692266 691328 692253 495735 27803 691658	Skruv Skyddsnät Skyddsnät Skyddsnät Skruv Fläkthållare Fläkt Fläkt Distans Bricka Svänghjulskopp Avdragare Svänghjul Låsring Drev Cylinder Bussning Skruv Cylinderskydd Ventilstyrning- insug Ventilstyrning- insug Ventilstyrning- insug Ventilster insug Ventilster Skruv Skruv Skruv Distans Skruv Distans Skruv Packning Topplock Skruv Packning Skruv		Screw		.009" .005" .015" Standard

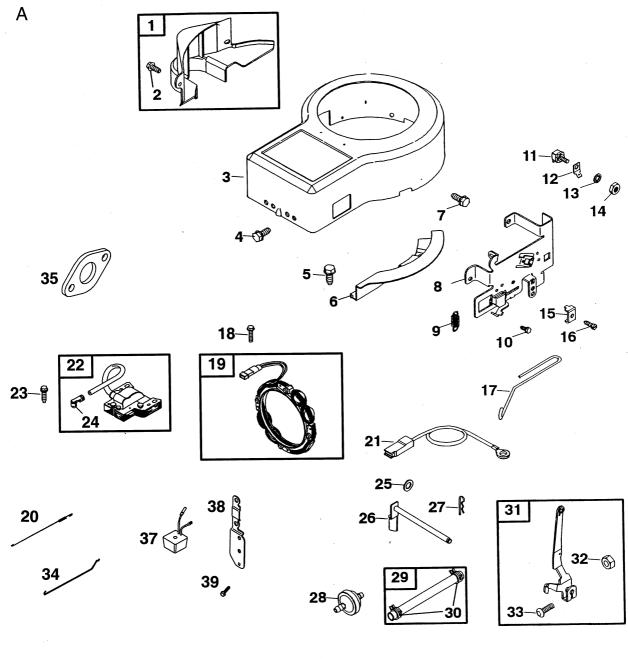




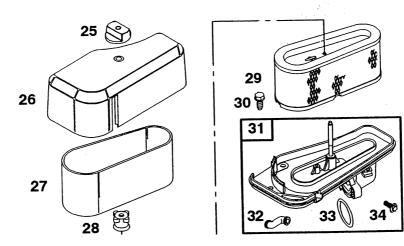




		ogue								ENGINES
Utg Issu 200		Pi	ldnr cture 83	No	BRIGGS & S 286707, 28N INSUGNINGS VEVAXEL (B)	1707 SRÖR (A)	2867 INTA	GS & STRATTON '07, 28M707 KE TUBE (A) NKSHAFT (B)		Sida Page - 208
	1					Т				
Pos Fig.	286 707- 1185	ntal/Q 28M 707- 1194	uantity	y 	Art nr Part No	Benämning		Description	Sats Kit	Anmärkning Notes
$\begin{array}{c} A30\\ A31\\ A32\\ A33\\ A34\\ B01\\ B02\\ B03\\ B04\\ B05\\ B09\\ B09\\ B09\\ B09\\ B09\\ B09\\ B09\\ B09$	11222111211111111 211111 1111 111111111	1122211121111 11112 1111111112			272554 691711 690953 691098 690958 262247 691605 690656 691811 262246 691597 691939 494553 499284 499288 499292 499296 696397 696398 696397 696398 696399 696400 691299 392331 499996 499997 499998 499997 499998 499997 499998 499997 499998 499997 499998 499997 499998 499997 499998 499997 499998 499997 499998 499997 499998 499997 499998 499997 499998 499997 499998 499997 499998 499997 499998 499997 499998 499997 499998 499997 499998 696403 696404 696405 696406 498319 498320 494504 495490 690348 690348 690348 691658 691779 691639 691284 691233 691658 691779 691639 691284 691236 691236 691293 691714 691002 691398 691770 691874 692236 692198 691870 281370 691874 692236 692198 691416 690420 690661	Läsring Kolvringssats Kolvringssats Kolvringssats Kolvringssats Kolvringssats Kolvringssats Kolvringssats Kolvringssats Kolvringssats Kolvringssats		Gasket		Standard .010" 0.S. .020" 0.S. .030" 0.S. Standard .010" 0.S. .020" 0.S. .030" 0.S. Chrome standard Standard .010" 0.S. .020" 0.S. .030" 0.S. Standard .010" 0.S. .030" 0.S. Standard .005" 0.S. Standard .020" U.S.







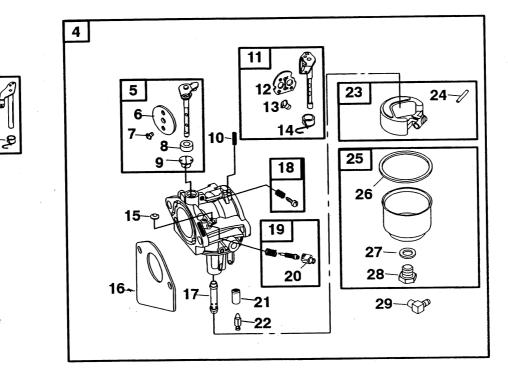






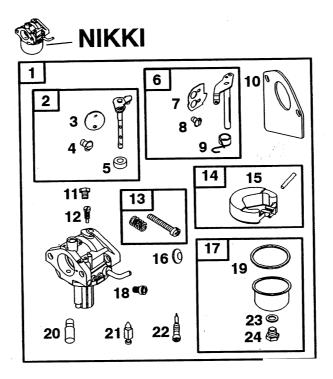
Uppkav Issue Bilder Prissue Bilder Prissue Bilder Prissue Bilder Prissue Bilder Prissue Bilder Prissue Bilder Prissue State Prissue Prissue State Prissue Pris	raits	oului								ENGINES
Pos. Fig. 286 Antal/Quantity 286 Art nr Part No Benämning Description Sats Kit Anmärkning Notes A01 1 1 490324 Skyddskåpa Cover Strav Notes A01 1 1 490324 Skyddskåpa Strav Strav Strav Strav A03 1 690495 Filkthus Blower housing Notes A04 1 690495 Filkthus Blower housing Notes A05 2 690465 Skruw Strav Strav Strav A06 1 690455 Skruw Strav Strav Strav A06 1 690455 Skruw Strav Strav Strav A07 2 691795 Reglapptit Control bracket Strav A11 1 691074 Anstutingsblock Ground terminal A12 1 691642 Kitamna Catapp A13 1 691638 Str	Issu	le	Pi	cture	No	286707, 28M REGULATOR	707 (A)	2867 GOV	707, 28M707 ERNOR (A)	Page
Fig. Best Part No. Benamning Description Sats Annärkning Kit A01 1 490324 Skyddskåpa Cover Notes A02 2 2 690485 Fiskthus Blower housing Notes A03 1 690485 Fiskthus Blower housing Strow Screw						LUITTLIEN	D)	AIK	ULEANER (B)	210
1185 1194 490324 Skyddskåpa Cover A02 2 691002 Skruv - Screw - Screw A03 1 690485 Fläkthus Blower housing - A04 1 690495 Fläkthus Blower housing - A04 1 690465 Skruv Screw - A05 2 690461 Skruv Screw - A06 1 690462 Skruv Screw - A07 2 690461 Skruv Screw - A07 2 690462 Skruv Screw - A07 2 691633 Skruv Screw - A11 1 69175 Regulatorfider Governor spring - A12 1 691624 Klamma Clamp - A11 1 691613 Skruv Screw - A14 1 691624		286	28M	uantit	y		Benämning		Description	-
A02 2 2 691002 - Struv - Struv A03 1 691485 Fläkthus Blower housing A04 1 691986 Struv Screw A04 1 691986 Struv Screw A05 2 690661 Svanphulskydd Screw A06 1 691485 Struv Screw A06 2 690661 Svanphulskydd Screw A07 2 691765 Screw Screw A08 1 691765 Screw Screw A11 1 691921 Soldor Bround terminal A13 1 691071 Bricka Ground terminal A14 1 691071 Bricka Mater A13 1 691074 Bricka Ground terminal A14 1 691074 Bricka Ground terminal A13 1 691804 Struv Screv										
	A02 A03 A03 A03 A03 A03 A04 A04 A05 A06 A07 A08 A09 A10 A11 A12 A13 A14 A15 A16 A17 A18 A19 A20 A21 A23 A24 A25 A26 A27 A28 A29 A30 A31 A32 A33 A34 A35 B26 B26 B27 B28 B29 B30 B31 B32 B33 B34	21 1212111111121 112111112111 11121111 1112111111	2 11 2121121111112 11112111112111111211 111211 1112111111			691002 690485 691399 690960 692198 690661 690456 692127 694042 691795 691693 691972 691084 691077 691612 691024 691024 691024 691024 691024 691024 691024 691025 691422 398808 492341 691065 696457 691842 398808 492341 691061 493880 691691 692012 691620 394358 691050 95162 691374 691119 691251 691841 692236 691188 691188 691475 694475 694475 694476 691668 691332 691916 272403 692297 496894 692126 691328 691917 693675	Skruv Fläkthus Fläkthus Skruv Skruv Skruv Skruv Skruv Skruv Skruv Svänghjulsskydd Skruv Svänghjulsskydd Skruv Reglageplåt. Regulatorfjäder Skruv Isolator Anslutningsbleck Bricka Mutter. Klämma Skruv Generator Generator Generator Generator Fjäder Kortslutningskabel Tändsystem Skruv Anslutningshylsa Bricka Regulatoraxel Låsnål Bränslefilter Bränsleslang Slangklämma Regulatorarm Bult Mutter Kutter Karuv Skruv Skruv		Screw	





39 🍫

В





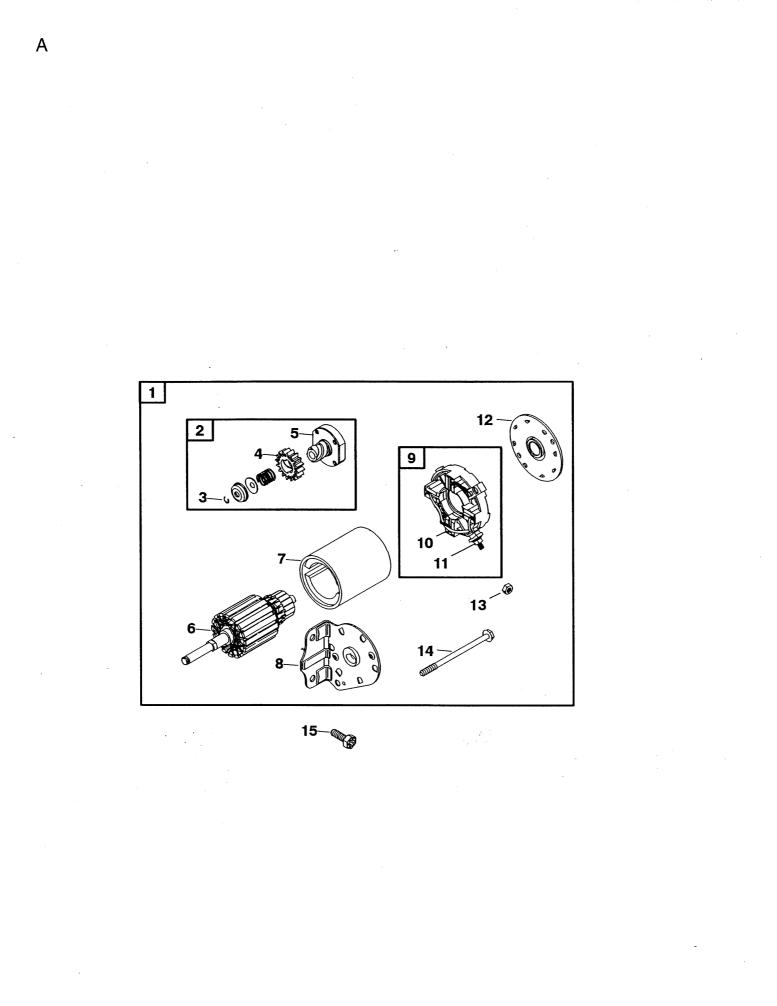
1

2-6:0

3



		<u> </u>								ENGINES
Utgå Issu	Э	Pi	ldnr cture	No	BRIGGS & ST 286707, 28M FÖRGASARE	707	2867	GGS & STRATTON 707, 28M707 BURETOR WALBRO (A)	7	Sida Page
2003	3-11	11	85A		FÖRGASARE			BURETOR NIKKI (B)		212
Pos. Fig.	286	ntal/Qu 28M	uantit	/	Art nr Part No	Benämning		Description	Sats Kit	Anmärkning Notes
	707- 1185	707- 1194								
A01 A02 A03	1 1 1	1 1 1			495931 692344 690802	Chokeaxel • Chokespjäll • Fjäder o tätning		Choke shaft • Choke valve • Spring and seal		Choke A Matic
A04 A04 A05	1	1 1			498027 697594 494379	Förgasare kpl Förgasare kpl • Spjällaxel		Carburettor assy Carburettor assy • Shaft		Walbro
A06 A07 A08	1	1 1 1			691750 691636 691326	Spjäll Skruv Axeltätning		Throttle valve Screw Shaft seal		
A09 A10 A11	1	1			690602 690572 495097	 Fjäder Chokeaxel 		Choke shaft		Manual Choke
A12 A13 A14	1 1 1	1 1 1			690464 691636 690801	Chokespjäll Skruv Fjäder o tätning		•• Spring and seal		
A15 A15 A16 A17	1 1	1			694524 695005 692284	Plugg Expansionsplugg Packning		Welch plug Welch plug Gasket		
A17 A17 A17 A18	1	1			497737 691434 697592 495800	Munstycke Munstycke Munstycke		Nozzle Nozzle Nozzle Nozzle		High Altitude Standard Standard
A10 A19 A20 A21		1			498030 691333 690577	Justerskruv Nålventil Begränsningshuv Säte		Idle adjust screw Needle valve Limiter cap		
A22 A23 A24	- 1 1	1			231855 494381 690525	 Nålventil		Inlet seat Inlet needle valve Float Float hinge pin		
A25 A26 A27	1 1 1	1			495933 281165 692255	 Flottörhus Packning Tätningsbricka 		• Bowl		
A28 A29 A39	1	i 1			691657 692317 494768	Skruv Nippel Bränslekran		Float bowl screw Hose connector Shut- off valve		
B01 B02 B03	1 1 1				694941 694909 694917	Förgasare kpl • Spjällaxel •• Spjäll		Carburettor assy		Nikki
B04 B05 B06	1				690718 690998 694913	Skruv Tätning Chokeaxel		•• Screw		
B07 B08 B09	1 1 1				694923 690718 694912	Chokespjäll Skruv Fjäder o tätning	·····	Choke valve Screw		
B10 B11 B12	1 1 1				692284 694921 694927	Packning Plugg Munstycke		 Gasket Carburettor plug 		
B13 B14 B15	1 1 1				694907 694914 694918	 Justerskruv Flottör Flottöraxel 		 Idle speed kit 		
B16 B17 B18	1 1 1				694916 694908 690880	Expansionsplugg Flottörhus Huvudmunstycke		• Welch plug • Float bowl • Main jet		Standard
B18 B19 B20					694925 694920 694924	Huvudmunstycke Packning Förgasarplugg	······	 Main jet Gasket Carburettor plug 	 	High Altitude
B21 B22 B23 B24	1 1				694922 694926 690997	Nålventil Tomgångsventil Tätningsbricka		Float needle valve Idle mixture valve Sealing washer		
B24	1				694919	•• Skruv	•••••	•• Float bowl screw		

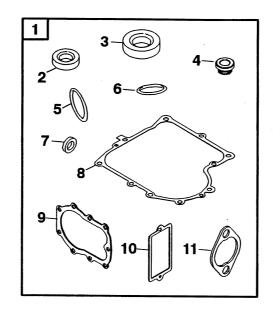


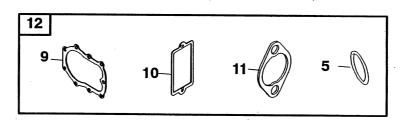
ITIGN 1186 SPARE PARTS

Reservdelskatalog	
Parts Catalogue	

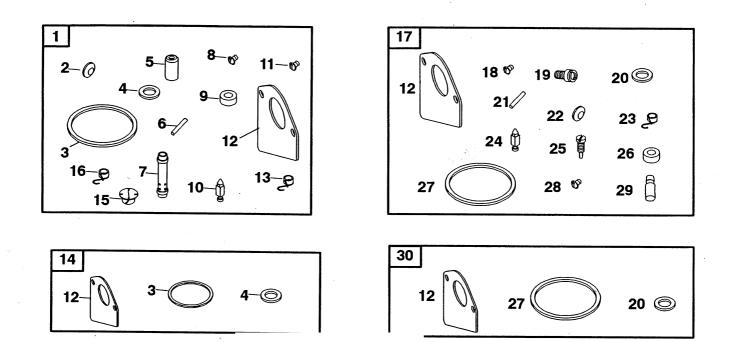


		-								ENGINES
Issu	Utgåva Bildnr Issue Picture No 2003-11 1186		BRIGGS & ST 286707, 28M STARTMOTO	707	BRIGGS & STRATTON 286707, 28M707 STARTER MOTOR (A)			Sida Page 214		
Pos. Fig.	Ai 286 707- 1185	ntal/Q 28M 707- 1194	uantit	y	Art nr Part No	Benämning		Description	Sats Kit	Anmärkning Notes
A01 A02 A03 A04 A05 A06 A07 A08 A09 A10 A11 A12 A13 A14 A15	1 1 1 1 1 1 1 1 1 1 1 1 1 2 2	1 1 1 1 1 1 1 1 1 1 1 2 2			693551 693699 691265 693713 692024 692034 693757 691283 691429 691293 497608 693167 691286 691029 690323 690372	Prev Koppling Rotor Startmotorhus Lock Lock Borsthållare Släpkolssats Mutter Mutter		Starter motor assy • Starter drive • Retaining ring • Pinion gear • Drive clutch • Armature • Starter housing • Drive cap • Brush retainer • Brush set • Nut • Bolt Screw		





В







rans c	Jalan	ogue								ENGINES
Utgåv Issue 2003-	•	Pi	Idnr cture 187	No	BRIGGS & ST 286707, 28M PACKN.SATS PACKN.SATS	707 MOTOR (A)	2867 GAS	GGS & STRATTON 707, 28M707 KET SET ENGINE (A) KET SET CARB. (B)		Sida Page 216
	Ar 286 707- 1185	28M 707- 1194	uantit	y	Art nr Part No	Benämning		Description	Sats Kit	Anmärkning Notes
A01 A02 A03 A04 A05 A06 A07 A08 A08 A08 A09 A10 A11 A12 B01 B02 B02 B03 B04 B05 B06 B07 B07 B08 B07 B08 B07 B07 B08 B07 B07 B08 B07 B08 B07 B07 B08 B07 B08 B07 B08 B07 B07 B08 B07 B07 B08 B07 B07 B08 B07 B07 B08 B07 B07 B08 B07 B07 B08 B07 B08 B07 B07 B08 B07 B07 B08 B07 B07 B08 B07 B08 B07 B07 B08 B07 B07 B08 B07 B07 B08 B07 B07 B08 B07 B07 B08 B07 B08 B07 B07 B08 B07 B07 B08 B07 B07 B08 B07 B07 B08 B07 B08 B07 B07 B08 B07 B07 B08 B07 B07 B08 B07 B08 B07 B07 B08 B07 B08 B07 B07 B08 B07 B07 B08 B07 B07 B08 B07 B07 B08 B07 B07 B08 B07 B07 B08 B07 B07 B08 B07 B07 B08 B07 B07 B08 B07 B07 B08 B07 B07 B08 B07 B07 B08 B07 B07 B08 B07 B07 B07 B07 B07 B07 B07 B07 B07 B07	1 1 1 1 1 1 1 1 1 1 1 1 1 1 1 1 1 1 1 1	++++++++++++++++++++++++++++++++++++			494241 391086 291675 281370 691917 691870 692407 692226 692405 692405 692406 271866 27803 692236 498539 499220 697884 694524 695005 281165 692255 690577 690525 691434 697592 691636 691326 231855 691636 692284 690802 494385 690602 690801 694930 694912 694925 690997 694918 694922 694927 694922 694927 690998 694920 694921 694924 694931	Packning Fjäder o tätning Packningssats- förg Axelbussning Fjäder o tätning Reparationssats- förg Skruv Huvudmunstycke Huvudmunstycke Huvudmunstycke Flottöraxel Flottöraxel Fjäder o tätning Nålventil Munstycke Tätning Packning		Gasket set- engine		.015" Standard .009" .005" Walbro Standard Choke A Matic Walbro Manual Choke Nikki Standard High Altitude