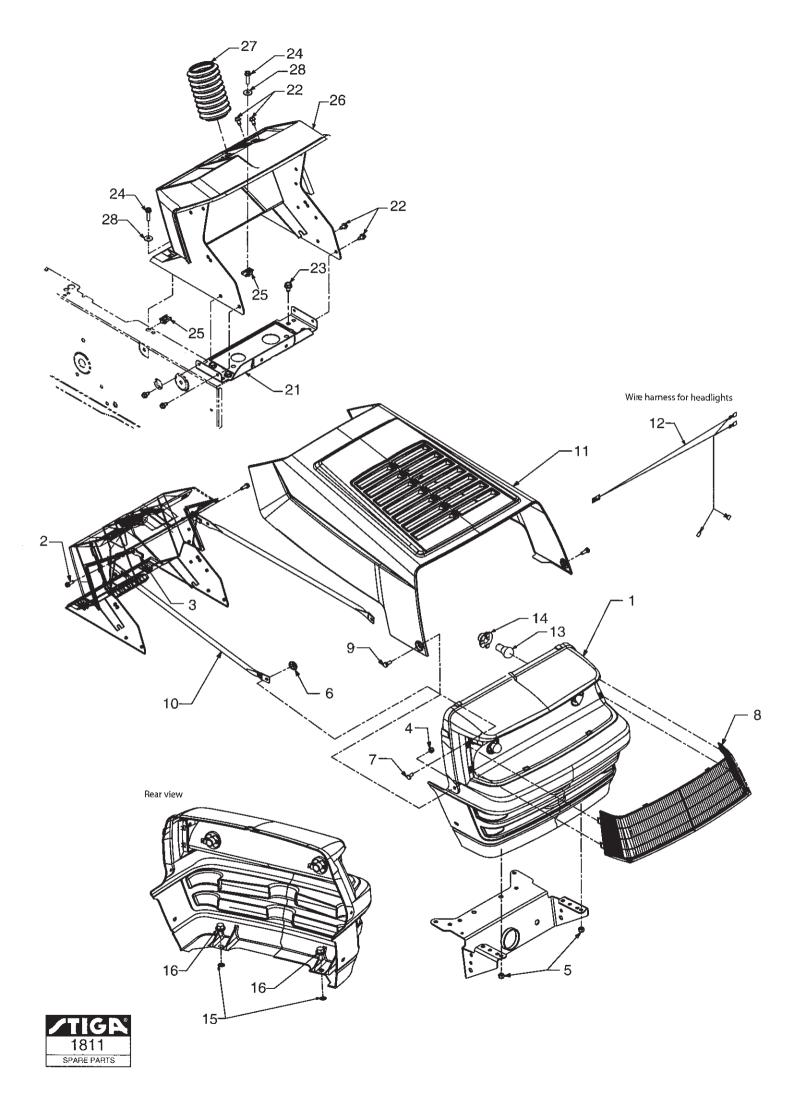
Genuine Spare Parts



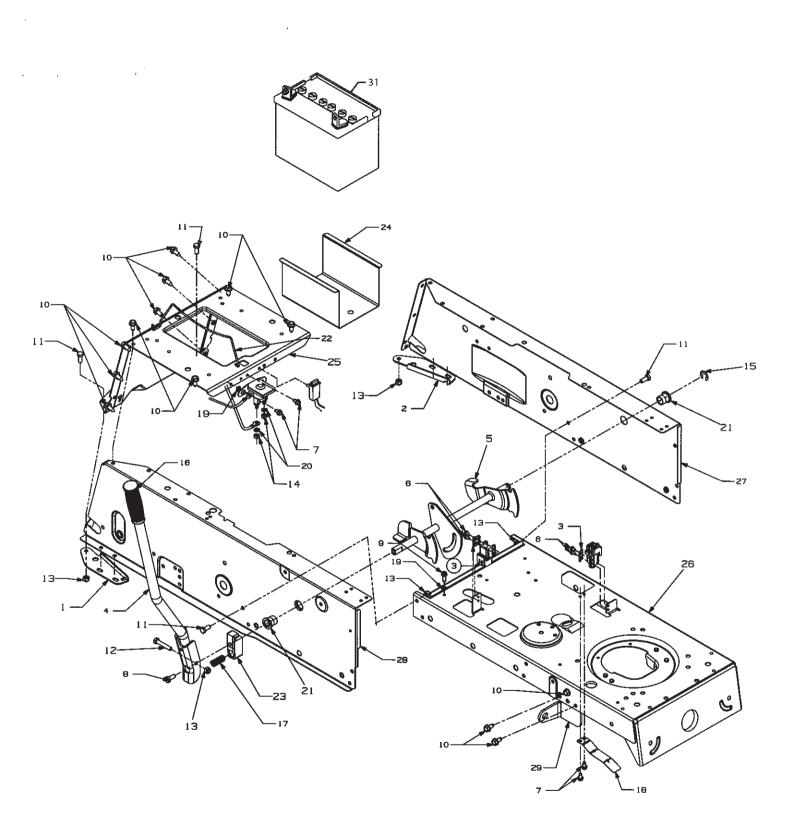


Reservdelskatalog	
Parts Catalogue	





Utgåva Issue Bildnr Picture No SD 12,5/96 KAROSS SD 12,5/96 BODY WORK 2005-13 1811 Antal/Quantity Art nr Part No Benämning Description Sats Kit X 1 1 1132-2114-01 Grill-grå Front grill-grey	Sida Page 2 Anmärkning Notes
Pos. Antal/Quantity Art nr Benämning Description Sats Fig. 2571 2571 0 0 0 0 0	Anmärkning
Fig. 2571 Art III Benamining Description Sats Kit	_
X 1 1 1 1132-2114-01 Grill- grå Front grill- grey	
X 1 1 1132-216-01 Grill-svart Front grille-black X 3 2 1132-205-01 Skruw Nute X 3 2 1132-205-01 Skruw Nute X 6 2 9743-3521-32 Multer Nut X 6 2 9743-3521-32 Multer Nut X 6 2 1132-2106-01 Nick Prote X 7 2 1132-2106-01 Nick Prote Frome food-mail X 9 2 1132-2106-01 Nick Prote Frome hood-yelow Harass-headamp Stoulder screw Stoulder screw Stoulder screw Stoulder screw Harass-headamp Stoulder screw Harass-headamp Stoulder screw St	With choke W/o choke



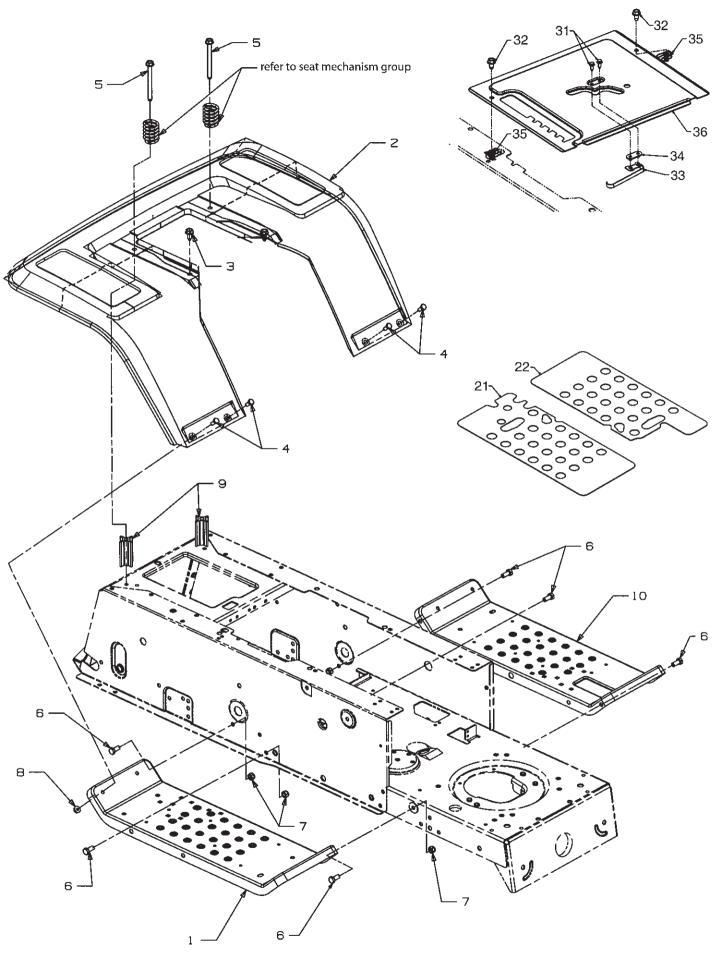


Reservdelskatalog	
Parts Catalogue	





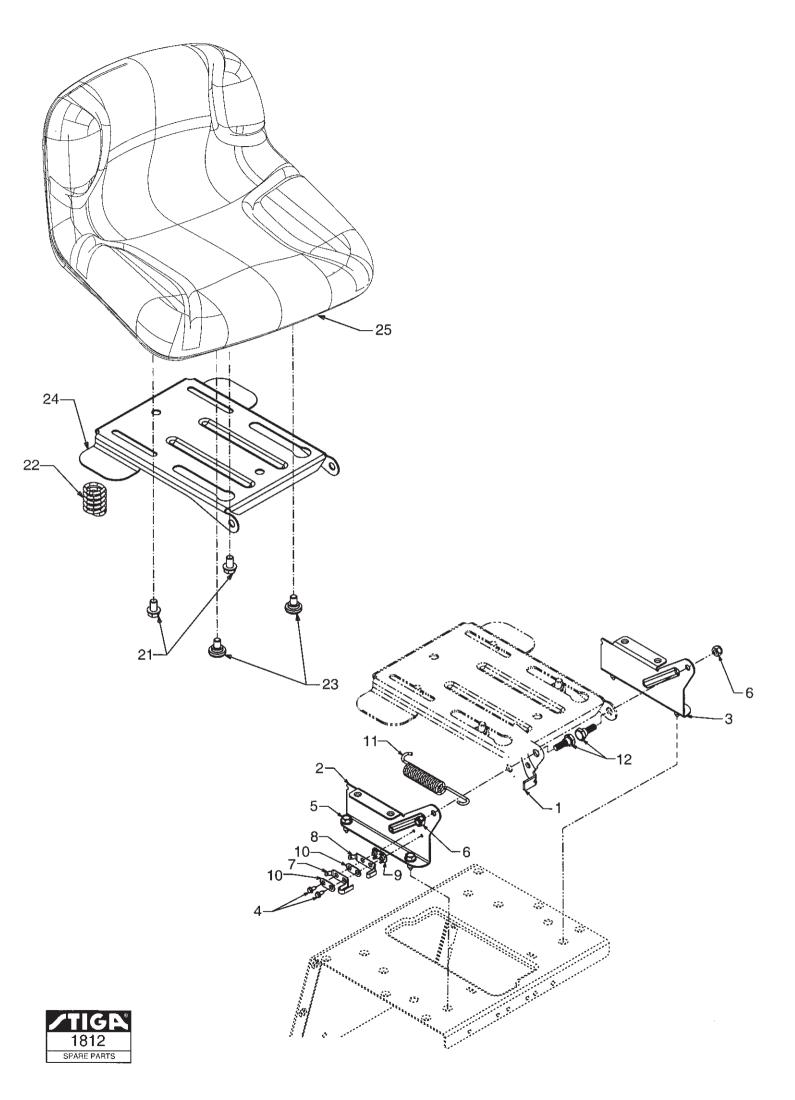
						RIDERS/TRACTORS						
	Utgå Issue	gåva Bildnr sue Picture No		٩٥	SD 12,5/96 RAM	SD 1 FRAI		Sida Page				
	2005	i- 13	18	09						4		
	Pos.	Ant			Art nr	Benämning	Description	Sats	Anmärkning			
	Fig.	2571				Part No			Kit	Notes		
******	$\begin{array}{c}1\\2\\3\\4\\5\\6\\7\\8\\9\\10\\11\\12\\13\\14\\15\\16\\17\\18\\9\\20\\21\\22\\34\\25\\26\\27\\28\\29\\31\end{array}$	1 1 2 1 1 2 1 1 4 4 1 1 1 2 2 1 1 1 1 2 2 1 1 1 1 2 2 1 1 1 1 2 2 1 1 1 1 1 2 2 1 1 1 1 1 2 2 1 1 1 1 1 1 1 1 1 1 1 1 1				$\begin{array}{c} 1132 - 2005 - 01 \\ 1132 - 2012 - 01 \\ 1132 - 2029 - 01 \\ 1132 - 2031 - 01 \\ 1811 - 2018 - 01 \\ 1132 - 2038 - 01 \\ 9987 - 5119 - 16 \\ 1811 - 2021 - 01 \\ 1811 - 2023 - 01 \\ 9988 - 3619 - 16 \\ 9988 - 3645 - 16 \\ 9743 - 3621 - 32 \\ 9795 - 3531 - 02 \\ 1132 - 2066 - 01 \\ 1132 - 2080 - 01 \\ 1132 - 2119 - 01 \\ 1132 - 2129 - 01 \\ 9678 - 0008 - 02 \\ \end{array}$	Stödstag- hö	Axle support brkt- RH Axle support brkt- LH Switch plate Lift shaft				







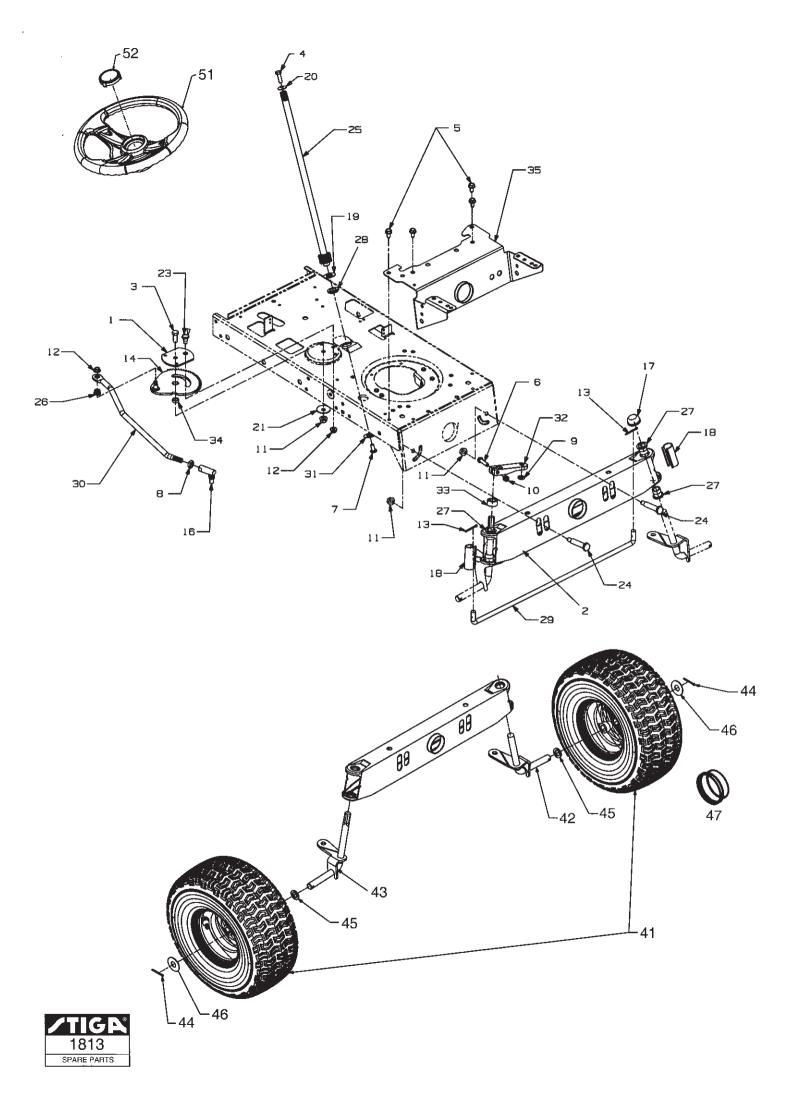
					T		•		no/Inaciono
	Utgåva Bildnr Issue Picture No 2005-13 1810				SD 12,5/96 SKÄRM		Sida Page 6		
	Pos. Fig.	Ant 2571	al/Quar	ntity	Art nr Part No	Benämning	Description	Sats Kit	Anmärkning Notes
	1 1 2 2 3 4 5 6 7 8 9 10 10 21 22 33 34 35 36	1 1 1 1 2 4 2 6 6 4 2 1 1 1 2 2 1 1 2 1			1132-2006-02 1132-2009-01 1132-2009-02 1811-2023-01 9988-3516-16 1132-2047-01 9988-3619-16 9743-3621-32 9743-3521-32 1132-2196-01 1132-2231-02 1132-2084-01 1132-2084-01 1132-2084-01 1132-2083-01 1132-2038-01 1132-2030-01 1132-2103-01 1132-2105-01	Bakskärm- gul Bakskärm- röd Skruv Skruv Skruv Skruv Mutter Distans Fotplatta, vä- gul Fotplatta, vä- röd Fotstegsmatta- hö Fotstegsmatta- vä Skruv Skruv Fjäderbrytare Isolerplatta.	Screw Screw Nut Spacer Foot rest, LH- yellow Foot rest, LH- red Foot rest pad- RH Foot rest pad- LH Screw Screw Switch spring Insulator plate Nut		





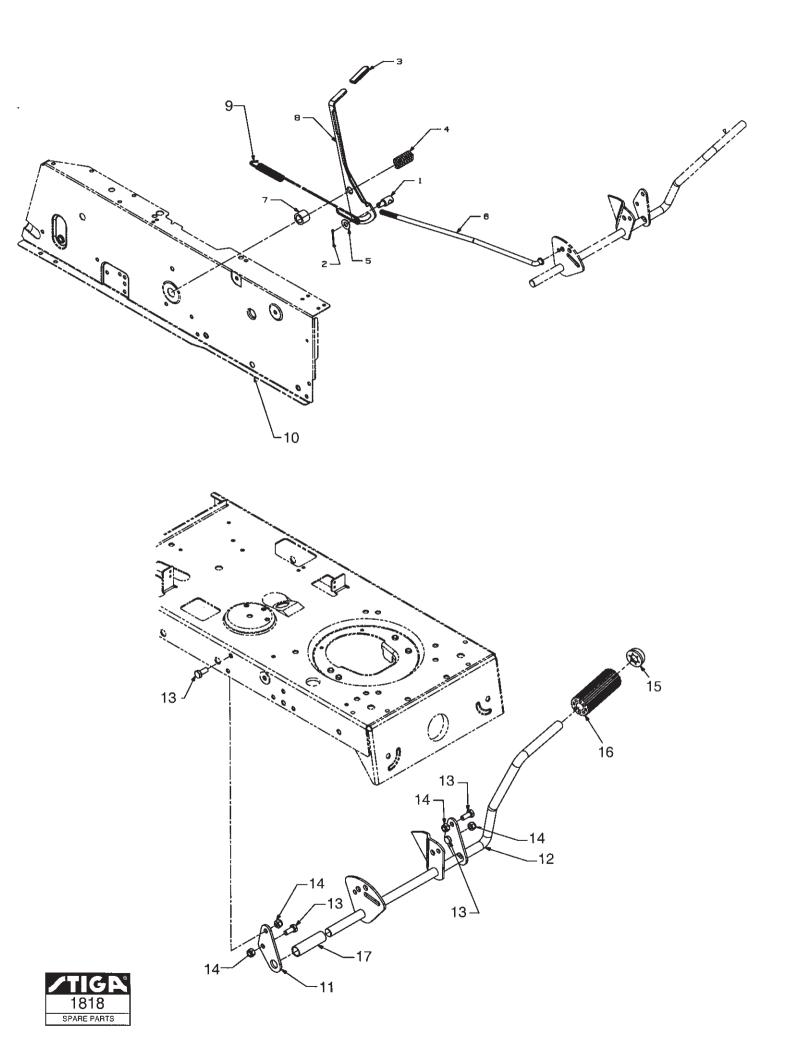


_		Jalaic	3			RIDERS/TRACTORS						
Utgåva Bildnr Issue Picture No					No	SD 12,5/96 SITS	SD 1 SEAT	2,5/96 Г		Sida Page		
	2005	- 13	18	12					8			
	Pos.	An	Antal/Quantity		Art nr Benämning		Description	Sats	Anmärkning			
	Fig.					Part No			Kit	Notes		
		2571										
x x x x x x x x x x x x x x x x x x x	1 2 3 4 5 6 7 8 9 10 11 22 23 24 25	1 1 1 2 4 2 1 1 1 2 2 2 2 1 1				1132-2010-01 1132-2011-01 1132-2037-01 1132-2023-01 9743-3621-32 1132-2087-01 1132-2090-01 1132-2102-01 1132-2102-01 1132-2127-01 1132-2156-01 1132-2122-01 1132-2122-01 1132-2160-01 1132-2229-01	Fäste- sitslyft Sitsfäste- hö Sitsfäste- vä Remskiva Mutter Fjäderbrytare- yttre Fjäderbrytare- inre Isolerplatta Isolerplatta Fjäder Ansatsskruv Skruv Tryckfjäder Ansatsskruv. Sitsfäste Sits Sits	Seat lift bracket Seat support brkt- RH Seat support brkt- LH Screw Seat spr switch- outer Seat spr switch- inner Insulator plate boss Insulator plate Spring Shoulder screw Screw Comp spring Spacer screw Seat pivot bracket Seat	··· ·· ·· ·· ·· ·· ·· ·· ··			





1	Parts	Jalaio	gue			RIDERS/TRACTORS							
	Utgå Issue	e Picture No			ue Picture No STYRNING STEEP						2,5/96 RING		Sida Page
	2005	- 13	18	13						10			
	Pos. Fig.	Ant	tal/Qu	uantity	I	Art nr Part No	Benämning	Description	Sats Kit	Anmärkning Notes			
		2571											
xx x xxxxxxxxxxxxxxxxxxx xx xx xxxxx	1 2 3 4 5 6 7 8 9 10 11 23 4 5 6 7 8 9 10 11 23 24 25 26 7 8 9 10 11 23 24 25 26 7 8 9 10 11 23 24 25 26 7 8 9 10 11 23 24 25 26 7 8 9 10 11 23 24 25 26 7 8 9 10 11 23 24 25 26 7 8 9 10 11 23 24 25 26 7 8 9 10 11 23 24 25 26 7 8 9 10 11 23 24 25 26 7 8 9 10 11 23 24 25 26 7 8 9 30 31 22 33 34 35 4 4 4 5 2 7 8 9 30 31 22 33 34 35 4 4 4 5 2 7 8 9 30 31 22 33 34 35 4 4 4 5 2 7 8 9 30 31 22 24 25 26 7 8 9 30 31 22 24 25 26 7 8 9 30 31 22 24 25 26 7 8 9 30 31 22 24 25 26 7 8 9 30 31 22 24 25 26 7 8 9 30 3 3 3 3 4 5 1 2 2 3 3 3 3 3 3 3 3 3 3 3 3 3 3 3 3 3					$\begin{array}{c} 1132 - 2025 - 01 \\ 9988 - 3725 - 16 \\ 9988 - 3625 - 16 \\ 1811 - 2023 - 01 \\ 9988 - 3638 - 12 \\ 9931 - 3619 - 16 \\ 9743 - 5321 - 32 \\ 9743 - 5221 - 32 \\ 9743 - 5221 - 32 \\ 9743 - 3621 - 32 \\ 9990 - 0070 - 02 \\ 1132 - 2014 - 01 \\ 1132 - 2113 - 01 \\ 1132 - 2113 - 01 \\ 1132 - 2113 - 01 \\ 1132 - 2113 - 01 \\ 1132 - 2113 - 01 \\ 1132 - 2113 - 01 \\ 1132 - 2113 - 01 \\ 1132 - 2113 - 01 \\ 1132 - 2020 - 01 \\ 1132 -$	Hållare-sektordrev Framaxel	Gear segm. plate ret Pivot bar		15 x 6 x 6			
	L												

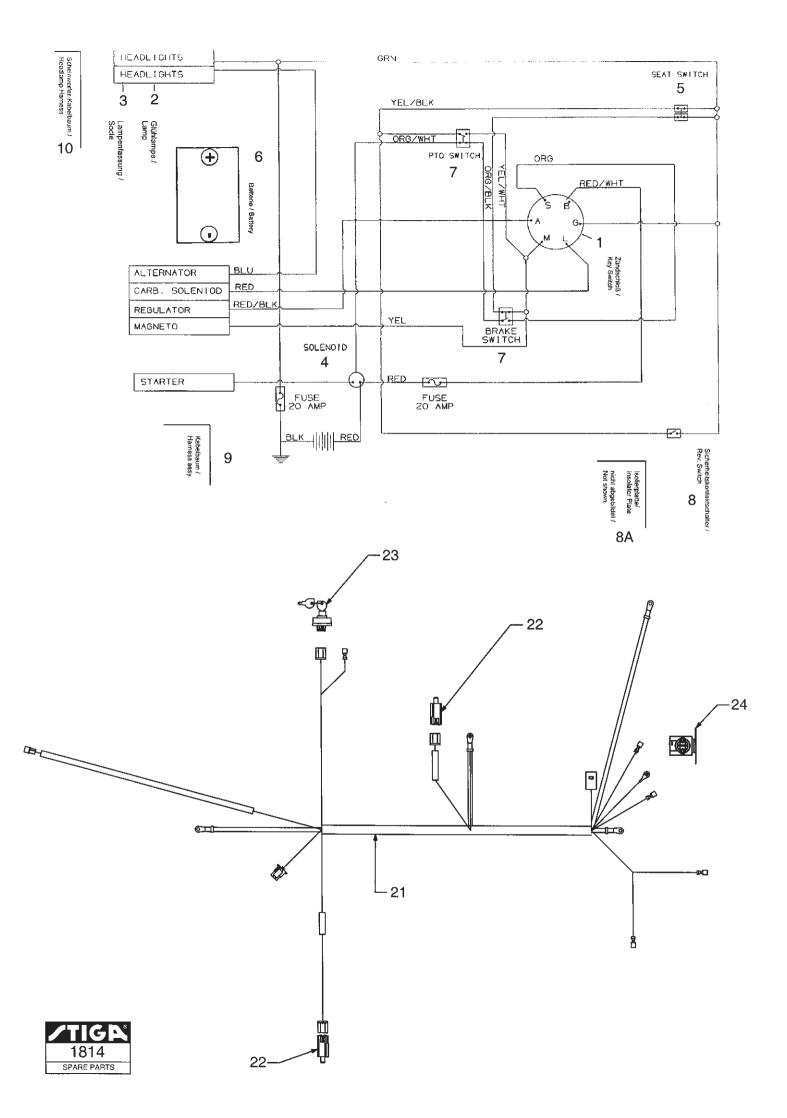


Reservdelskatalog	
Parts Catalogue	



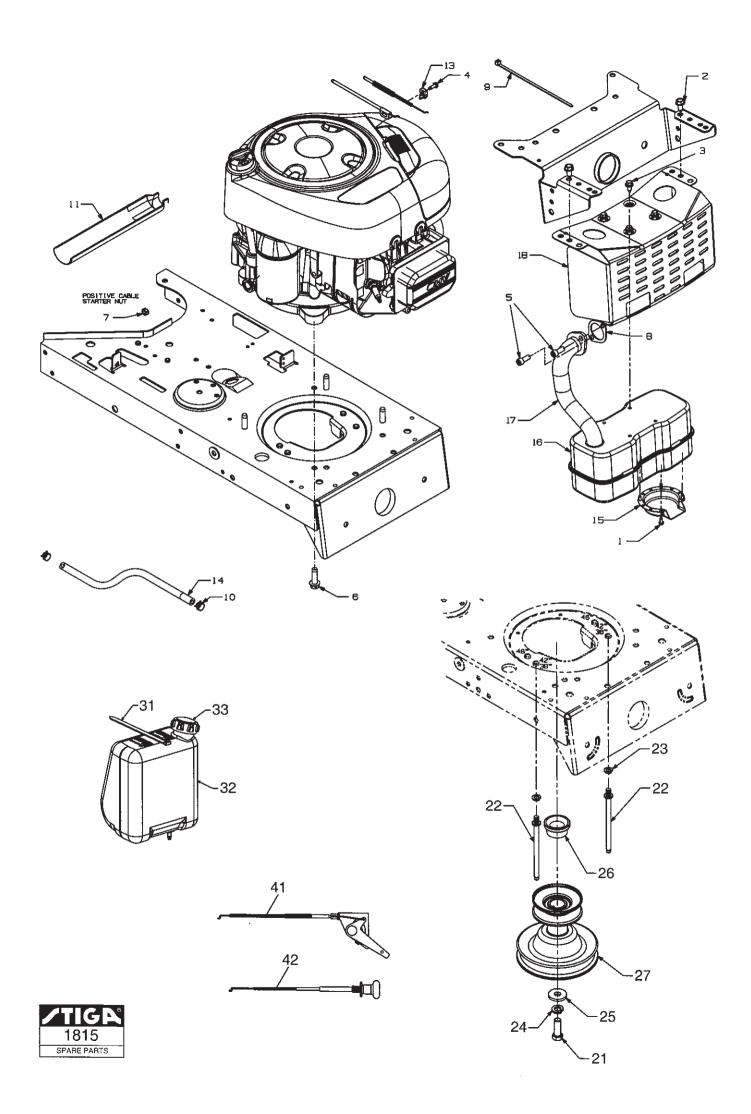


Issu		åva Bildnr ie Picture No 5-13 1818		SD 12,5/96 REGLAGE	Sida Page 12					
	Pos. Fig.	POS.		Antal/Quantity		Art nr Part No	Benämning	Description	Description Sats Anmärkning Kit Notes	
××××××××××××××××××××××××××××××××××××××	1 3 4 5 6 7 8 9 10 11 12 13 14 15 16 17	2571 1 1 1 1 1 1 1 1 1 1 1 1 1				1132-2062-01 1132-2081-01 1132-2120-01 1132-2141-01 1132-2181-01 1132-2194-01 1132-2227-01 1132-2226-01 1132-2226-01 1132-2008-01 1132-2026-01 9988-3619-16 9743-3621-32 1132-2097-01 1132-2133-01	LänkSaxpinne	Ferrule Cotter pin		



/TIG A

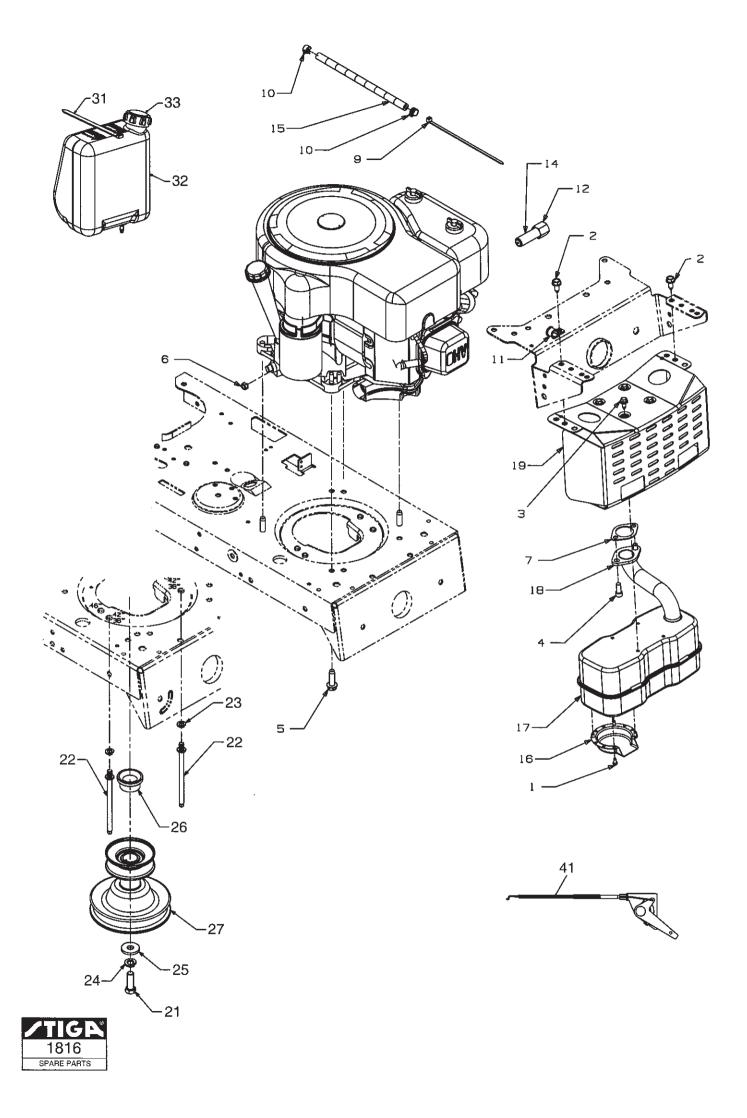
		Jalaio	9			RIDERS/TRACTURS						
	Utgåva Bildnr Issue Picture No				40	SD 12,5/96 ELSYSTEM		2,5/96 SYSTEM		Sida Page		
	2005	- 13	18	14		14						
	Pos. Antal/Quantity			,	Art nr Benämning Description		Description	Sats	Anmärkning			
	Fig.					Part No			Kit	Notes		
		2571										
** ********	1 1 2 3 4 5 6 7 8 8 9 10 21 22 23 A 24	1 2 2 2 1 1 1 2 1 1 1 2 1 1 1 2 1 1 1 2 1 1 1 2 1 1 1 2 1 1 1 2 2 1 1 1 2 2 1 1 1 2 1 1 1 2 1 1 1 2 1 1 1 2 1 1 1 1 2 1 1 1 1 2 1 1 1 1 1 2 1				1132-2239-01 9400-0293-01 1132-2092-01 1132-2093-01 1132-2093-01 1132-2093-01 1132-2093-01 1132-2091-01 1132-2091-01 1132-2017-01 1132-2018-01 1132-2017-01 1132-2086-01 1132-2088-01 1132-2239-01	Glödlampa Lampsockel Solenoid Brytare	Ignition switch assy Ignition key Bulb				







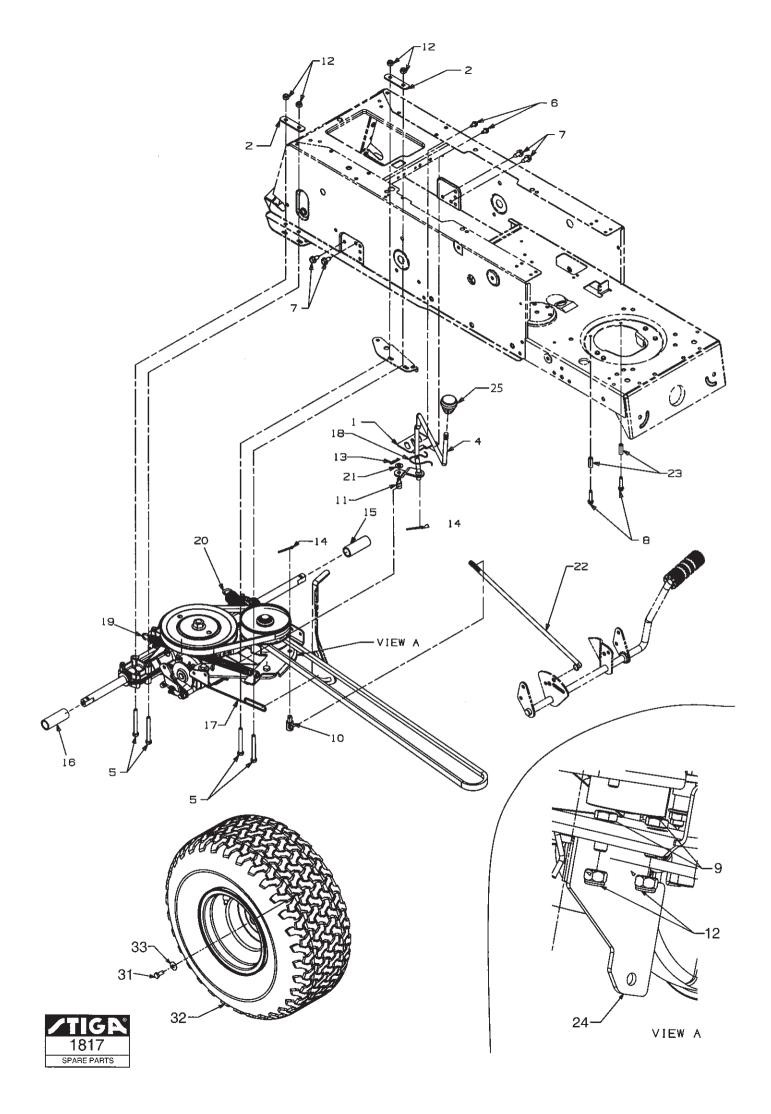
_			940			RIDERS/TRACTORS						
	Utgå Issue 2005	e Picture No		sue Picture No MOTOR ENGINE (Brings & Stratton) (Brings & Stratton)								Sida Page 16
	Pos. Fig.	Ani	tal/Qu	antity		Art nr Part No	Benämning	Description	Sats Kit	Anmärkning Notes		
		2571										
xxxx xx xxxx x xxxxxxxx	$1 \\ 2 \\ 3 \\ 4 \\ 5 \\ 6 \\ 7 \\ 8 \\ 9 \\ 10 \\ 11 \\ 13 \\ 14 \\ 15 \\ 16 \\ 17 \\ 18 \\ 21 \\ 22 \\ 24 \\ 25 \\ 26 \\ 27 \\ 31 \\ 42 \\ 33 \\ 41 \\ 42 \\ 16 \\ 17 \\ 18 \\ 21 \\ 22 \\ 33 \\ 41 \\ 42 \\ 16 \\ 17 \\ 18 \\ 21 \\ 22 \\ 33 \\ 41 \\ 42 \\ 16 \\ 17 \\ 18 \\ 21 \\ 22 \\ 33 \\ 41 \\ 42 \\ 16 \\ 17 \\ 18 \\ 21 \\ 22 \\ 33 \\ 41 \\ 42 \\ 16 \\ 17 \\ 18 \\ 21 \\ 22 \\ 33 \\ 41 \\ 42 \\ 16 \\ 17 \\ 18 \\ 21 \\ 22 \\ 33 \\ 41 \\ 42 \\ 16 \\ 17 \\ 18 \\ 21 \\ 22 \\ 33 \\ 41 \\ 42 \\ 16 \\ 17 \\ 18 \\ 21 \\ 22 \\ 33 \\ 41 \\ 42 \\ 16 \\ 17 \\ 18 \\ 21 \\ 22 \\ 33 \\ 41 \\ 42 \\ 10 \\ 10 \\ 10 \\ 10 \\ 10 \\ 10 \\ 10 \\ 1$	4 2 4 1 1 1 1 1 1 1 1 1 1 1 1 1 1 1 1 1				1811-2023-01 1132-2045-01 1132-2048-01 9931-3619-16 9955-3732-12 9795-3531-02 1134-0433-00 9579-0008-00 1132-2096-01 1132-2118-01 213146 1132-2202-01 1132-2204-01 1132-2208-01 1132-2208-01 1132-2238-01 9683-0045-02 9683-0045-02 1132-2142-01 1132-2200-01 1132-2203-01 1132-2203-01 1132-2203-01 1132-2205-01 1132-2205-01 1132-2205-01	Buntband Bränsletank	Muffler heat shield Screw Belt keeper pin Lock washer Washer Spacer Engine belt pulley Cable tie Fuel tank Fuel tank cap Throttle cable				



Reservdelskatalog	
Parts Catalogue	



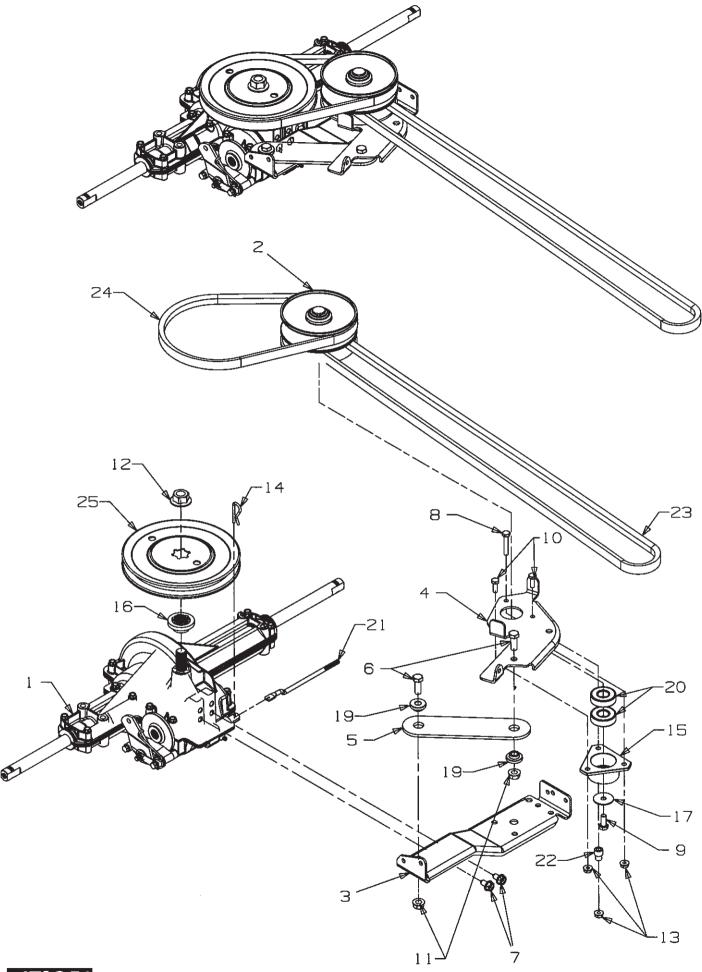
1	ans	Jatalo	gue				RS/TRACTORS			
	Issue	Itgåva Bildnr ssue Picture No 005-13 1816			Picture No MOTOR ENGINE (Tecumseb) (Tecumseb)					
	Pos. Fig.	Ant 2571	tal/Qu	iantity		Art nr Part No	Benämning	Description	Sats Kit	Anmärkning Notes
××× ××××××× × ×××××××	1 2 3 4 5 6 7 9 10 11 12 14 15 16 17 18 19 21 22 23 24 25 26 27 31 32 33 41	4 2 4 2 4 1 1 1 1 1 1 1 1 1 1 1 1 1 1 1				1811-2023-01 1132-2045-01 9931-3619-16 9955-3732-12 9795-3531-02 1134-0433-00 9579-0008-00 1132-2096-01 1132-2153-01 1132-2153-01 1132-2204-01 1132-2204-01 1132-2204-01 1132-2207-01 1132-2238-01 9987-5332-16 1132-2056-01 9683-0030-02 9683-0030-02 9683-0030-02 1132-22142-01 1132-2203-01 1132-2203-01 1132-2203-01 1132-2203-01 1132-2205-01	Oljeavtappningsplugg Oljeavtappningrör Bränsleslang Deflektor Ljuddämpare Avgasrör Ljuddämparskydd Skruv Remstyrning Låsbricka Bricka	Screw		







1	ansi	Jatalo	gue			RIDERS/TRACTORS						
	Utgå Issue 2005	ue Picture No										Sida Page 20
				1					20			
	Pos. Fig.	Ant	al/Qu	antity	Art nr Part No	Benämning	Description	Sats Kit	Anmärkning Notes			
		2571]									
××× ××× ×× ×××××××××××××××××××××××××××	1 2 4 5 6 7 8 9 10 11 12 13 14 15 16 17 18 19 20 21 22 32 4 25 31 32 B 32 C 33 32 B 32 C	1			$\begin{array}{c} 1132 - 2007 - 01 \\ 1132 - 2022 - 01 \\ 9988 - 3670 - 12 \\ 1132 - 2038 - 01 \\ 1811 - 2023 - 01 \\ 1811 - 2024 - 01 \\ 9988 - 3619 - 16 \\ 1132 - 2054 - 01 \\ 1132 - 2055 - 01 \\ 9743 - 3621 - 32 \\ 9599 - 0036 - 02 \\ 9599 - 0036 - 02 \\ 9599 - 0036 - 02 \\ 9599 - 0070 - 02 \\ 1132 - 2112 - 01 \\ 1132 - 2112 - 01 \\ 1132 - 2121 - 01 \\ 1132 - 2124 - 01 \\ 1132 - 2124 - 01 \\ 1132 - 2126 - 01 \\ 1132 - 2126 - 01 \\ 1132 - 2139 - 01 \\ 1132 - 2139 - 01 \\ 1132 - 2139 - 01 \\ 1132 - 2139 - 01 \\ 1132 - 2139 - 01 \\ 1132 - 2237 - 01 \\ 1132 - 2079 - 01 \\ 9987 - 5119 - 16 \\ 1132 - 2243 - 01 \\ 1132 - 2240 - 01 \\ 9545 - 0500 - 00 \\ \end{array}$	Dragfjäder Dragfjäder Bricka Reglagestång Distans Plåt Reglageknopp Skruv Hjul kpl Däck Fålg	Rim Vallve		20 x 8.00 - 8			

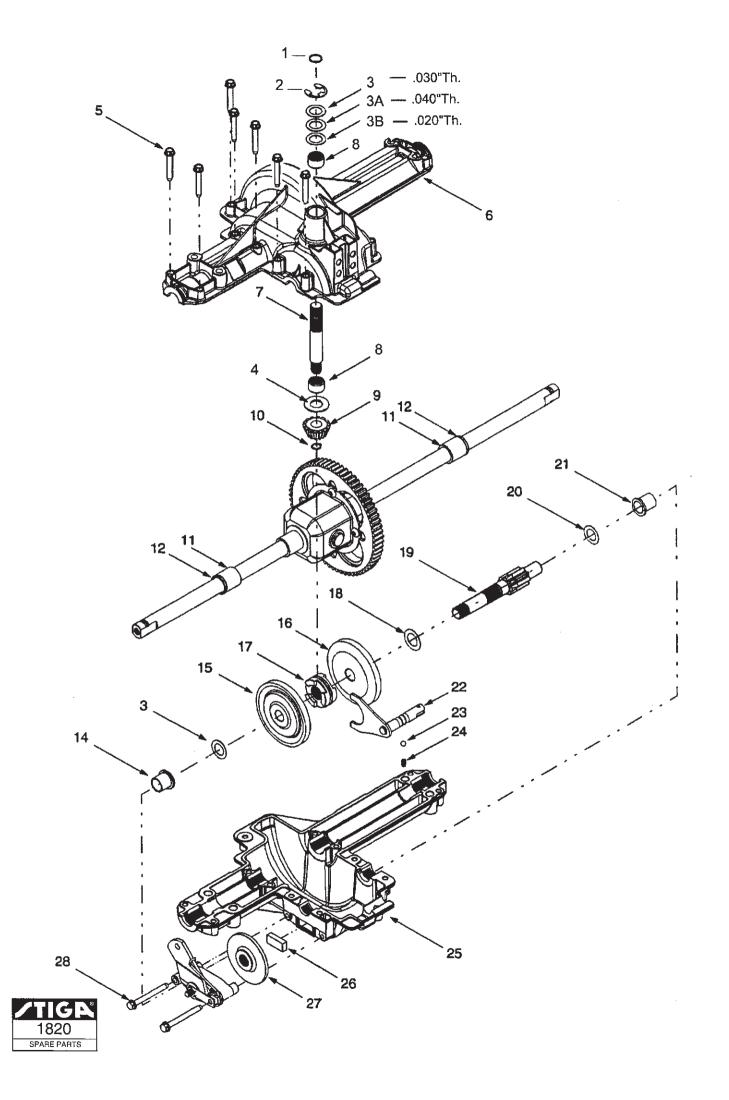






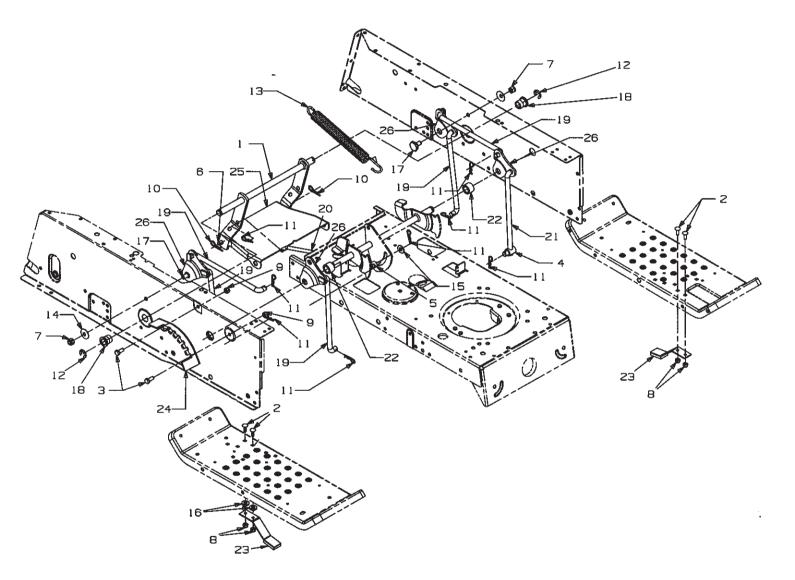


						RIDERS/IRACIORS					
	-	Utgåva Bildnr Issue Picture No			No	SD 12,5/96 TRANSMISSI		2,5/96 NSMISSION		Sida Page	
	2005	2005-13 1819							22		
	Pos. Fig.	Ant	tal/Qu	uantity	•	Art nr Part No	Benämning		Description	Sats Kit	Anmärkning Notes
		2571									
xxxx xx x xxxx xxxxx	1 2 3 4 5 6 7 8 9 10 11 12 3 4 5 6 7 8 9 10 11 12 3 4 15 16 17 9 20 21 22 3 24 25	1 1 1 1 1 2 2 1 3 1 1 1 1 2 2 1 3 1 1 1 1				1132-2023-01 1132-2032-01 1132-2033-01 1132-2034-01 9988-3725-16 1132-2039-01 1132-2040-01 9987-5119-16 9988-3519-16 1132-2061-01 9743-3521-32 1132-2064-01 1132-2075-01 1132-2149-01 1132-2158-01 9549-0019-00 1132-2185-01 1132-2195-01 1132-2210-01 1132-2210-01	Transaxel kpl Remskiva Tvärstag Remskivsfäste Länkarm Skruv Skr		Transaxle assy Belt pulley Torque bracket Speed bracket Screw		





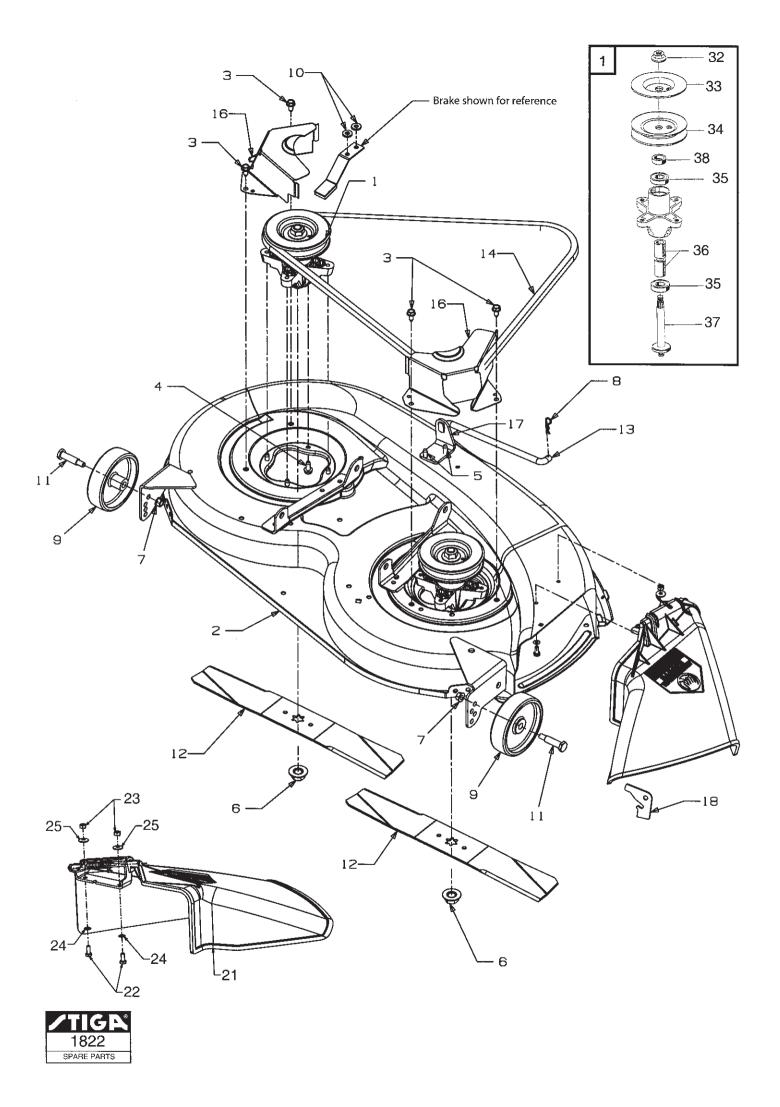
Г	ans c	Catalog	gue		RIDERS/TRACTORS						
	Utgå Issue	sue Picture No			Picture No TRANSAXEL TRANSAXLE						
	2000-10 1020			3 1820							
	Pos. Fig.	Ant	al/Quantit	y	Art nr Part No	Benämning	Description	Sats Kit	Anmärkning Notes		
		2571									
*******************	0 1 2 3 3 4 5 6 7 8 9 10 11 12 14 15 16 17 18 9 20 21 22 23 24 25 26 27 28	$\begin{array}{c}1\\1\\1\\1\\1\\1\\1\\2\\2\\1\\1\\1\\1\\1\\1\\1\\1\\1\\1\\1$			$\begin{array}{c} 1132 - 2128 - 01 \\ 1132 - 2068 - 01 \\ 1132 - 2145 - 01 \\ 1132 - 2145 - 01 \\ 1132 - 2145 - 01 \\ 1132 - 2145 - 01 \\ 1132 - 2070 - 01 \\ 1132 - 2050 - 01 \\ 1132 - 2057 - 01 \\ 1132 - 2057 - 01 \\ 1132 - 2072 - 01 \\ 1132 - 2072 - 01 \\ 1132 - 2072 - 01 \\ 1132 - 2072 - 01 \\ 1132 - 2070 - 01 \\ 1132 - 2070 - 01 \\ 1132 - 2070 - 01 \\ 1132 - 2071 - 01 \\ 1132 - 2074 - 01 \\ 1132 - 2074 - 01 \\ 1132 - 2053 - 01 \\ 1132 - 2151 - 01 \\ 1132 - 2151 - 01 \\ 1132 - 2151 - 01 \\ 1132 - 2153 - 01 \\ 1132 - 2168 - 01 \\ 1132 - 2013 - 01 \\ 1132 - 2173 - 01 \\ 1132 - 2130 - 01 \\ \end{array}$	Drev Låsring Lagerhylsa Tätning Flänslager Drev Drev Kopplingshylsa Planbricka Drivaxel Bricka Flänslager Regleraxel Kula Tryckfjäder Hus- nedre Bromsbelägg Bromsskiva	Ring		0.030" 0.020" 14T 42T 42T		







Paris Catalogue											RIDERS/TRACTORS			
	Utgåva Bildnr Issue Picture No									SD 12,5/96 SD 12,5/96 AGGREGATSUPPHÄNGNING MOWER DECK SUSPENSION				Sida Page
	2005-13 1821			2005-13 1821										26
-	⊃os. =ig.	Ant	tal/Qu	lantity	,	Art nr Part No	Benämning		Description	Sats Kit	Anmärkning Notes			
xx xxx xxxxxxxxxxxxxxxxxxxxxxxxxxxxxxx	$\begin{array}{c}1\\2\\3\\4\\5\\6\\7\\8\\9\\10\\11\\12\\13\\14\\15\\16\\17\\18\\19\\20\\21\\22\\32\\4\\25\\26\end{array}$	2571 1 4 2 1 2 2 4 2 2 8 2 1 2 2 2 8 2 1 2 2 5 1 1 2 2 4 2 2 8 2 1 2 2 5 1 1 2 2 4 2 2 8 2 1 2 2 5 1 1 2 2 4 2 2 8 2 1 2 1 2 2 5 1 1 2 2 4 2 2 5 1 1 2 2 2 5 1 1 2 2 2 5 1 1 2 2 2 5 1 1 2 2 2 5 1 1 2 2 2 5 1 1 2 2 2 5 1 1 2 2 2 5 1 1 2 2 2 5 1 1 2 2 5 1 1 2 2 2 5 1 1 2 2 2 5 1 1 2 2 5 1 1 2 2 2 5 1 1 2 2 2 5 1 1 2 2 5 1 1 2 2 5 1 1 2 2 2 5 1 1 2 2 1 2 2 5 1 1 2 2 1 1 2 2 1 1 2 2 1 1 2 2 1 1 2 2 1 1 2 2 1 1 2 2 1 1 2 2 1 1 2 2 1 1 2 2 1 1 4 2 2 1 1 2 2 1 1 4 2 2 1 1 2 2 1 1 4 3 2 1 1 4 3 5 1 1 2 2 1 1 2 2 1 1 4 3 5 1 5 1 1 2 2 1 1 1 4 - - - - - - - - - - - - -				1132-2042-01 9988-3619-16 1132-2052-01 1132-2058-01 9743-3721-32 9743-3521-32 9743-3621-32 9743-3621-32 1132-2065-01 1132-2065-01 1132-2136-01 1132-2137-01 1132-2152-01 1132-2157-01 1132-2179-01 1132-2179-01 1132-2184-01 1132-2184-01 1132-2191-01 1132-2216-01 1132-2230-01 1132-2235-01	Länk Bult Mutter Mutter Låsnål Låsnål Låsring Dragfjäder Bricka Bricka Bricka Ansatsbult Flänslager Upphängningslänk Aggr.urkopplingsstång	J	Stabilizer shaft Carriage bolt Screw Ferrule Bolt Nut Nut Nut Hair pin Hair pin Lock ring Extension spring Bell washer Washer Washer Shoulder bolt Flange bushing Deck hanger link Deck disengagem. rod Deck hanger link Spacer. Blade brake Lift index bracket Deck stabilizer brkt. Lift link					





Pans	Catalo	gue		RIDERS/TRACTORS					
Iss	åva ue)5-13	Bildnr Picture No 1822	SD 12,5/96 KLIPPAGGRE	Sida Page 28					
Pos Fig		tal/Quantity	Art nr Part No	Benämning	Description	Sats Kit	Anmärkning Notes		
X 1 X 2 X 3 X 4 X 5 X 6 Y 7 X 8 Y 10 X 12 X 12 X 12 X 12 X 12 X 12 X 12 X 12	2 1 1 2 2 2 2 1 1 1 1 2 2 1		$\begin{array}{c} 1132 - 2035 - 01 \\ 1811 - 2023 - 01 \\ 1132 - 2049 - 01 \\ 1132 - 2051 - 01 \\ 1132 - 2060 - 01 \\ 1132 - 2065 - 01 \\ 1132 - 2065 - 01 \\ 1132 - 2152 - 01 \\ 1132 - 2152 - 01 \\ 1132 - 2152 - 01 \\ 1132 - 2174 - 01 \\ 1132 - 2271 - 01 \\ 1132 - 2271 - 01 \\ 1132 - 2232 - 01 \\ 1132 - 2232 - 01 \\ 1132 - 2233 - 01 \\ 1132 - 2233 - 01 \\ 1132 - 2143 - 01 \\ 1132 - 2143 - 01 \\ 1132 - 2019 - 01 \\ 1132 - 2019 - 01 \\ 1132 - 2099 - 01 \\ 1132 - 2099 - 01 \\ 1132 - 2099 - 01 \\ 1132 - 2091 - 01 \\ 1132 - 2241 - 01 \\ 1132 - 2241 - 01 \\ 1132 - 2241 - 01 \\ 1132 - 2214 - 01 \\ 1132 - 2201 - 01 \\ 1132 - 201 - 01 \\ 1132 - 01 \\ 1132 - 01 \\ 1132 -$	Mutter Mutter Låsnål Stödhjul Bricka Ansatsskruv Kniv (high lift) Upphängningslänk Drivrem Remskydd Fäste Utkaststopp Utkastskärm Skruv Mutter	Screw		Inkl. pos 32 - 38 Standard Tillbehör/accessory		