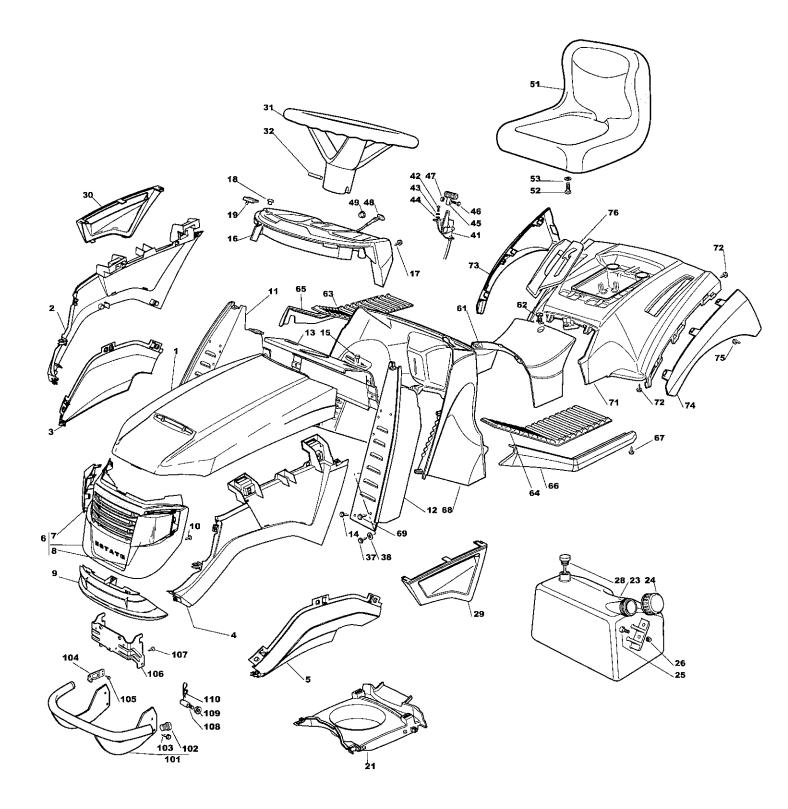
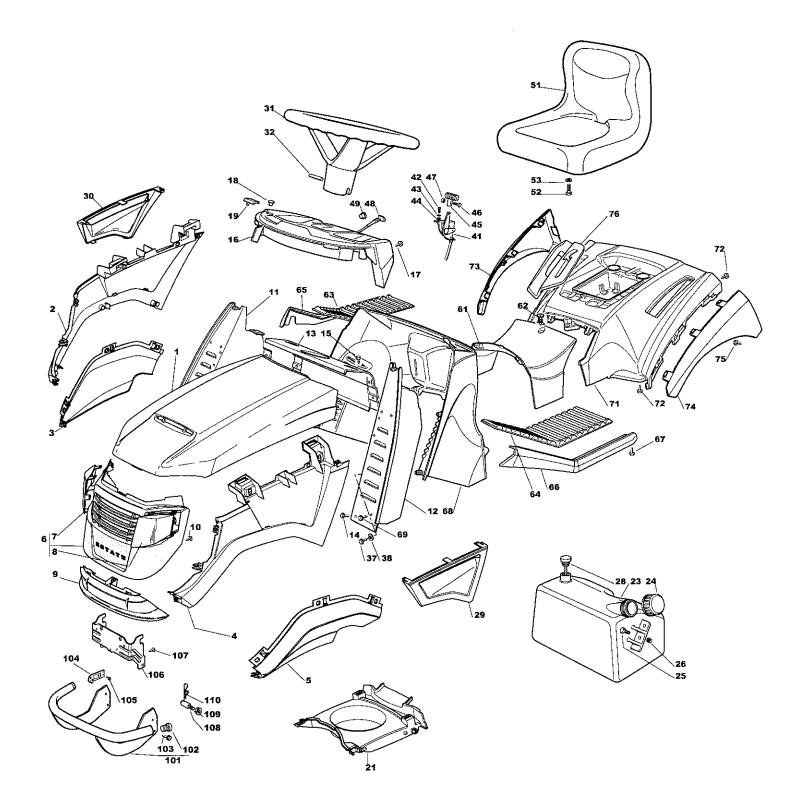
Genuine Spare Parts







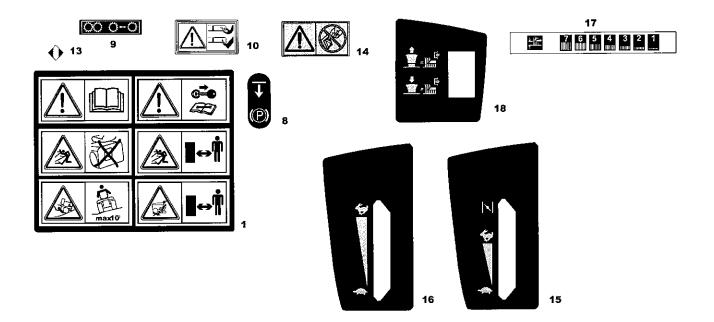
Utgå Issu 2006	e	Pi	ldnr cture No 80	ESTATE ROYA ESTATE PRO KAROSS	ESTATE PRO ESTATE PRO				
Pos. Fig.	Ar	ntal/Q	uantity	Art nr Part No	Benämning	Description	Sats Kit	Anmärkning Notes	
ı ıg.	2558 2559						, cit	110100	
1	1	1		1136-2072-01	Motorhuv- övre, gul	Engine hood- upper, ye			
2 3	1	1		1136-2101-01	Huv- övre hö, gul	Hood- upper RH, yellow			
3 4	1	1		1136-2106-01	Huv- undre hö, grå Huv- övre vä, gul	Hood- lower RH, grey Hood- upper LH, yellow			
5	1	1		1136-2105-01	Huv- undre vä, grå	Hood-lower LH, grey			
6	1	1		1136-2176-01	Huv- främre, grå	Hood- front, grey		Inkl. pos 7 - 8	
7		1		1136-2124-01	• Skydd, hö	• Grill, RH			
8 9	1	1			• Skýdd, vä	e Grill, LH			
9 10	6	۱ 6		1136-2071-01	Huv- främre undre, grå Skruv	Hood- front lower, gre			
11	1	1		1136-0535-01	Stöd-hö	Dashboard support- RH			
12	1	1		1136-0534-01	Stöd- vä	Dashboard support- LH			
13	1	1		1136-1497-01	Panelstöd- mittre	Support- centre			
14 15	2	2 4		9848-8013-16	Skruv	Screw			
15 16	4	4		9040-8013-16	Skruv Instrumentpanel	Screw Dashboard			
17	4	4			Skruv	Screw			
18	2	2		1136-0872-01	Plugg	Plug			
19	2	2		1136-0179-01	Huvskydd	Grommet			
21	1	1			Kåpa	Conveyor			
23 24		1		1136-0924-01	Bränsletank Tanklock	Fuel tank Tank cap			
25	2	2		1136-2052-01	Skruv	Screw			
26	2	2		1136-2047-01	Mutter	Nut			
28	1	1			Bränslemätare	Fuel level indicator			
29	1	1		1136-2103-01	Kåpa, vä	Cover, LH			
30 31	1	1			Kåpa, hö	Cover, KH			
32	1	1		9595-0272-00	Ratt	Steering wheel			
37	2	2			Skruv	Screw			
38	2	2		9699-0035-02	Planbricka	Flat washer			
41	1				Gasreglage	Throttle control			
41		1			Gasreglage	Throttle control		Kohler 20-22 HP	
42 43	2 2	2			Skruv Bricka	Screw Washer			
44	2	2			Bricka	Washer			
45	1	1		1136-0192-01	Knopp	Handle			
46	1	1		9865-0412-16	Skruv	Screw			
47	1	1			Mutter	Nut		Kohlar DO DO UD	
48 49	1	1			Choke Plugg	Starter drive		Kohler 20-22 HP	
49 51		1		1136-0316-01	Sits	Seat			
52	4	4			Skruv	Screw			
53	4	4		9683-0030-02	Låsbricka	Lock washer			
61	1	1		1136-2091-01	Кåра	Cover			
62 63	1	1			Stift	Pivot			
юз 64				1136-2087-01	Fotstegsskydd- hö Fotstegsskydd- vä	Footboard cover- RH Footboard cover- LH			
65	1	i		1136-2136-01	Profil- hö	Profile- RH			
66	1	1		1136-2137-01	Profil- vä	Profile- LH			
67	6	6	1		Skruv	Screw			
68 60	1 7	1			Stöd	Dashboard support			
69 71	1	- 4			Skruv Hjulkåpa	Screw Wheel cover	••		
72	4	4			Skruv	Screw			
73	1	- i		1136-2080-01	Hjulkåpa- hö	Wheel cover- RH			
74	1	1		1136-2079-01	Hjulkåpa- vä	Wheel cover- LH			
75 70	2	2			Skruv	Screw			
76 101	1	1			Kåpa	Cover		Inkl. pog 100	
101 102	1	1		1136-2190-01	Ljuddämparskydd • Plugg	Muffler protection	••	Inkl. pos 102	
103	4	4		9847-8216-16	Skruv	Screw	::		
104	2	2			Huvfäste	Hood plate		1	





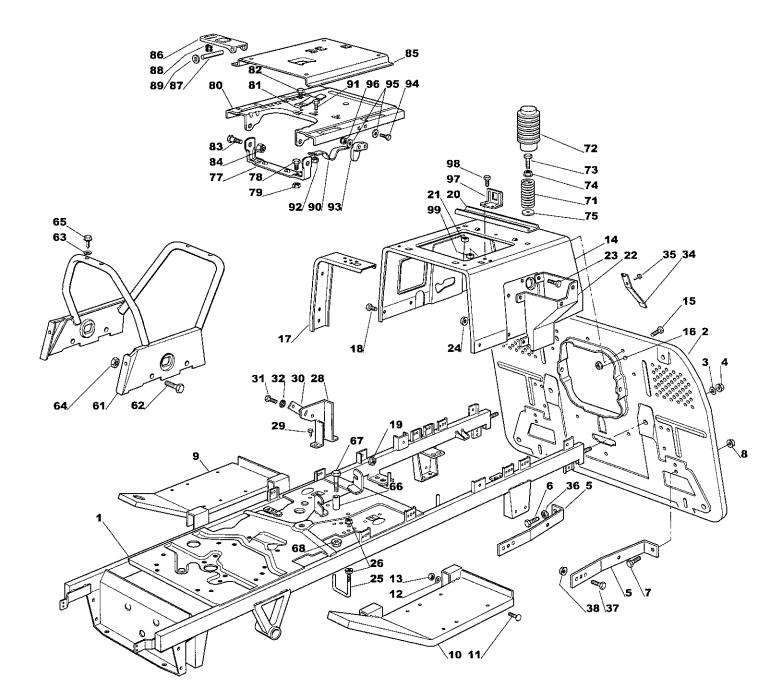


Utgå Issu 2006			dnr cture No 80	ESTATE ROYA ESTATE PRO KAROSS	AL	ESTATE ROYAL ESTATE PRO BODY WORK		Sida Page 132
Pos. Fig.	2558	2561	uantity	Art nr Part No	Benämning	Description	Sat Kit	s Anmärkning Notes
105 106 107 108 109 110	2558 2559 4 1 5 2 2 2 2	2561 2562 4 1 5 2 2 2 2		1136-2142-01 1136-0816-01 1136-2127-01 9739-0831-22	Skruv Huvstöd Skruv Axel Mutter Låsnål	Hood support Screw Pin Nut		





Utgåva Issue 2006-13	Bildnr Picture No 2081	ESTATE ROYA ESTATE PRO DEKALER	E	STATE ROYAL STATE PRO ABELS		Sida Page 134
Pos' Fig.	ntal/Quantity	Art nr Part No	Benämning	Description	Sats Kit	Anmärkning Notes
255 255	2561 2562					
1 8 9 10 13 14 15 16 17 18 99 99 99 99 99 99 99 99 99 9		1136-0038-01 1136-0030-01 1136-0021-01 1136-1218-01 1136-1635-01 1136-2057-01 1136-2058-01 1136-2058-01 1136-2055-01 1136-1451-01 1136-1453-01 1136-2198-01 1136-2199-01 1136-2200-01	Dekal Dekal Dekal Dekal Dekal Dekal Dekal Dekal	Label		Ø 55 mm 140 x 33 mm Ej ill/not ill. Ej ill/not ill. Ej ill/not ill.



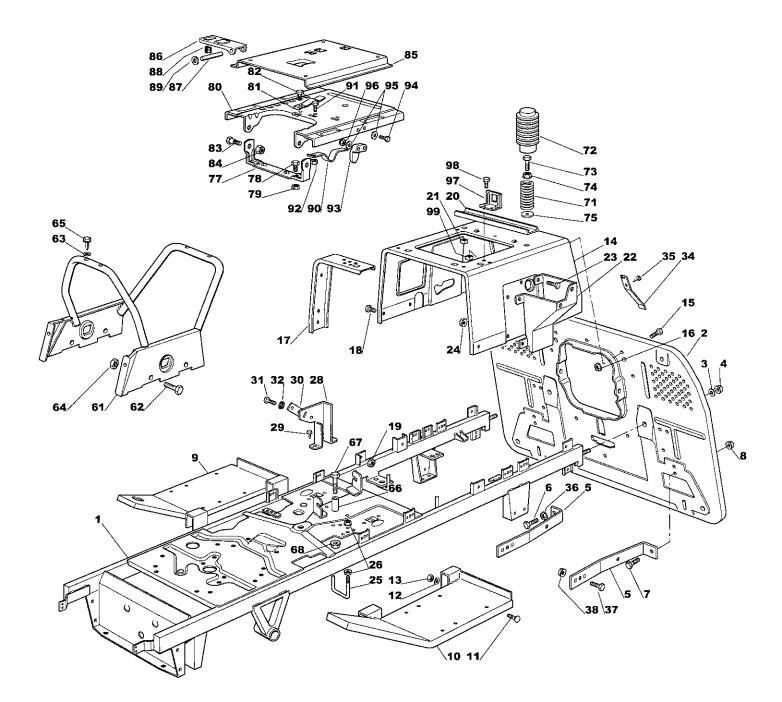


Reservdelskatalog Parts Catalogue





	Utgå Issue 2006	Э	Bild Pic 123	ture No	ESTATE ROYA ESTATE PRO CHASSI		ATE ROYAL ATE PRO SSIS	<u>. </u>	Sida Page 136
-	Pos. Fig.	2558 2559 2561	al/Qu 2559 - 11 2561 - 11	antity	Art nr Part No	Benämning	Description	Sats Kit	Anmärkning Notes
x	1 2 2 3 4 5 6 7 8 9 10 11 2 3 4 5 6 7 8 9 10 11 2 3 4 5 6 7 8 9 10 11 2 3 4 5 6 7 8 9 10 11 2 3 4 5 6 7 8 9 10 11 12 12 3 4 5 6 7 8 9 10 11 12 12 13 14 5 16 7 10 10 11 10 10 10 10 10 10 10 10 10 10	1 2 2 2 1 1 2 1 1 4 4 4 1 5 5 2 6 6	1 1 2 2 2 1 1 2 1 1 4 4 4 1 5 5 2 6 6		$\begin{array}{c} 1136-0514-01\\ 1136-2178-01\\ 9683-0040-02\\ 9799-1031-02\\ 1136-0328-01\\ 9997-0835-12\\ 9997-0835-12\\ 9997-0820-16\\ 9739-0831-22\\ 1136-0511-01\\ 1136-0512-01\\ 9898-0645-12\\ 9699-0060-02\\ 9747-0631-02\\ 1136-0338-01\\ 9997-0616-16\\ 9739-0631-22\\ 1136-0303-01\\ 9997-0616-16\\ 9739-0631-22\\ \end{array}$	Ram	Frame Plate- rear Plate- rear Lock washer Nut Reinforcement Screw Nut Footboard support- RH Footboard support- LH Screw Flat washer Lock nut Seat support Screw Nut Reinforcement Screw Nut Nut Nut		Electric tömning/dump
X X	20 21 22 22 24 26 28 29 31 24 35 36 73 81 22 22 24 26 28 29 31 24 35 36 73 81 22 34 35 67 81 22 34 56 67 81 72 73 45 77 80 81 82 84 85 86 78 81 22 34 57 81 22 34 56 67 81 72 73 74 57 77 80 81 82 83 84 85 86 78 81 82 84 85 86 78 81 82 84 85 86 78 81 82 84 85 86 77 81 72 77 77 77 80 81 82 88 88 88 88 88 88 88 88 88 88 88 88	01214412121221111221444441111222221221112211112211112	01214412121221112214444111222221221112211112		$\begin{array}{c} 1136-0304-01\\ 1136-0339-01\\ 9997-0616-16\\ 9739-0631-22\\ 1136-0267-01\\ 9739-0631-22\\ 1136-0340-01\\ 9739-0631-22\\ 1136-0340-01\\ 9848-8013-16\\ 1136-0407-01\\ 1136-1214-01\\ 9683-0005-02\\ 1136-0220-01\\ 9847-8009-16\\ 9799-0831-02\\ 9997-0820-16\\ 9739-0831-22\\ 1136-0524-01\\ 9997-0816-16\\ 9699-0035-02\\ 9739-0831-22\\ 1136-0524-01\\ 9997-0816-16\\ 9699-0035-02\\ 9739-0831-22\\ 1136-014-01\\ 1136-0345-01\\ 9739-0831-22\\ 1136-0345-01\\ 9739-0831-22\\ 1136-0345-01\\ 9739-0831-22\\ 1136-0345-01\\ 9739-0831-22\\ 1136-0345-01\\ 9739-0831-22\\ 1136-0345-01\\ 9739-0831-22\\ 1136-0345-01\\ 9739-0831-22\\ 1136-0345-01\\ 9977-0816-16\\ 9739-0831-22\\ 1136-0343-01\\ 1136-0343-01\\ 1136-0343-01\\ 1136-0342-01\\ 1136-0342-01\\ 1136-0342-01\\ 1136-0224-01\\ 1136-020-01\\ 1136-024-01\\ $	Förstärkning	Reinforcement Square nut		

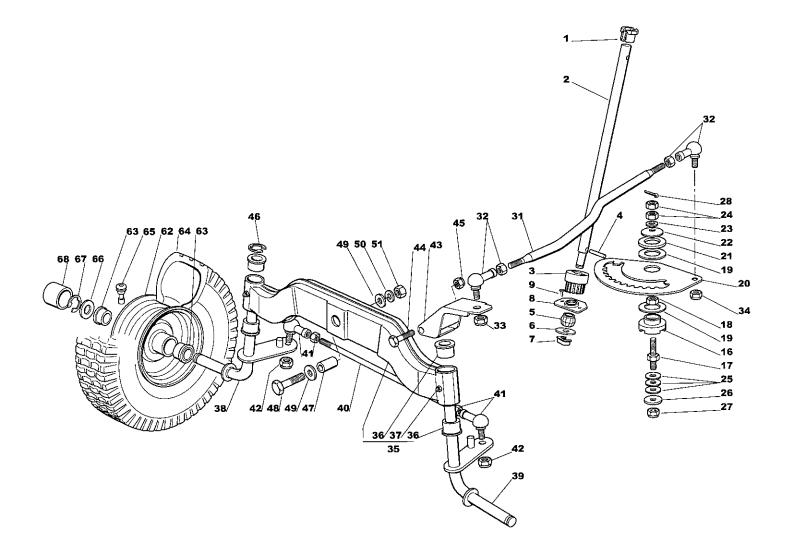






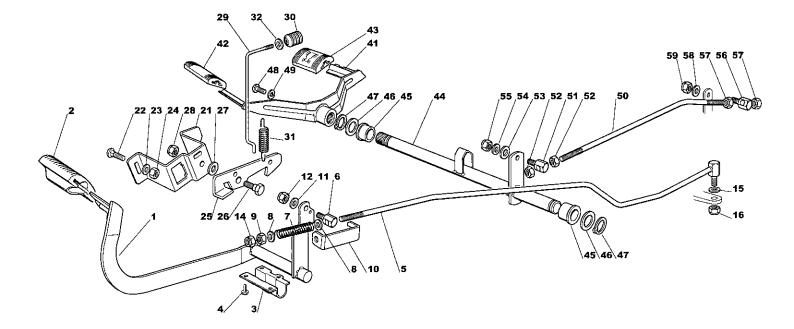


Ugstva Isaue Bidsy Picture No. ESTATE PROVAL ESTATE PRO CHASSI ESTATE PRO ESTATE PRO CHASSIS Sida Page 138 Pos. Anta/Ouentity 2521 JSB1 Art nr Part No. Part No. Benämning Description Sats Antraitkning Notes 90 1 1 1136-881-01 Fider	Parts Catalogue			ERS/TRACTORS		
Fig. 2558 2559 2559 2561 2611 2611 2611	Issue Picture No	ESTATE PRO	ESTA	TE PRO		Page
91 1 1 9997-0512-16 Skruv Screw Nut 92 1 1 9747-0531-02 Mutter Nut Nut 93 1 1 1136-1227-01 Kam Cam Screw 94 2 2 1136-0819-01 Skruv Screw Screw 95 4 4 9699-0024-02 Planbricka Flat washer Nut 96 2 2 1136-0925-01 Witter Nut Nut 97 1 1 1136-0925-01 Vinkelfäste Angle bracket Screw 98 2 2 9848-8013-16 Skruv Screw Screw	Fig. 2558 2559 2559 -11 2561 2561		lenämning			
	90 1 1 91 1 1 92 1 1 93 1 1 94 2 2 95 4 4 96 2 2 97 1 1 98 2 2	9997-0512-16 SH 9747-0531-02 M 1136-1227-01 Ka 1136-0819-01 SH 9699-0024-02 PI 1136-1212-01 M 1136-0925-01 Vi 9848-8013-16 SH	kruv tutter am kruv kruv lanbricka tutter inkelfäste kruv	Screw Nut Cam Screw Flat washer Nut Angle bracket Screw	··· ·· ·· ··	





Utgåva Issue 2006- 13	Bildnr Picture No 1239D	ESTATE ROYA ESTATE PRO STYRNING	ES	TATE ROYAL TATE PRO EERING		Sida Page 140	
Pos. Ant Fig. 2558 2559 2561	tal/Quantity	– Art nr Part No	Benämning	Description	Sats Kit	Anmärkning Notes	
$\begin{array}{c ccccccccccccccccccccccccccccccccccc$		$\begin{array}{c} 1136-1472-01\\ 1136-0263-02\\ 9595-0262-00\\ 1136-1473-01\\ 9699-0037-02\\ 1136-0008-01\\ 1136-0128-01\\ 1136-0128-01\\ 1136-0128-01\\ 1136-0128-01\\ 1136-0246-01\\ 9799-1031-02\\ 1136-0310-01\\ 1136-0310-01\\ 1136-033-01\\ 9699-0035-02\\ 9799-1031-02\\ 1136-0087-01\\ 1136-0087-01\\ 1136-0087-01\\ 1136-0087-01\\ 1136-0087-01\\ 1136-0092-01\\ 9747-1031-02\\ 9599-0070-02\\ 1136-016-01\\ 1136-015-01\\ 9747-1031-02\\ 9599-0070-02\\ 1136-016-01\\ 1136-012-01\\ 9747-1031-02\\ 9747-1031-02\\ 9747-1031-02\\ 1136-0465-01\\ 1136-0465-01\\ 1136-0465-01\\ 1136-012-01\\ 9747-1031-02\\ 9747-1031-02\\ 9747-1031-02\\ 9747-1031-02\\ 9747-1031-02\\ 1136-0465-01\\ 1136-012-01\\ 9501-0500-00\\ 1136-1810-01\\ 1136-0345-01\\ 1136-0305-01\\ 9997-1680-12\\ 9699-0104-02\\ 9683-0065-02\\ 9799-1631-02\\ 1136-0454-01\\ 1136-0157-01\\ 1136-0157-01\\ 1136-0157-01\\ 1136-0305-01\\ 9545-0500-00\\ 1136-0305-01\\ 9652-0015-04 \end{array}$	Pinnbult Mutter Bricka Styrsektor Bricka Fjäderbricka Planbricka Mutter Bricka Bricka Låsmutter Saxsprint Styrstag Kulled Låsmutter Låsmutter	 Steering column		Inkl. pos 36, 37	

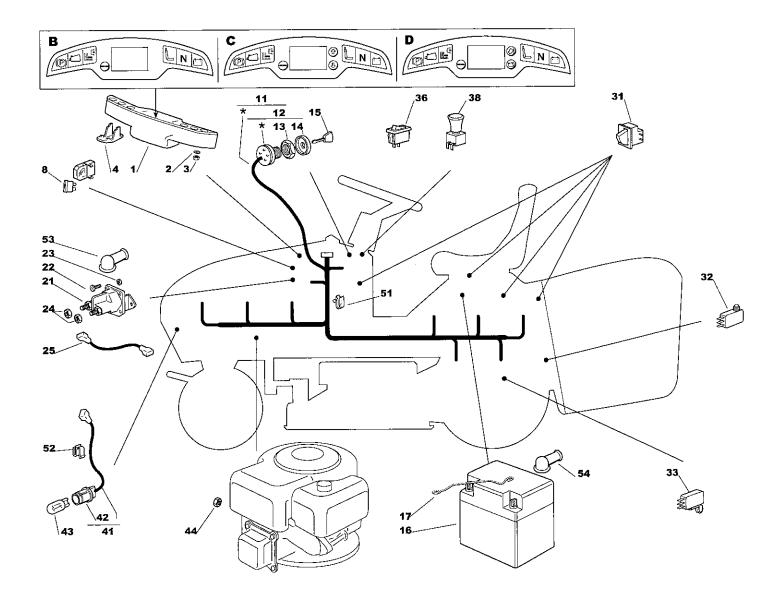




Reservdelskatalog	
Parts Catalogue	



	ogue		NIDE	RIDERS/TRACIOR			
Utgåva Issue 2006- 13	Bildnr Picture No 1240	ESTATE ROYA ESTATE PRO BROMSREGL DRIVREGLAG	AGE BI	STATE ROYAL STATE PRO RAKE CONTROL RIVE CONTROL		Sida Page 142	
Pos. An Fig. 2558 2559 2561 2562	tal/Quantity	_ Art nr Part No	Benämning	Description	Sats Kit	Anmärkning Notes	
$\begin{array}{cccccccccccccccccccccccccccccccccccc$		$\begin{array}{c} 1136-0151-01\\ 1136-0258-01\\ 9847-8016-16\\ 1136-0239-01\\ 1136-0239-01\\ 1136-0239-01\\ 1136-0218-01\\ 9699-0035-02\\ 9799-1031-02\\ 1136-0329-01\\ 9699-0090-02\\ 9747-0831-02\\ 9747-0831-02\\ 9747-0831-02\\ 9747-0831-02\\ 1136-0341-01\\ 9898-0620-16\\ 9699-0060-02\\ 9747-0631-02\\ 1136-0178-01\\ 1136-0178-01\\ 1136-0196-01\\ 1136-0196-01\\ 1136-0196-01\\ 1136-0196-01\\ 1136-0196-01\\ 1136-0196-01\\ 1136-0196-01\\ 1136-0196-01\\ 1136-0196-01\\ 1136-0196-01\\ 1136-0196-01\\ 1136-0196-01\\ 1136-0196-01\\ 1136-0196-01\\ 1136-0190-01\\ 9699-0018-02\\ 1136-0190-01\\ 9699-0018-02\\ 1136-0196-01\\ 1136-0196-01\\ 1136-0196-01\\ 1136-0196-01\\ 1136-0196-01\\ 1136-0196-01\\ 1136-0196-01\\ 1136-0190-01\\ 9699-0018-02\\ 1136-0196-01\\ 1136-0196-00\\ 1136-0196-00\\ 1136-0196-00\\ 1136-0196-00\\ 1136-0196-00\\ 1136-0196-00\\ 1136-0196-00\\ 1136-0196-00\\ 1136-0196-00\\ 1136-0196-00\\ 1136-0196-00\\ 1136-000-00\\ 1136-000-00\\ 1136-000-00\\ 1136-000-00\\ 1136-000-00\\ 1136-000-00\\ 1136-000-00\\ 1136-000-00\\ 116$	Bromspedal Pedalskydd Bygel Skruv Bromsstång Ledbult Fjäder Planbricka Mutter Bygel Planbricka Mutter Låsmutter Planbricka Mutter Skruv Planbricka Låsmutter Spärrhake Bult Bricka Mutter Stång Knopp Fjäder Bricka Drivpedal Pedalskydd- fram Pedalskydd- bak Pedalaxel Bussning Bricka Spårring Skruv Låsbricka Stag Ledbult Mutter Planbricka Stag Ledbult Mutter Planbricka Låsmutter Planbricka Låsmutter Planbricka Låsmutter Planbricka Låsmutter Planbricka Låsmutter	 Pedal cover Clamp Screw Brake rod Pivot bolt Spring Flat washer Nut Clamp Flat washer Lock nut Lock nut Lock nut Lock nut Support Screw Flat washer Lock nut Hook Bolt Washer Lock nut Rod Knob Spring Washer Drive pedal Pedal cover- front Pedal axle Bushing Washer Circlip Screw Lock washer Drive rod Pivot bolt Nut Flat washer Lock nut Pivot bolt Nut Flat washer Lock nut Pivot bolt Nut Flat washer 			



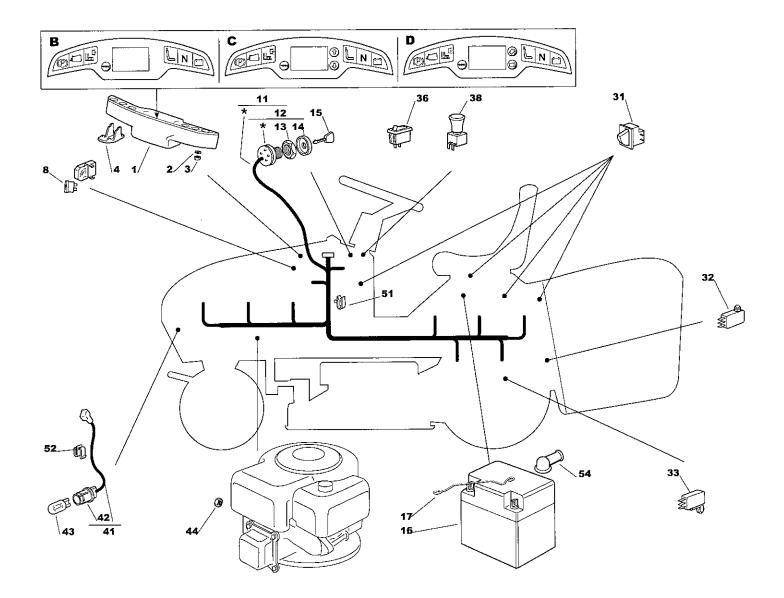


Reservdelskatalog	
Parts Catalogue	





	Utgå Issue 2006	Ð	Pi	Idnr cture 1 182	No	ESTATE ROYA ELUTRUSTNII (B&S, Kohler	NG EL.	ATE ROYAL EQUIPMENT S, Kohler 18)		Sida Page 144
	Pos. Fig.		tal/Qu 2559 - 11	uantity 2559 - 41	,	Art nr Part No	Benämning	Description	Sats Kit	Anmärkning Notes
x x x x x x x x x x x x x x x x x x x	$1 \\ 1 \\ 1 \\ 2 \\ 3 \\ 4 \\ 8 \\ 8 \\ 11 \\ 12 \\ 13 \\ 14 \\ 15 \\ 16 \\ 17 \\ 21 \\ 23 \\ 24 \\ 25 \\ 31 \\ 22 \\ 33 \\ 36 \\ 38 \\ 41 \\ 42 \\ 43 \\ 44 \\ 51 \\ 52 \\ 53 \\ 54 $	$ \begin{array}{c} 1\\ 2\\ 2\\ 1\\ 1\\ 1\\ 1\\ 1\\ 1\\ 1\\ 1\\ 2\\ 2\\ 1\\ 3\\ 1\\ 1\\ 1\\ 2\\ 1\\ 5\\ 1\\ 1\\ 1\\ 1\\ 1\\ 2\\ 2\\ 1\\ 5\\ 1\\ 1\\ 1\\ 1\\ 2\\ 2\\ 1\\ 5\\ 1\\ 1\\ 1\\ 1\\ 2\\ 2\\ 1\\ 5\\ 1\\ 1\\ 1\\ 1\\ 2\\ 2\\ 1\\ 5\\ 1\\ 1\\ 1\\ 1\\ 2\\ 2\\ 1\\ 5\\ 1\\ 1\\ 1\\ 1\\ 2\\ 2\\ 1\\ 5\\ 1\\ 1\\ 1\\ 1\\ 2\\ 2\\ 1\\ 5\\ 1\\ 1\\ 1\\ 1\\ 2\\ 2\\ 1\\ 5\\ 1\\ 1\\ 1\\ 1\\ 2\\ 2\\ 1\\ 5\\ 1\\ 1\\ 1\\ 1\\ 1\\ 2\\ 2\\ 1\\ 5\\ 1\\ 1\\ 1\\ 1\\ 1\\ 2\\ 2\\ 1\\ 5\\ 1\\ 1\\ 1\\ 1\\ 2\\ 2\\ 1\\ 5\\ 1\\ 1\\ 1\\ 1\\ 2\\ 2\\ 1\\ 5\\ 1\\ 1\\ 1\\ 1\\ 2\\ 2\\ 1\\ 5\\ 1\\ 1\\ 1\\ 1\\ 1\\ 2\\ 2\\ 1\\ 5\\ 1\\ 1\\ 1\\ 1\\ 1\\ 2\\ 2\\ 1\\ 5\\ 1\\ 1\\ 1\\ 1\\ 1\\ 2\\ 2\\ 1\\ 5\\ 1\\ 1\\ 1\\ 1\\ 2\\ 2\\ 1\\ 5\\ 1\\ 1\\ 1\\ 1\\ 1\\ 2\\ 2\\ 1\\ 1\\ 1\\ 1\\ 1\\ 2\\ 2\\ 1\\ 1\\ 1\\ 1\\ 1\\ 1\\ 1\\ 1\\ 1\\ 1\\ 1\\ 1\\ 1\\$	1 221111111122213111112215111	1221 111111221311112215111		$\begin{array}{c} 1136-2184-01\\ 1136-2185-01\\ 9699-0024-02\\ 9747-0531-02\\ 1136-2064-01\\ 1136-2031-01\\ 1136-2031-01\\ 1136-2172-01\\ 1136-2172-01\\ 1136-0056-01\\ 1136-0049-01\\ 1136-0028-01\\ 1136-0028-01\\ 1136-0215-01\\ 1136-0215-01\\ 1136-0064-01\\ 9979-0616-16\\ 9739-0631-22\\ 9794-5131-02\\ 1136-0073-01\\ 1136-0073-01\\ 1136-0073-01\\ 1136-0073-01\\ 1136-0075$	Brytare Kabel • Lamphållare	Bulb Nut Cable holder Cable holder Protection		15 A 10 A 25 A Inkl. pos 12 Inkl. pos 13 - 14

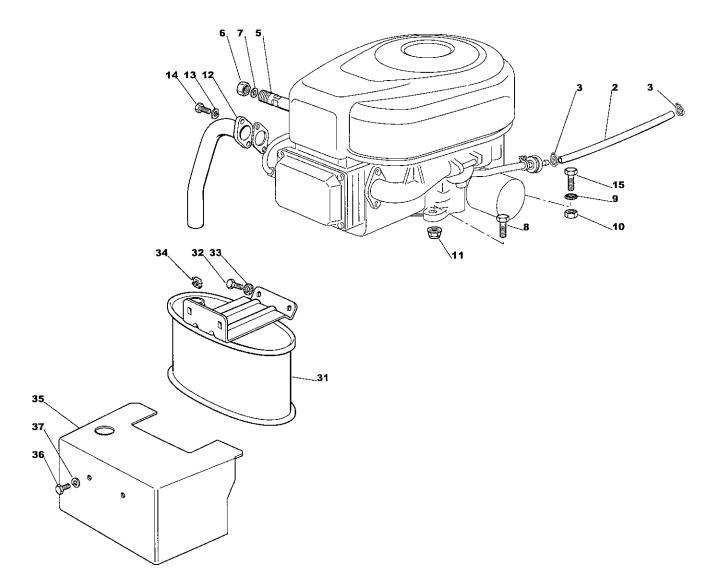




Iskatalog	
alogue	



Parts Catalo		ESTATE PRO			RIDE	RS/TRACTOR
Utgåva Issue 2006- 13	Bildnr Picture No 2083	ESTATE PRO ELUTRUSTNI (Kohler 20- 22		ESTATE PRO EL. EQUIPMENT (Kohler 20- 22)		Sida Page 146
Fig.	al/Quantity	Art nr Part No	Benämning	Description	Sats Kit	Anmärkning Notes
$ \begin{array}{c ccccccccccccccccccccccccccccccccccc$	1 2 2 1 1 1 1 1 1 1 1 1 1 1 1 1 1 1 1 1	$\begin{array}{c} 1136-2184-01\\ 9699-0024-02\\ 9747-0531-02\\ 1136-2064-01\\ 1136-2031-01\\ 1136-2031-01\\ 1136-2161-01\\ 1136-2161-01\\ 1136-0056-01\\ 1136-0056-01\\ 1136-0049-01\\ 1134-4097-01\\ 1136-0028-01\\ 1136-0073-01\\ 1136-0073-01\\ 1136-0072-01\\ 1136-0075-01\\ 1136-0075-01\\ 1136-0075-01\\ 1136-0055-01\\ 1136-0058-01\\ 1136-0058-01\\ 9795-3531-02\\ 1136-0427-01\\ 1136-0426-01\\ \end{array}$	Kort + skydd (B) Kort + skydd (D) Planbricka Mutter Deflektor Säkring Säkring Säkring Säkring Säkring Säkring Säkring Säkring Säkring Tändningslås • Tärckkåpa Tändningsnyckel Batteri Fjäder Mikrobrytare Mikrobrytare Mikrobrytare Brytare Srytare Srytare Stylare Kabel Lamphållare Glödlampa Mutter Kabelhållare Polskydd	Cards + guard (D) Flat washer Nut Deflector Fuse Fuse Cable harness Ignition switch • Ignition key Battery Spring Micro switch Micro switch Switch Switch Switch Switch Switch Switch Switch Switch Switch Switch Switch Switch Cable • Lamp holder Bulb Nut Cable holder Cable holder		15 A 10 A 25 A Inkl. pos 12 Inkl. pos 13 - 14 Inkl. pos 42

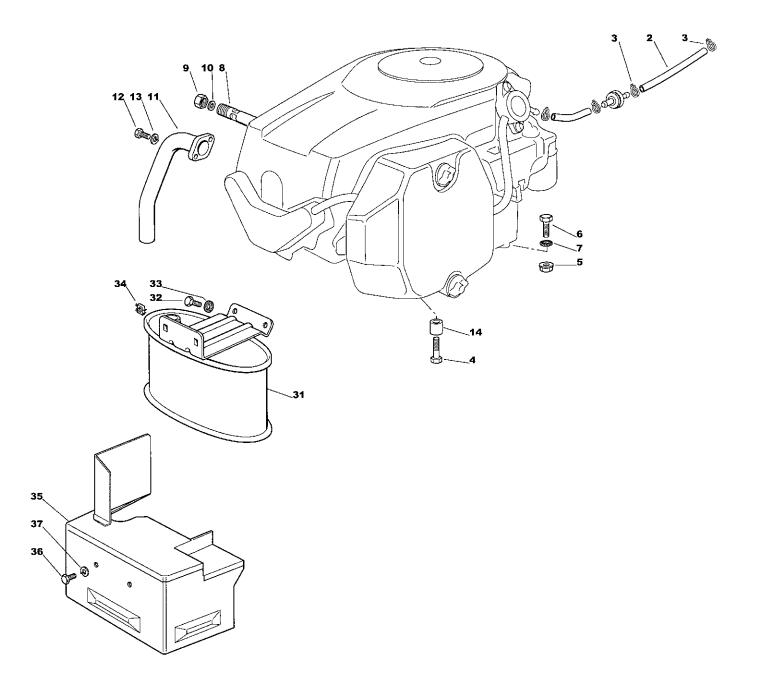






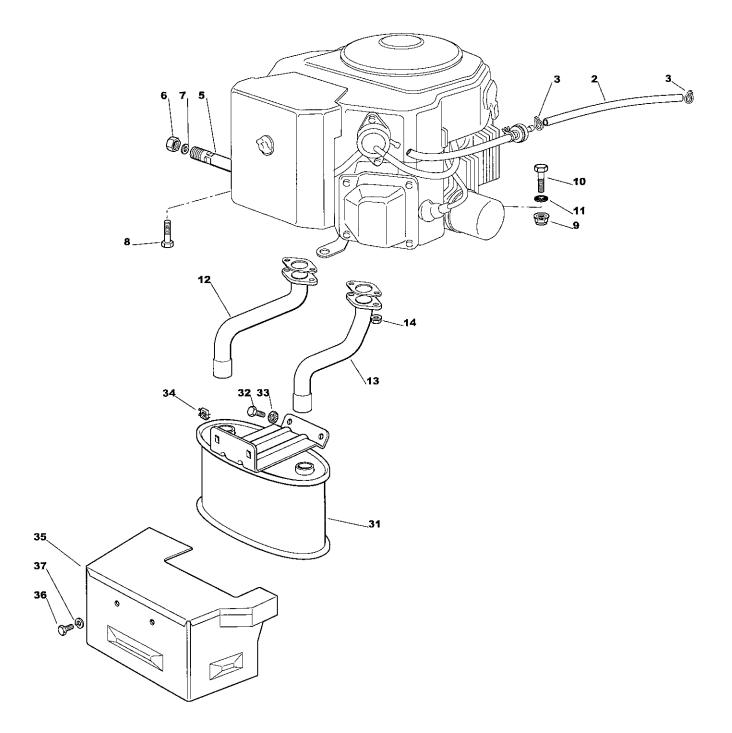


Utgåva Bildnr Issue Picture No 2006-13 1560B		ESTATE ROYA MOTOR (B&S 31G777		ESTATE ROYAL ENGINE (B&S 31G777)	ENGINE		
Pos. An Fig. 2558	tal/Quantity	Art nr Part No	Benämning	Description	Sats Kit	Anmärkning Notes	
2 1 3 2 5 1 6 1 7 1 8 3 9 1 10 1 11 3 12 1 13 2 14 2 15 1 31 2 33 2 34 2 35 1 36 2 37 2		$\begin{array}{c} 1136-0045-01\\ 1136-0273-01\\ 1136-0066-01\\ 1136-0054-01\\ 9997-0835-12\\ 9677-0009-02\\ 9739-0831-22\\ 9739-0831-22\\ 1136-0067-01\\ 9683-0030-02\\ 9988-3619-16\\ 9997-0840-16\\ 1136-1054-01\\ 9997-0820-16\\ 9677-0009-02\\ 1136-0004-01\\ 1136-1048-01\\ 9997-0816-16\\ \end{array}$	Bränsleslang Slangklämma Oljeavtappningsrör Oljeavtappningsplugg Tätningsring Skruv Låsbricka Mutter Mutter Avgasrör Låsbricka Skruv Ljuddämpare Skruv Låsbricka Skruv Låsbricka Skydd Skruv Låsbricka	Hose clamp Oil drain tube Oil drain plug Oil seal Screw Lock washer Nut Exhaust tube Lock washer Screw Screw Lock washer Screw Lock washer Screw Lock washer Screw Screw Muffler Screw Lock washer Square nut Guard Screw		L = 35 mm L = 40 mm	





Utgåva Bildnr Issue Picture No 2006-13 1863A		ESTATE ROYA MOTOR (Kohler 18)	۶L	ESTATE ROYAL ENGINE (Kohler 18)		Sida Page 150
Fig. 2559 - 11	tal/Quantity	_ Art nr Part No	Benämning	Description	Sats Kit	Anmärkning Notes
$ \begin{array}{c ccccccccccccccccccccccccccccccccccc$		$\begin{array}{c} 1136-0045-01\\ 1136-2051-01\\ 9739-0831-22\\ 9997-0840-16\\ 9677-0009-02\\ 1136-0413-01\\ 1136-0066-01\\ 1136-0054-01\\ 1136-1780-01\\ 9988-3619-16\\ 9683-0030-02\\ 1136-2097-01\\ 1136-1054-01\\ 9997-0820-16\\ 9677-0009-02\\ 1136-0004-01\\ 1136-1812-01\\ 9997-0816-16\\ \end{array}$	Bränsleslang Slangklämma Skruv Mutter Skruv Låsbricka Oljeavtappningsplugg Tätningsring Avgasrör Skruv Låsbricka Fyrkantmutter Skydd Skydd Skydd Skydd Skydd Skydd	Hose clamp Screw Nut Screw Lock washer Oil drain pipe Oil drain plug Oil seal Exhaust tube Screw Lock washer Spacer. Muffler Screw Lock washer Square nut Guard Screw		

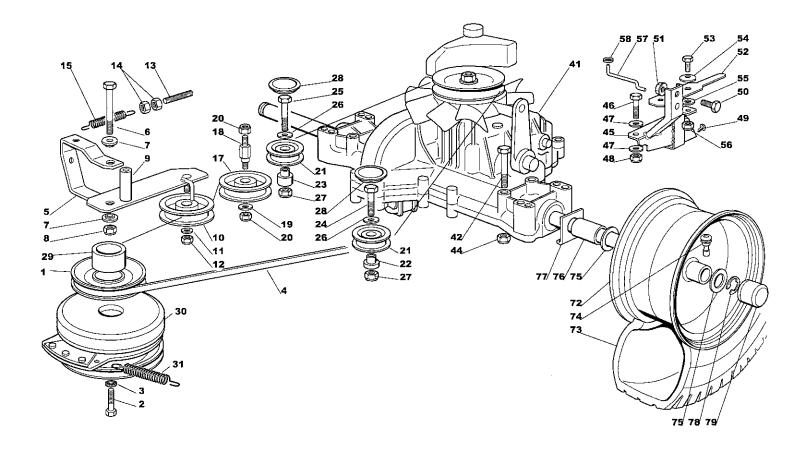




FIGF	0

Х

lssu	Utgåva Bildnr Issue Picture No 2006-13 1866A		ESTATE PRO MOTOR (Kohler 20- 22					
Pos. Fig.	An 2561 -11 2562 -11	ital/Qua	antity	Art nr Part No	Benämning	Description	Sats Kit	Anmärkning Notes
2 3 5 6 7 8 9 10 11 12 13 14 31 32 33 34 35 36 37	1 2 1 1 3 1 1 1 1 1 1 1 1 1 1 1 2 2 2 1 2 2			$\left(\begin{array}{c} 1136-0045-01\\ 1136-0273-01\\ 1136-0054-01\\ 1136-0054-01\\ 1136-1774-01\\ 9739-0831-22\\ 9997-0840-16\\ 9677-0009-02\\ 1136-1776-01\\ 1136-1777-01\\ 9739-0831-22\\ 1136-1053-01\\ 9997-0820-16\\ 9677-0009-02\\ 1136-0004-01\\ 1136-2179-01\\ 9997-0816-16\end{array}\right)$	Bränsleslang Slangklämma Oljeavtappningsrör Oljeavtappningsplugg Tätningsring Skruv Mutter Avgasrör - hö Avgasrör - vä Mutter Ljuddämpare Skruv Låsbricka Skydd Skydd Skruv Låsbricka	Hose clamp Oil drain tube Oil drain plug Oil seal Screw Lock washer Exhaust tube- RH Exhaust tube- LH Nut Muffler Screw Lock washer Square nut Guard Screw		



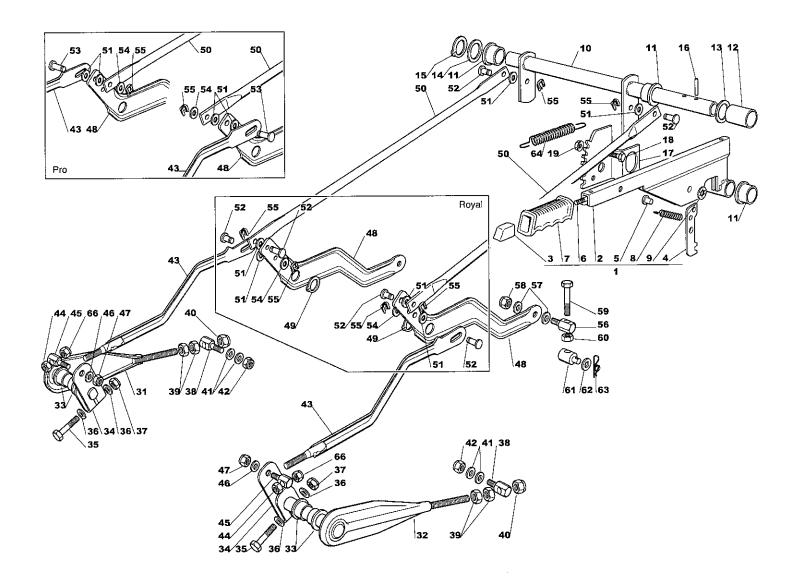




Х



Paris Cala	Jue				RIDERS/TRACTOR			
Utgåva Issue 2006- 13	Bildnr Picture No 1242B	estate royal estate pro transmission		ESTATE ROYAL ESTATE PRO TRANSMISSION		Sida Page 154		
Pos. Fig. 2558 2559 2561 2562	ntal/Quantity	Art nr Part No	Benämning	Description	Sats Kit	Anmärkning Notes		
$\begin{array}{cccccccccccccccccccccccccccccccccccc$		$\begin{array}{c} 9987-5376-12\\ 9683-0045-02\\ 1136-0434-01\\ 1136-0499-01\\ 9997-0875-12\\ 1136-0123-01\\ 9747-0831-02\\ 1136-0289-01\\ 9699-0056-02\\ 9747-0831-02\\ 1136-0351-01\\ 9799-0831-02\\ 1136-0290-01\\ 1136-0234-01\\ 9699-0056-02\\ 9747-0831-02\\ 1136-0234-01\\ 9699-0056-02\\ 9747-0831-02\\ 1136-0174-01\\ 1136-0174-01\\ 1136-0174-01\\ 1136-0174-01\\ 1136-0174-01\\ 1136-0174-01\\ 1136-0168-01\\ 1136-0868-01\\ 1136-0868-01\\ 1136-0868-01\\ 1136-0868-01\\ 1136-0048-01\\ 1136-0048-01\\ 1136-0168-01\\ 1136-0168-01\\ 1136-0168-01\\ 1136-0168-01\\ 1136-0168-01\\ 1136-0168-01\\ 1136-0868-01\\ 0006-01\\ 1136-0868-01\\ $	Motorremskiva	Screw		Kanzaki K46F		

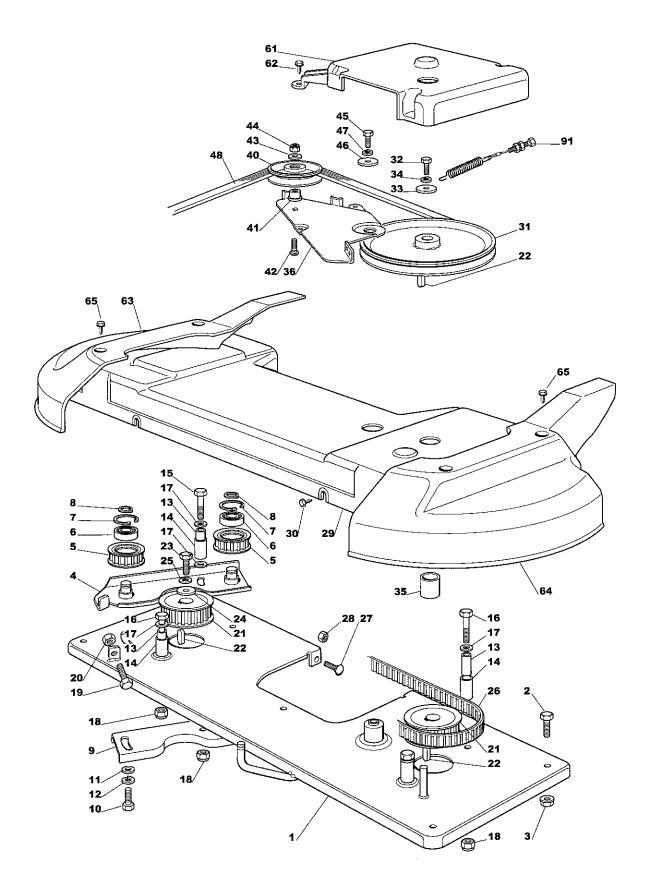








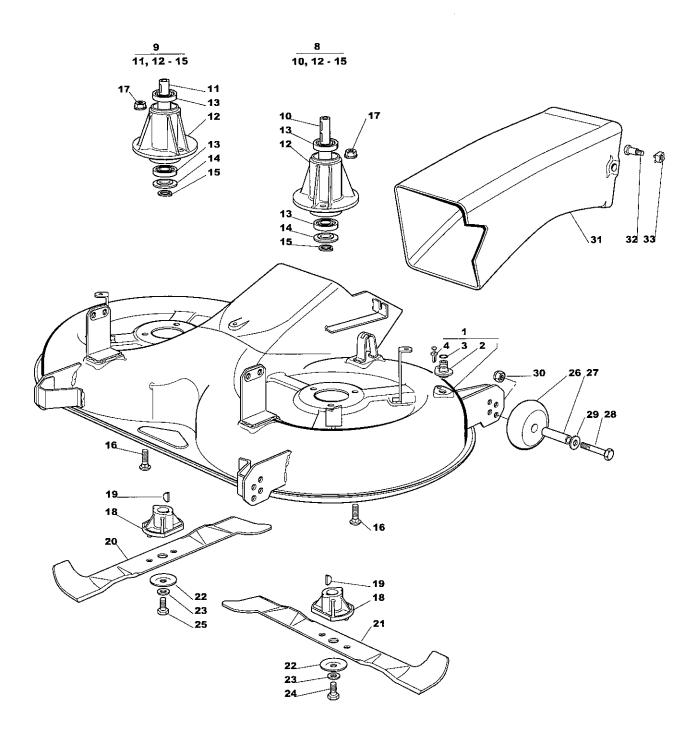
Paris	Galar	oyue								RS/TRACTURS
Utga Issu 200		Pi	ildnr icture 243B	No	ESTATE ROYA ESTATE PRO AGGREGATSL		EST/	ATE ROYAL ATE PRO VER DECK LIFT		Sida Page 156
Pos. Fig.	Ar 2558 2559 2562		uantit	y	Art nr Part No	Benämning		Description	Sats Kit	Anmärkning Notes
$\begin{array}{c} 1 \\ 2 \\ 3 \\ 4 \\ 5 \\ 6 \\ 7 \\ 8 \\ 9 \\ 10 \\ 11 \\ 12 \\ 13 \\ 14 \\ 15 \\ 16 \\ 17 \\ 18 \\ 9 \\ 11 \\ 12 \\ 13 \\ 12 \\ 23 \\ 33 \\ 4 \\ 35 \\ 6 \\ 37 \\ 8 \\ 9 \\ 0 \\ 14 \\ 23 \\ 34 \\ 44 \\ 44 \\ 44 \\ 45 \\ 51 \\ 52 \\ 55 \\ 56 \\ 78 \\ 9 \\ 0 \\ 11 \\ 12 \\ 13 \\ 12 \\ 23 \\ 33 \\ 34 \\ 5 \\ 5 \\ 5 \\ 5 \\ 5 \\ 5 \\ 5 \\ 5 \\ 5 \\ $	111111111131111121221 1 4224224242422222222266 262422222212	1111111111311112122 1 14224224242422222226222424242222212			$\begin{array}{c} 1136-0493-01\\ 1136-0298-01\\ 1136-0222-01\\ 1136-0227-01\\ 1136-0105-01\\ 1136-0193-01\\ 1136-0193-01\\ 1136-0193-01\\ 9675-0012-02\\ 1136-0450-01\\ 1136-0078-01\\ 1136-0171-01\\ 1136-0171-01\\ 1136-0171-01\\ 1136-0319-01\\ 9997-0816-16\\ 9739-0831-22\\ 1136-0497-01\\ 1136-0497-01\\ 1136-0498-01\\ 1136-0498-01\\ 1136-0498-01\\ 1136-0498-01\\ 1136-0498-01\\ 1136-0498-01\\ 1136-0498-01\\ 1136-0127-01\\ 1136-0498-01\\ 1136-0127-01\\ 1136-0127-01\\ 1136-0127-01\\ 1136-0127-01\\ 1136-0127-01\\ 1136-0127-01\\ 1136-0127-01\\ 1136-0127-01\\ 1136-0127-01\\ 1136-0127-01\\ 1136-0127-01\\ 1136-0127-01\\ 1136-0127-01\\ 1136-0127-01\\ 1136-0127-01\\ 1136-0127-01\\ 1136-0127-01\\ 1136-0243-01\\ 9747-0831-02\\ 1136-0243-01\\ 9747-1031-02\\ 1136-0243-01\\ 9747-0831-02\\ 1136-0242-01\\ 9699-0090-02\\ 9747-0831-02\\ 1136-0242-01\\ 9699-0090-02\\ 9747-0831-02\\ 1136-0240-01\\ 1136-0240-01\\ 1136-0308-01\\ 9650-0019-04\\ 1136-0308-01\\ 9650-0019-04\\ 1136-0308-01\\ 9650-0019-04\\ 1136-0308-01\\ 9650-0019-04\\ 1136-0308-01\\ 9650-0019-02\\ 1136-0308-01\\ 9650-002-02\\ 1136-0207-01\\ 1136-0207-01\\ 1136-0207-01\\ 1136-0207-01\\ 1136-0207-01\\ 1136-0207-01\\ 1136-0207-01\\ 1136-0207-01\\ 1136-0207-01\\ 1136-0207-01\\ 1136-0207-01\\ 1136-0207-01\\ 1136-0207-01\\ 1136-0207-01\\ 1136-0207-01\\ 1136-0207-01\\ 1136-0207-01\\ 1136-0207-01\\ 1136-0207-$	Lyftspak kpl • Lyftspak • Tryckknapp • Spärrhake • Sprint. • Tryckstång • Handtag • Fjäder • Starlock Lyftaxel Bussning Distans Bricka Bricka Spårring Spännstift Höjdinställn.segment Skruv. Mutter Lyftarm fram- hö Lyftarm fram- vä Lyftarm fram- vä Lyftarm fram- vä Lyftarm fram- vä Bussning Lyftarm fram- vä Bussning Lyftarm fram- vä Lyftarm fram- vä Bussning Lyftarm fram- vä Bussning Lyftarm fram- vä Bussning Lyftarm fram- vä Bussning Lyftarm fram- vä Bussning Lyftarm fram- bö Lyftarm fram- vä Bussning Lyftarm fram- vä Bussning Lyftarm fram- bö Lyftarm fram- bö Lyftarm fram- bö Lyftarm fram- bö Skruv. Planbricka Låsmutter Förbindningsstång- fr. Mutter Ledbult Planbricka Låsring Förbindningsstång- båk Bricka Låsplatta Ledbult Bricka Låsmutter Skruv. Mutter. Ledbult Bricka Låsnål Fjäder Mutter.		Pin Push rod Handle Spring Locking washer Lift axle Bushing Spacer Washer Washer Circlip Locating pin Height adjust sector Screw Nut Lift lever front- RH Lift lever front- RH Lift lever front- LH Lift lever front- LH Lift arm Screw Flat washer Lock nut Pivot bolt		Inkl. pos 2 - 9







Utgåva Issue 2006- 13		Bildnr Picture No 1244B		ESTATE ROYA ESTATE PRO AGGREGATSI	EST	ATE ROYAL ATE PRO VER DECK ENGAGEMENT	Sida Page 158
Pos. Fig.	An	ital/Qi	uantity	Art nr Part No	Benämning	Description Sats Kit	Anmärkning Notes
r ig.	2558 2559 2562	2561					THORES
1	1			1136-0513-01	Remtransm.platta	Belt transm. plate	
1		1		1136-1043-01	Remtransm.platta	Belt transm. plate	
2	4 4	4		9997-0816-16	Skruv	Screw	
3	4	4		9/39-0831-22	Mutter Fäste	Nut Support	
5	2				Remrulle	Belt roller	
5	-	2			Remrulle	Belt roller	
6	2	2 2		1136-0070-01	Kullager	Ball bearing	
7	2 2	2		9651-0035-04	Låsring	Lock ring	
8	2	2		9650-0015-04	Låsring	Lock ring	
9 10	1	1		1136-0299-01	Förstärkning	Reinforcement	
11	2 2	2 2			Skruv Planbricka	Screw Flat washer	
12	2	2		9683-0030-02	Låsbricka	Lock washer	
13	4	4		1136-0159-01	Distans	Spacer	
14	4	4		1136-0122-01	Bussning	Bushing	
15	1	1		9997-0890-12	Skruv	Screw	
16	3	3			Skruv	Screw	
17	5	5			Planbricka	Flat washer	
18 19	4 1	4		9747-0831-02	Mutter Skruv	Lock nut	
20	1	1			Mutter	Nut	
21	2	,			Kuggremskiva	Toothed belt pulley	
21	_	2		1136-0914-01	Kuggremskiva	Toothed belt pulley	
22	3	3			Kil	Key	
23	1	1			Skruv	Screw	
24 25	1	1			Bricka Låsbricka	Washer Lock washer	
26	1	1		1136-0436-01	Kuggrem	Toothed belt	
26	1	1		1136-1024-01	Kuggrem	Toothed beit	
27	3	3		9898-0616-16	Skruv		
28	3	3		9739-0631-22	Mutter	Nut	
29	1				Remhus	Belt housing	
29		1		1136-0863-01	Remhus	Belt housing	
30 31	6 1	6	Ì		Skruv Remskiva	Screw	
31	1	1			Remskiva	Belt pulley	
32	1	1			Skruv	Screw	
33	1	1			Bricka	Washer	
34	1	1		9683-0030-02	Låsbricka	Lock washer	
35	1	1		1136-0158-01	Distans	Spacer	
36	1	4		1136-0185-01	Bromsarm	Brake lever	
36 40	1	1		1136-0884-01	Bromsarm Remrulle	Brake lever Belt roller	
40	1	1			Distans	Spacer	
42	1	i			Skruv	Screw	
43	1	1			Planbricka	Flat washer	
44	1	1		9747-0831-02	Mutter	Lock nut	
45	1	<u>1</u>			Skruv	Screw.	
46 47	1	1			Bricka Låsbricka	Washer Lock washer	
47	1	'			Kilrem	V- belt	
48	'	1		1136-1023-01	Kilrem	V- belt	
61	1	•		1136-0284-01	Remskydd	Belt guard	
61		1		1136-0908-01	Remskydd	Belt guard	
62	3	3		1136-0816-01	Skruv	Screw	
63	1	1			Skydd	Guard	
64 65	1 4	1			Skydd Skruv	Guard	
65 91	4	4			Wire	Screw	
91	'	1			Wire	Wire	
		· · ·		1			

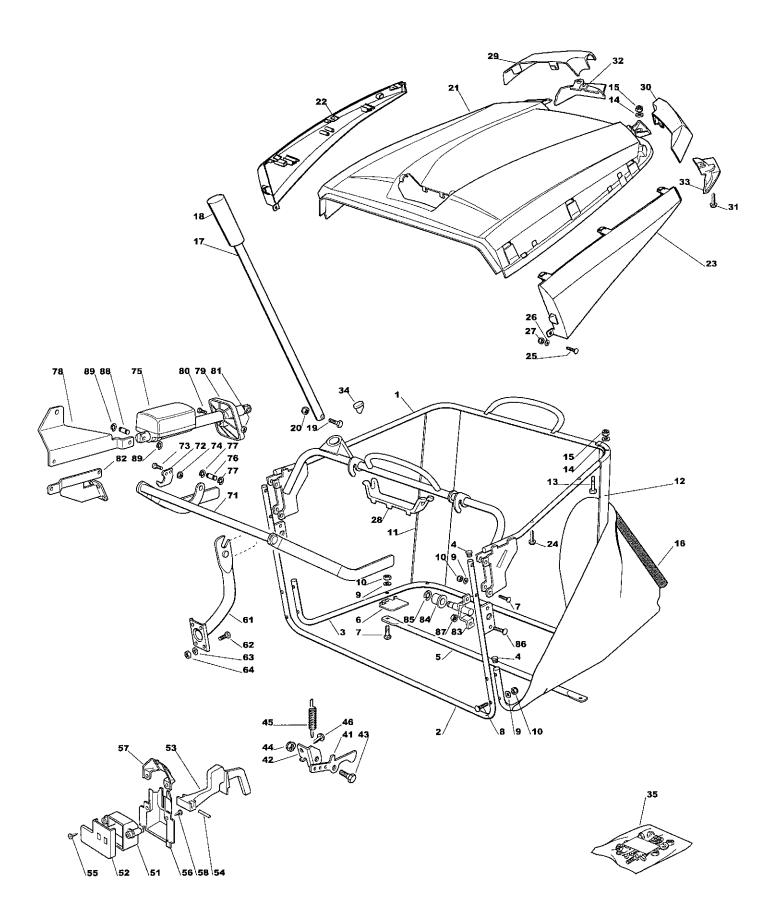




Reservdelskatalog	
Parts Catalogue	

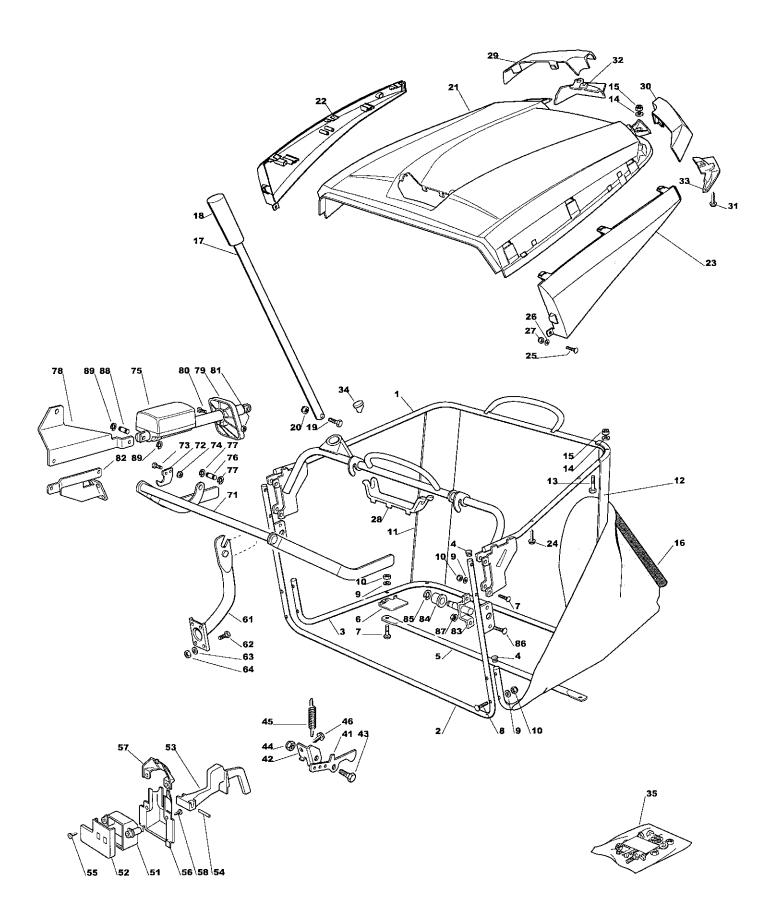


		ogue						RIDERS/TRACTORS			
Utgå Issue 2006	e	Pi	ldnr cture 245B	No	ESTATE ROYA ESTATE PRO KLIPPAGGRE		EST/	ate Royal Ate Pro Ver Deck		Sida Page 160	
Pos. Fig.	Ar 2558 2559 2562		uantit	y	Art nr Part No	Benämning		Description	Sats Kit	Anmärkning Notes	
1 1 2 3 4 8 9 10 11 13 14 15 16 17 18 19 20 20 21 21 22 23 24 25 26 27 28 29 30 31 32 33	1 2221111 142266221 1 221144444122	122211114226622 1 1221144444122			$\begin{array}{c} 1136-1046-01\\ 1136-0120-01\\ 1136-0068-01\\ 1136-0012-01\\ 1136-0479-01\\ 1136-0480-01\\ 1136-0097-01\\ 1136-0098-01\\ 1136-0098-01\\ 1136-007-01\\ 1136-007-01\\ 9650-0020-04\\ 9898-0825-16\\ 9739-0831-22\\ 1136-0221-01\\ 9600-0014-00\\ 1136-1032-01\\ 1136-1032-01\\ 1136-1032-01\\ 1136-0018-01\\ 1136-0018-01\\ 1136-0018-01\\ 1136-0018-01\\ 1136-0018-01\\ 1136-0018-01\\ 1136-0090-01\\ 9997-0880-16\\ 9699-0056-02\\ 9739-0831-22\\ 1136-0140-01\\ 1136-0238-01\\ \end{array}$	Klippaggregatskåpa Klippaggregatskåpa Vattenslangnippel O-ring Nit Lagerbox kpl Lagerbox kpl Lagerbox kpl Knivaxel Kullager Spårring. Skruv Mutter Knivfäste Kil Kniv- hö Kniv- vä Kniv- vä Kniv- vä Kniv- vä Knivbult (vä- gängad) . Stödhjul Distans Skruv Planbricka Mutter Utkaströr Bult Fyrkantmutter		Mower deck casing Mower deck casing • Water hose connection • O-ring • Rivet Bearing box assy Bade shaft • Blade shaft • Blade shaft • Blade shaft • Dust cover • Circlip Screw Nut Blade hub Key Blade hub Key Blade AH Blade - LH Blade - LH Blade bolt Blade bolt (L thread) Anti scalp wheel Spacer Screw Flat washer Nut Discharge chute Pin bolt Square nut		Inki. pos 2 - 4 Inki. pos 10, 12 - 15 Inki. pos 11, 12 - 15	





Utgåva Bildnr Issue Picture No 2006-13 2084		ure No	ESTATE ROYA ESTATE PRO UPPSAMLAR	E	STATE PRO RASS CATCHER				
os.	An	tal/Qua	antity	Art nr	Benämning	Description	Sa	ts	Anmärkning
ig.	- 41	2559 - 11 2561		Part No			Kit	- 1	Notes
1	1	1			Ram- övre			_	
2	1	1	1		Ram- främre	Frame- front			
3	1	1	ļ		Ram- undre			_ ا	
4	4	4			Plugg Förstärkning- undre			٥	
6					Platta			s	
7	6	6	l		Skruv			š	
8	4	4			Skruv	Screw		šl	
9	10	10			Planbricka	Flat washer		š	
10	10	10		9747-0631-02	Låsmutter	Lock nut		ŝ	
11	1	1			Vinkelstöd- hö	Angle support- RH			
12	1	1		1136-2066-01	Vinkelstöd- vä	Angle support-LH			
13	4	4		9997-0640-12	Skruv	Screw		S	
14	8	8			Planbricka			s	
15 16	8 1	8			Låsmutter			5	
16 17		+ +			Uppsamlingssäck Spak				
18		1			Handtag				
19	1				Skruv			s	
20	1	1	l		Låsmutter			ś	
21	i	1		1136-2092-01	Lock	Grass catcher cover		Ĩ	
22	1	1		1136-2077-01	Kåpa- hö	Cover- RH			
23	1	1	1	1136-2078-01	Kåpa- vä	Cover- LH			
24	4	4			Skruv	Screw		S	
25	2	2			Skruv			S	
26	2	2			Planbricka			S I S	
27 28	2 1	2			Låsmutter	Lock nut Handle cover		ວ	
29	i	i		1136-2098-01	Kåpa- hö	Cover- RH			
30	i	i			Kåpa- vä				
31	4	4		1136-0816-01	Skruv	Screw		s	
32	1	1			Vinkelfäste- hö				
33	1	1		1136-2108-01	Vinkelfäste- vä	Angle- LH			
34		1			Propp			Τ	
35	1				Skruvsats				Innehåller S
35		11		1136-2175-01	Skruvsats	Screw set			Innehåller S + T
41 42	1				Fäste Fäste				
42 43	1	1			Faste Sprint				
43	1	1			Mutter	Piii Nut			
45	1	1			Fjäder			ĺ	
46	1	1			Skruv			ļ	
51	1	1			Brytarskydd				
52	1	1		1136-0281-01	Skyddslock	Protection cover			
53	1	1		1136-0186-01	Brytararm	Switch lever			
54	1	1			Axel	Pin			
55	1	1			Skruv				
56	1	1 7			Brytarskydd				
57 58	1 2	2			Skyddslock Skruv				
56 61	2	۷			Fäste				
61	4	2			Fäste	Support			
62	6	6	1		Skruv			s	
63	6	ő			Planbricka			š	
64	6	6		9739-0831-22	Mutter	Nut		ŝ	
71		1		1136-2164-01	Axel	Axle			
72		2		1136-2143-01	Platta	Plate		т	
73	f	4		9898-0620-16	Skruv	Screw		Τļ	
74		4		9747-0631-02	Låsmutter	Lock nut		T	
		1 !		1136-2059-01	Ställdon	Actuator			
75		: 1	1		- · ·			- '	
75 76 77		1		1136-2128-01	Sprint Låsring	Pin		Ţ	





Utgåva Bildnr Issue Picture No 2006- 13 2084		ESTATE ROYA ESTATE PRO UPPSAMLAR		ESTATE ROYAL ESTATE PRO GRASS CATCHER		Sida Page 164	
Fig. 2558 2559 - 41	2559	_ Art nr Part No	Benämning	Description	Sats Kit	Anmärkning Notes	
- 41 2562 79 80 81 82 83 84 85 86 87 88 89	- 11 2561 1 1 1 2 2 2 4 4 4 1 2	1136-2050-01 9747-0531-02 1136-2181-01 1136-2187-01 1136-2139-01 1136-2046-01 1136-0825-01 9739-0831-22 1136-2128-01	Skydd Skruv Förstärkning Fäste Hylsa Låsring Skruv Mutter Sprint Låsring	Screw Nut Reinforcement Support Roll Lock ring Screw Nut Pin			